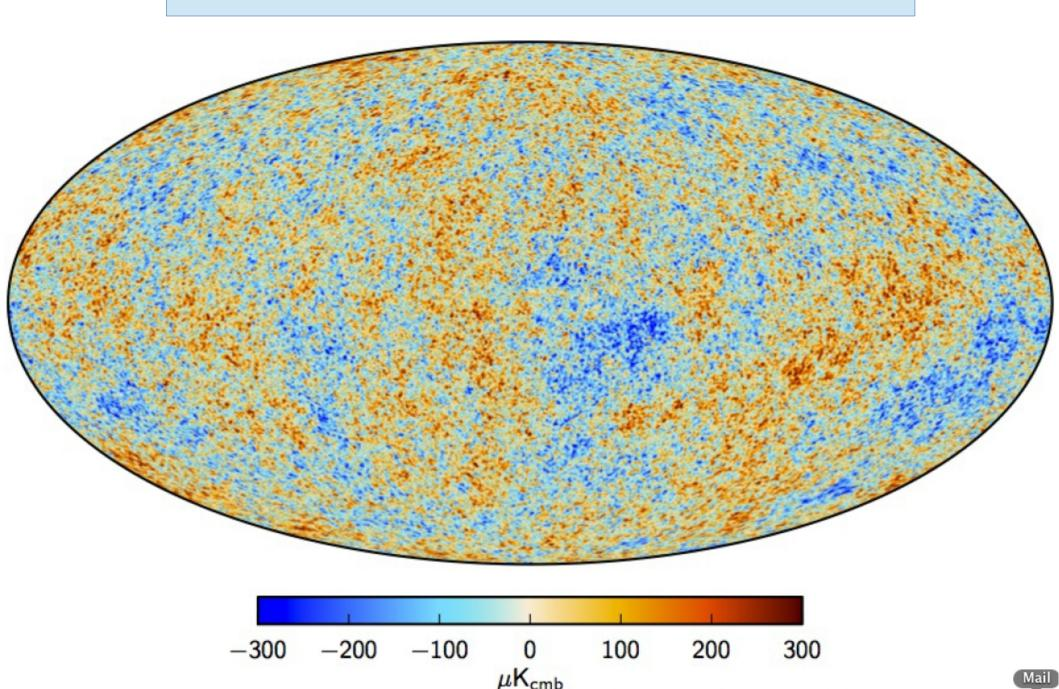
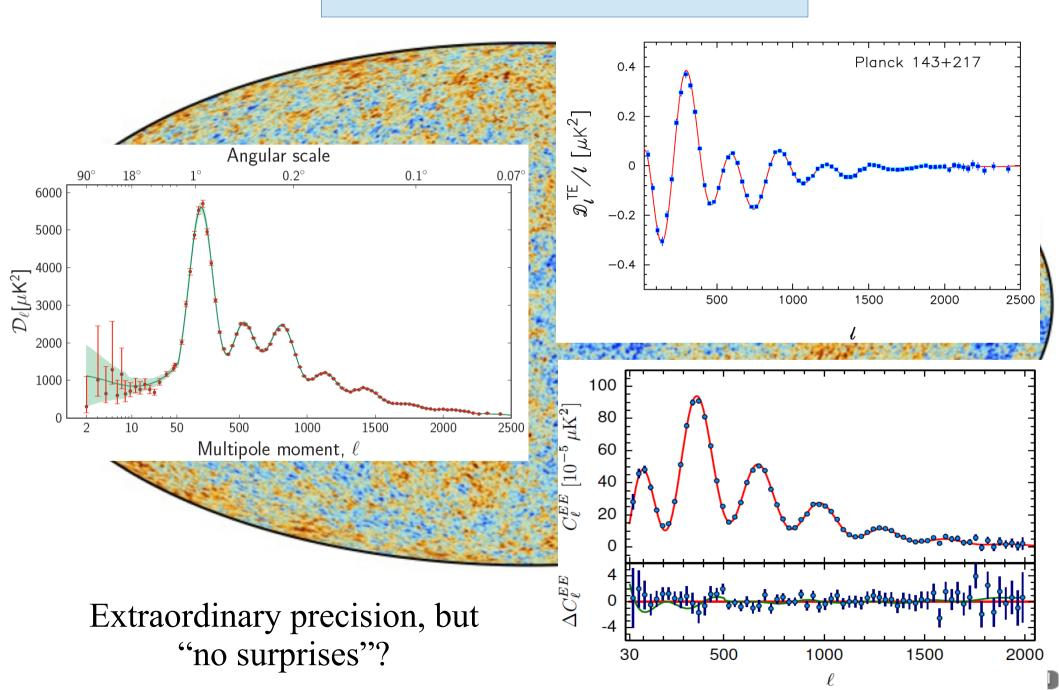
Theoretical and observational progress on large-scale structure of the Universe



CMB map after the full Planck mission



"Precision" cosmology



Neutrino Rest Mass from Cosmology

A. S. Szalay and G. Marx Department of Atomic Physics, Roland Eötvös University, Budapest

Received January 27, 1975

Summary. In standard cosmological models, the overall mass density of the Universe can be calculated from the observed value of the Hubble constant H_0 and the deceleration parameter q_0 . Their most recent values

The upper limit on the neutrino and neutretto rest mass obtained in this way is m=13.5 eV. Density fluctuations in the primordial neutrino gas at the temperature $kT=mc^2$ may initiate the formation of clusters

THE COLLISIONLESS DAMPING OF DENSITY FLUCTUATIONS IN AN EXPANDING UNIVERSE

J. R. Bond

Institute of Theoretical Physics, Department of Physics, Stanford University

AND

A. S. SZALAY

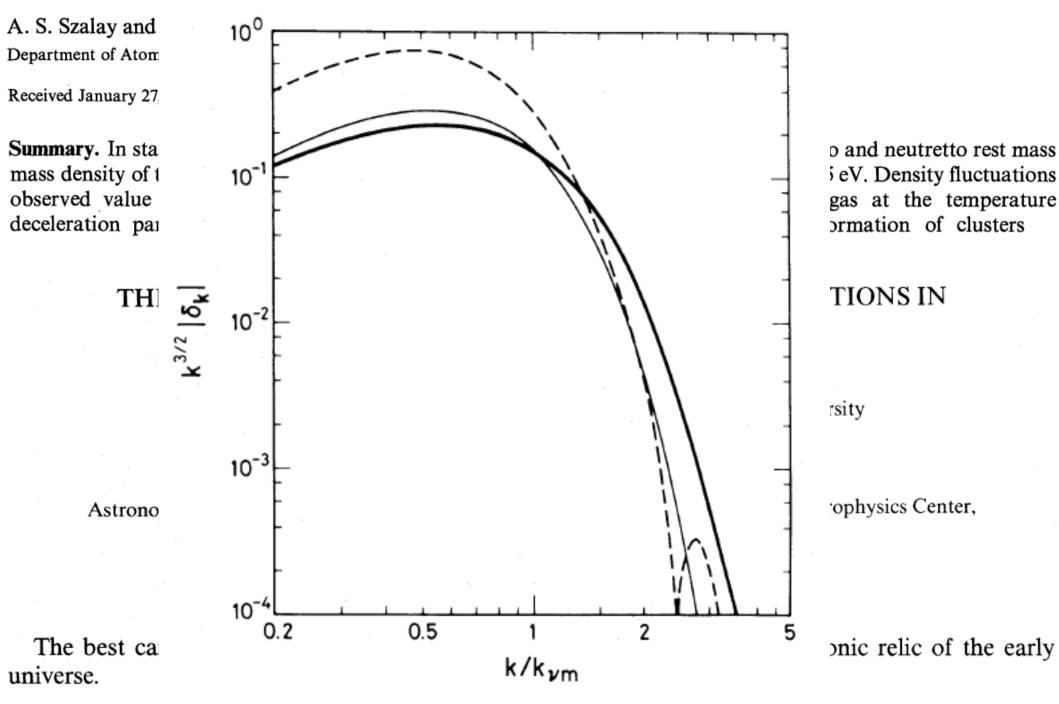
Astronomy Department, University of California, Berkeley; and Astronomy and Astrophysics Center, The University of Chicago

Received 1982 July 26; accepted 1983 February 10

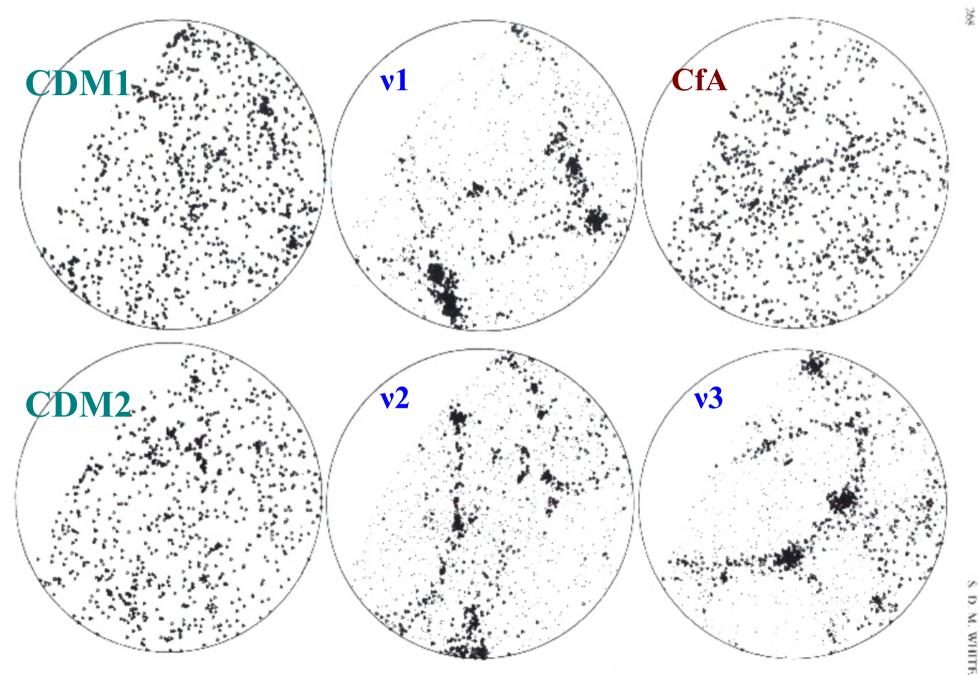
ABSTRACT

The best candidate for the dark matter is a massive collisionless non-baryonic relic of the early universe.

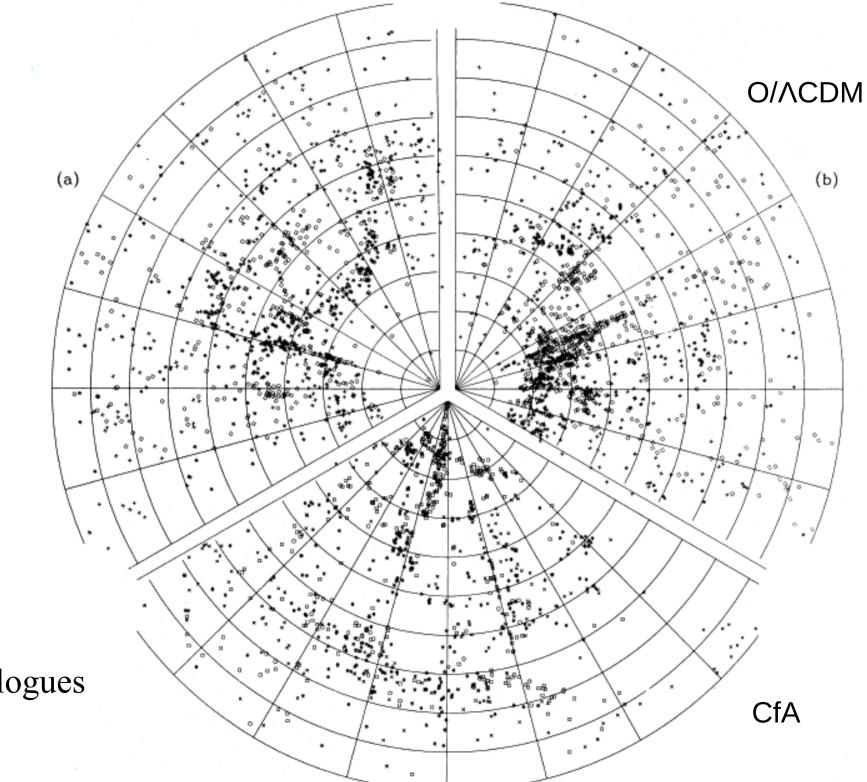
Neutrino Rest Mass from Cosmology



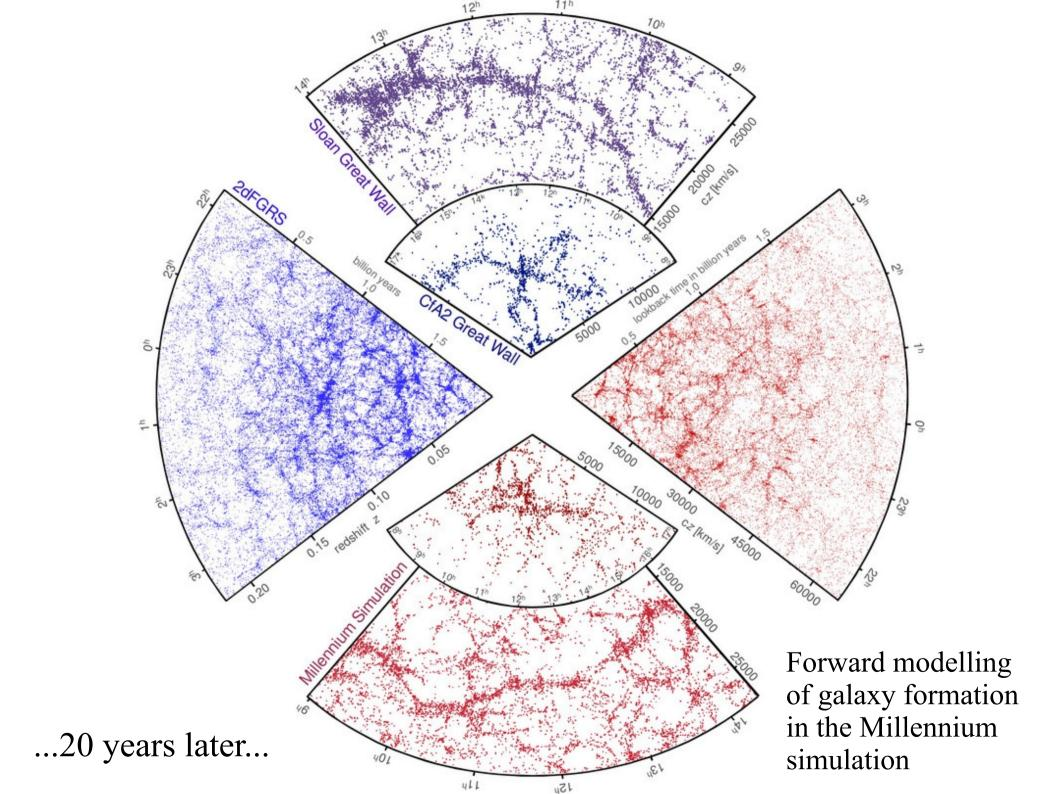
Excluding massive neutrinos as the Dark Matter



Z WHITE



mock catalogues in 1985

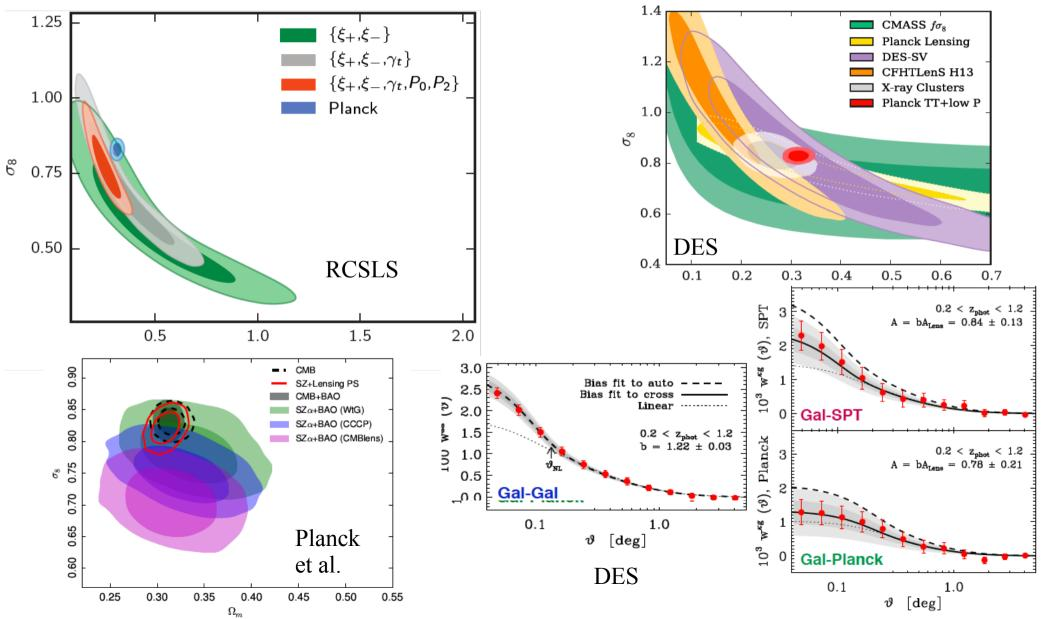


<u>Whither LSS in the precision era?</u> (or how to beat the CMB and defeat the 6/7/8-parameter tyranny?)

- Concentrate on late-time effects (e.g. dark energy, modified gravity, neutrino modulation of growth)
- Identify intrinsically nonlinear effects (interacting DM)
- Find new tracers (lensing, Ly-alpha forest, 21cm at high z) and new ways to analyse well studied tracers (peaks/troughs; clusters, filaments and voids)
- Move away from fundamentalist problems (back towards astrophysics of galaxies/clusters/IGM...)
- Concentrate on things that seem NOT to work

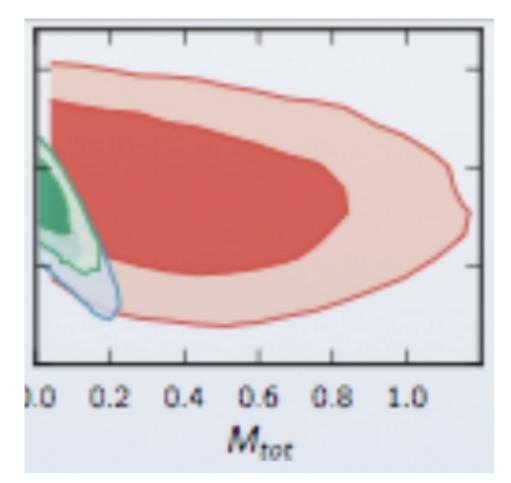
Data1 + Data2

Improved BAO/RSD data are mostly consistent with Planck "standard" model and tighten constraints, but tensions with lensing.



Data1 + Data2

Ly alpha forest amplitude tightens constraint on sum of neutrino masses beyond CMB + BAO alone. Only a factor of two to the particle physics lower limit!



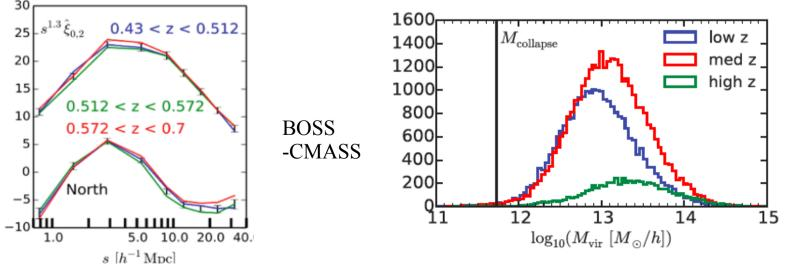
 $\Sigma m < 0.14 \text{ eV}$ (at 95% confidence)

Data1 + Data2

As data get more precise (SDSS-main, BOSS, VIPERS, DES....) matching abundances-colours-clustering-lensing distributions requires ever more detailed/complex modelling:

- Assembly bias
- Conformity
- Evolution
- Baryon modification of overall mass distribution

How to avoid/manage proliferation of parameters? How to impose prior of consistent evolution in LCDM-like universe?



"Theory"

What is the right approach to calculate structure to smaller scales?

Do much smaller scales contain "useful" information (e.g. DM nature, baryon effects)?

The halo model is the workhorse for modelling nonlinear effects.

"Theory"

What is the right approach to calculate structure to smaller scales?

Do much smaller scales contain "useful" information (e.g. DM nature, baryon effects)?

The halo model is the workhorse – do we need to move up to a more modern vehicle?



"Theory"

What is the right approach to calculate structure to smaller scales?

Do much smaller scales contain "useful" information (e.g. DM nature, baryon effects)?

The halo model is the workhorse – do we need to move up to a more modern vehicle?

How do we find a better way to calculate/model covariance matrices?

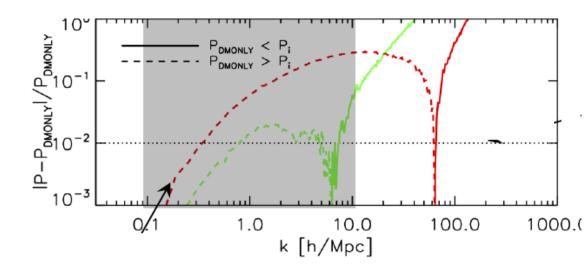
Where do we look for clustering fossils? Do we need 21cm cosmology to get enough modes?

Can we get accurate enough measures to see relativistic effects?

"Simulation"

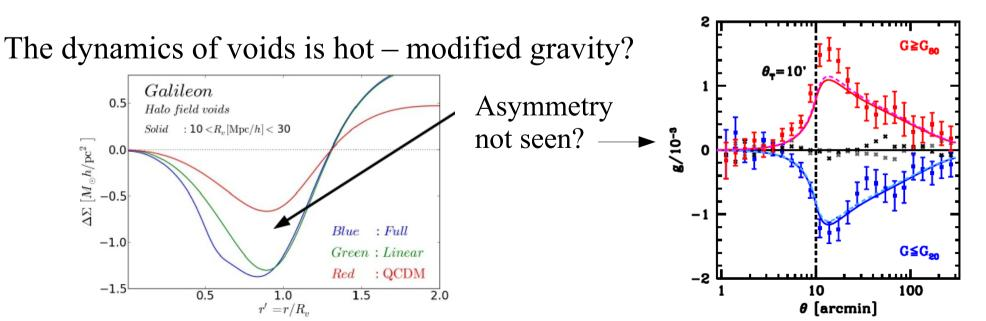
Gas dynamics and feedback affect LSS statistics

Simulation techniques for large surveys need further development



"prefer physical over nuisance parameters – validation over marginalisation"

Codes for modelling a variety of modified gravity theories have now been written and tested against each other.

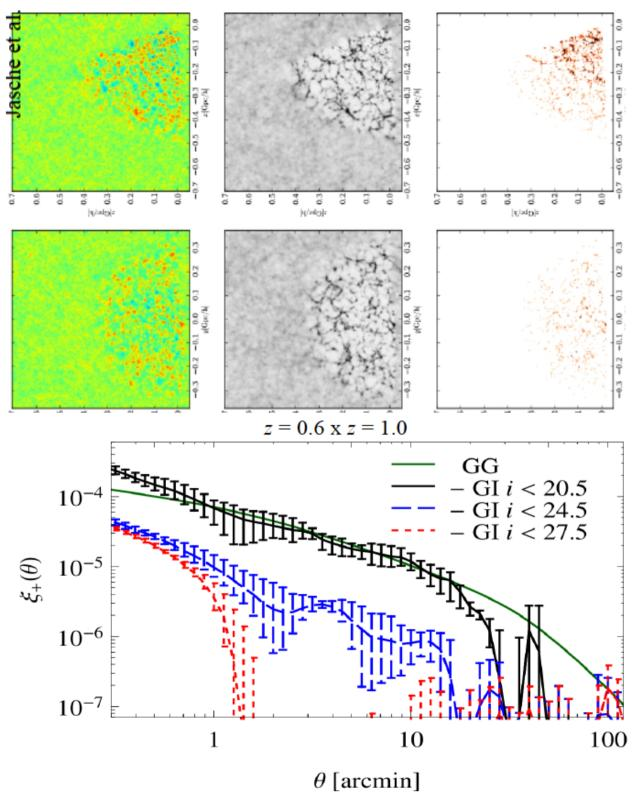


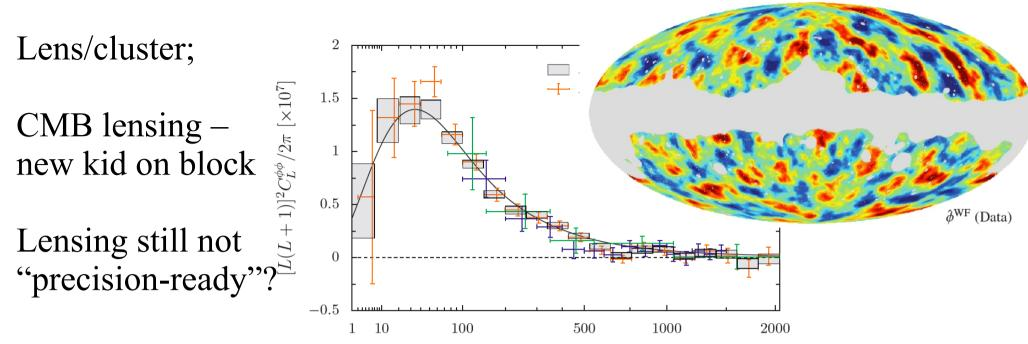
"Simulation"

Reconstructing the structure and history of real LSS

→ new tests (e.g. kSZ)

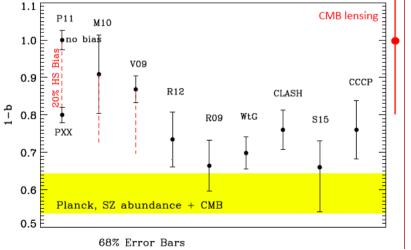
Intrinsic alignment is ~10% contaminant to cosmic shear





Cluster catalogues can now be large and systematic (e.g. redMapper) Issues: mass calibration

> sample selection biases cluster structure (CR; turbulence; Z, ρ , p fluct's, irregularity) (1 – b) is a stochastic variable, not a parameter



Precision measurements require precision analysis

Systematics identification/mitigation is critical

Pay particular attention to anomalies

Use independent routes/new angles to assess their significance

Prefer physical to purely statistical models

Don't dismiss crazy theories!

Follow your own hobbies, while supporting the larger efforts!



Thanks for a great conference Eiichiro!

Now where's the beer?