The next-generation liquid-scintillator neutrino observatory LENA

Michael Wurm, ^{1,2,*} John F. Beacom, ³ Leonid B. Bezrukov, ⁴ Daniel Bick, ² Johannes Blümer, ⁵ Sandhya Choubey, ⁶ Christian Ciemniak, ¹ Davide D'Angelo, ⁷ Basudeb Dasgupta, ³ Alexander Derbin, ⁸ Amol Dighe, ⁹ Grigorij Domogatsky, ⁴ Steve Dye, ¹⁰ Sergey Eliseev, ⁸ Timo Enqvist, ¹¹ Alexey Erykalov, ⁸ Franz von Feilitzsch, ¹ Gianni Fiorentini, ¹² Tobias Fischer, ¹³ Marianne Göger-Neff, ¹ Peter Grabmayr, ¹⁴ Caren Hagner, ² Dominikus Hellgartner, ¹ Johannes Hissa, ¹¹ Shunsaku Horiuchi, ³ Hans-Thomas Janka, ¹⁵ Claude Jaupart, ¹⁶ Josef Jochum, ¹⁴ Tuomo Kalliokoski, ¹⁷ Alexei Kayunov, ⁸ Pasi Kuusiniemi, ¹¹ Tobias Lachenmaier, ¹⁴ Ionel Lazanu, ¹⁸ John G. Learned, ¹⁹ Timo Lewke, ¹ Paolo Lombardi, ⁷ Sebastian Lorenz, ² Bayarto Lubsandorzhiev, ^{4,14} Livia Ludhova, ⁷ Kai Loo, ¹⁷ Jukka Maalampi, ¹⁷ Fabio Mantovani, ¹² Michela Marafini, ²⁰ Jelena Maricic, ²¹ Teresa Marrodán Undagoitia, ²² William F. McDonough, ²³ Lino Miramonti, ⁷ Alessandro Mirizzi, ²⁴ Quirin Meindl, ¹ Olga Mena, ²⁵ Randolph Möllenberg, ¹ Valentina Muratova, ⁸ Rolf Nahnhauer, ²⁶ Dmitry Nesterenko, ⁸ Yuri N. Novikov, ⁸ Guido Nuijten, ²⁷ Lothar Oberauer, ¹ Sandip Pakvasa, ¹⁹ Sergio Palomares-Ruiz, ²⁸ Marco Pallavicini, ²⁹ Silvia Pascoli, ³⁰ Thomas Patzak, ²⁰ Juha Peltoniemi, ³¹ Walter Potzel, ¹ Tomi Räihä, ¹¹ Georg G. Raffelt, ³² Gioacchino Ranucci, ⁷ Soebur Razzaque, ³³ Kari Rummukainen, ³⁴ Juho Sarkamo, ¹¹ Valerij Sinev, ⁴ Christian Spiering, ²⁶ Achim Stahl, ³⁵ Felicitas Thorne, ¹ Marc Tippmann, ¹ Alessandra Tonazzo, ²⁰ Wladyslaw H. Trzaska, ¹⁷ John D. Vergados, ³⁶ Christopher Wiebusch, ³⁵ and Jürgen Winter ¹

¹Physik-Department, Technische Universität München, Germany ²Institut für Experimentalphysik, Universität Hamburg, Germany ³Department of Physics, Ohio State University, Columbus, OH, USA ⁴Institute for Nuclear Research, Russian Academy of Sciences, Moscow, Russia ⁵Institut für Kernphysik, Karlsruhe Institute of Technology KIT, Germany ⁶Harish-Chandra Research Institute, Allahabad, India ⁷Dipartimento di Fisica, Università degli Studi e INFN, Milano, Italy ⁸Petersburg Nuclear Physics Institute, St. Petersburg, Russia ⁹Department of Theoretical Physics, Tata Institute of Fundamental Research, Mumbai, India ¹⁰Hawaii Pacific University, Kaneohe, HI, USA ¹¹Oulu Southern Institute and Department of Physics, University of Oulu, Finland ¹²Dipartimento di Fisica, Università e INFN, Ferrara, Italy ^{13}GSI , Helmholtzzentrum für Schwerionenforschung, Darmstadt, Germany ¹⁴Kepler Center für Astro- und Teilchenphysik, Eberhard Karls Universität Tübingen ¹⁵Max-Planck-Institut für Astrophysik, Garching, Germany ¹⁶Institut de Physique du Globe de Paris, France ¹⁷Department of Physics, University of Jyväskylä, Finland ¹⁸Faculty of Physics, University of Bucharest, Romania ¹⁹Department of Physics and Astronomy, University of Hawaii, Honolulu, HI, USA ²⁰Laboratoire Astroparticule et Cosmologie, Université Paris 7 (Diderot), France ²¹Department of Physics, Drexel University, Philadelphia, PA, USA ²²Physik-Institut, Universität Zürich, Switzerland ²³Department of Geology, University of Maryland, MD, USA ²⁴ II Institut für Theoretische Physik, Universität Hamburg, Germany ²⁵Instituto de Física Corpuscular, University of Valencia, Spain ²⁶DESY, Zeuthen, Germany ²⁷Rockplan Ltd., Helsinki, Finland ²⁸Centro de Física Teórica de Partículas, Instituto Superior Técnico, Lisboa, Portugal ²⁹Dipartimento di Fisica, Università e INFN, Genova, Italy ³⁰IPPP, Department of Physics, Durham University, Durham, UK ³¹Neutrinica Oy, Oulu, Finland ³²Max-Planck-Institut für Physik, München, Germany ³³George Mason University, Fairfax, VA, USA ³⁴University of Helsinki and Helsinki Institute of Physics, Finland ³⁵III. Physikalisches Institut, RWTH Aachen University, Germany ³⁶Physics Department, University of Ioannina, Greece (Dated: March 5, 2012)

As part of the European LAGUNA design study on a next-generation neutrino detector, we propose the liquid-scintillator detector LENA (Low Energy Neutrino Astronomy) as a multipurpose neutrino observatory. The outstanding successes of the Borexino and KamLAND experiments demonstrate the large potential of liquid-scintillator detectors in low-energy neutrino physics. Low energy threshold, good energy resolution and efficient background discrimination are inherent to the liquid-scintillator technique. A target mass of 50 kt will offer a substantial increase in detection sensitivity.

At low energies, the variety of detection channels available in liquid scintillator will allow for an energy- and flavor-resolved analysis of the neutrino burst emitted by a galactic Supernova. Due to target mass and background conditions, LENA will also be sensitive to the faint signal of the Diffuse Supernova Neutrino Background. Solar metallicity, time-variation in the solar neutrino flux and deviations from MSW-LMA survival probabilities can be investigated based on unprecedented statistics. Low background conditions allow to search for dark matter by observing rare annihilation neutrinos. The large number of events expected for geoneutrinos will give valuable information on the abundances of Uranium and Thorium and their relative ratio in the Earth's crust and mantle. Reactor neutrinos enable a high-precision measurement of solar mixing parameters. A strong radioactive or pion decay-at-rest neutrino source can be placed close to the detector to investigate neutrino oscillations for short distances and sub-MeV to MeV energies.

At high energies, LENA will provide a new lifetime limit for the SUSY-favored proton decay mode into kaon and antineutrino, surpassing current experimental limits by about one order of magnitude. Recent studies have demonstrated that a reconstruction of momentum and energy of GeV particles is well feasible in liquid scintillator. Monte Carlo studies on the reconstruction of the complex event topologies found for neutrino interactions at multi-GeV energies have shown promising results. If this is confirmed, LENA might serve as far detector in a long-baseline neutrino oscillation experiment currently investigated in LAGUNA-LBNO.

| C | contents | | | 4.4.2. Searching neutrinos from MeV DM 4.4.3. MeV Dark Matter search in LENA | 38 39 |
|----|------------------------------------------|----|------------|---------------------------------------------------------------------------------|----------|
| | | | | 4.4.4. Conclusions | 39 40 |
| 1. | Introduction | 4 | | 4.4.4. Conclusions | 40 |
| | | | 5 . | Terrestrial neutrino sources | 41 |
| 2. | Detector design | 6 | | 5.1. Geoneutrinos | 41 |
| | 2.1. Laboratory sites | 7 | | 5.1.1. Introduction | 41 |
| | 2.1.1. Pyhäsalmi | 7 | | 5.1.2. The geoneutrino signal | 42 |
| | 2.1.2. Fréjus | 7 | | 5.1.3. Reactor neutrino background | 43 |
| | 2.2. Detector tank | 8 | | 5.1.4. Determining the geoneutrino flux | 43 |
| | 2.3. Liquid scintillator | 9 | | 5.1.5. Potential to measure the U/Th ratio | 44 |
| | 2.3.1. Scintillator properties | 9 | | 5.1.6. Directionality | 45 |
| | 2.3.2. Influence on detector design | 10 | | 5.1.7. Backgrounds | 45 |
| | 2.3.3. Candidate scintillator mixtures | 11 | | 5.2. Reactor neutrinos | 46 |
| | 2.3.4. Summary and Outlook | 12 | | 5.3. Neutrino oscillometry | 47 |
| | 2.4. Light detection | 12 | | 5.3.1. Introduction | 47 |
| | 2.4.1. Photosensor requirements | 12 | | 5.3.2. Detection principle | 47 |
| | 2.4.2. Bialkali photomultipliers | 14 | | 5.3.3. Short baseline neutrino oscillations | 48 |
| | 2.4.3. Optimization of light detectors | 15 | | 5.3.4. Physics case for oscillometry | 48 |
| | 2.4.4. Alternative photosensor types | 16 | | 5.3.5. Experimental uncertainties | 50 |
| | 2.4.5. Conclusions | 16 | | 5.3.6. Conclusions | 50 |
| | 2.5. Read-out electronics | 17 | | 5.4. Pion decay at-rest experiment | 51 |
| | 2.5.1. Minimum requirements | 17 | | 5.5. Neutrinoless double-beta decay | 51 |
| | 2.5.2. Full FADC readout | 17 | | 5.6. Search for other rare processes | 52 |
| | 2.5.3. Custom ASIC read-out | 18 | | - | |
| | | | 6. | GeV physics | 53 |
| 3. | Detector performance | 20 | | 6.1. Nucleon decay search | 53 |
| | 3.1. Baseline parameters | 20 | | 6.1.1. Theoretical predictions | 53 |
| | 3.2. Low-energy vertex reconstruction | 21 | | 6.1.2. Detection mechanism | 53 |
| | 3.3. GeV event reconstruction | 22 | | 6.1.3. Background rejection | 54 |
| | 3.3.1. Introduction | 22 | | 6.1.4. Proton decay sensitivity | 55 |
| | 3.3.2. Tracking in the sub-GeV range | 23 | | 6.1.5. Conclusions | 55 |
| | 3.3.3. Tracking in the $1-5$ GeV range | 24 | | 6.2. Long-baseline neutrino beams | 55 |
| | 3.3.4. Conclusions | 26 | | 6.2.1. Concept and goals | 55 |
| | | | | 6.2.2. Conventional neutrino beam | 56 |
| 4. | Astrophysical neutrino sources | 27 | | 6.2.3. Beta-beams | 57 |
| | 4.1. Galactic Supernova neutrinos | 27 | | 6.2.4. Synergies and perspectives | 57 |
| | 4.1.1. Basic picture | 27 | | 6.3. Atmospheric neutrinos | 59 |
| | 4.1.2. Supernova astrophysics | 28 | | - | |
| | 4.1.3. Expected neutrino signal | 28 | 7. | Conclusions | 61 |
| | 4.1.4. Detection channels in LENA | 29 | | | |
| | 4.1.5. Astrophysical lessons | 30 | | References | 63 |
| | 4.1.6. Particle physics and neutrino | | | | |
| | properties | 31 | | | |
| | 4.1.7. Summary | 31 | | | |
| | 4.2. Diffuse Supernova neutrinos | 31 | | | |
| | 4.2.1. Basic picture | 32 | | | |
| | 4.2.2. DSNB signals | 32 | | | |
| | 4.2.3. LENA detector backgrounds | 34 | | | |
| | 4.2.4. Summary | 34 | | | |
| | 4.3. Solar neutrinos | 35 | | | |
| | 4.3.1. Introduction | 35 | | | |
| | 4.3.2. Experimental status | 35 | | | |
| | 4.3.3. LENA observables and capabilities | 36 | | | |
| | 4.4. Indirect dark matter search | 38 | | | |
| | 4.4.1. Introduction | 38 | | | |
| | | 30 | | | |

 $^{{\}rm *Corresponding\ author.\ e-mail:\ michael.wurm@desy.de}$

1 Introduction

Over the past decades, neutrinos have been firmly established as astronomical messengers. The feeble interaction strength of these elusive particles requires unusually large detectors, but on the other hand allows us to investigate processes in the deep interior of stars that are shrouded from view in other forms of radiation. Neutrino astronomy therefore complements observations in the electromagnetic spectrum, charged cosmic rays, and gravitational waves. In recognition of this importance, the pioneering first observations of solar and supernova (SN) neutrinos were honored with the Physics Nobel Prize in 2002.

Even the first solar neutrino observations about 40 years ago showed an apparent deficit that today is unambiguously explained by flavor oscillations. In this way neutrino astronomy has triggered an avalanche of fundamental discoveries, shedding completely new light on the inner properties of neutrinos with ramifications both for the fundamental theory of elementary particles and the universe at large.

With the standard three-flavor oscillation scenario established, neutrinos can be used as new messengers from astrophysical sources. In this context, a variety of far-reaching questions can be addressed, notably

- Is the core-collapse SN paradigm correct? Are there substructures in the neutrino signal?
- How large is the flux of the diffuse SN neutrino background (DSNB) and what is its spectrum?
- What is the Sun's metal content? Are there time-variations in the solar fusion rate?
- How large is the concentration of radioactive elements in the Earth and what is their contribution to its heat flow?
- What is the dark matter of the universe?

On the other hand, neutrinos remain fundamental particle-physics messengers and large-scale detectors will shed new light on topics like

- What is the value of θ_{13} ?
- Is the CP symmetry violated among leptons?
- What is the neutrino mass hierarchy?
- Do sterile neutrinos exist?
- Are there non-standard neutrino interactions and how do they affect flavor oscillations?
- Is baryon number conserved?

These question will be addressed by observing lowenergy neutrinos from SNe, the Sun, Earth, reactors, and radioactive sources, by neutrino beams and atmospheric neutrinos in the GeV range, and finally by signatures of possible nucleon decays in the detector material itself.

The small event rate of neutrino interactions or the search for extremely rare processes requires a large target mass. In the past, large-volume unsegmented detectors have played a dominant role in this field. Originally triggered by the search for nucleon decay, the Kamiokande and later Super-Kamiokande water Cherenkov detectors provided crucial measurements of solar, atmospheric, SN and beam neutrinos. It was only the huge target mass of 50 kt that allowed Super-Kamiokande to accrue enough statistics to measure precisely the deformation of atmospheric neutrino spectra caused by flavor oscillations. In a parallel development, liquid-scintillator detectors on the kiloton scale explored neutrino fluxes at energies below 5 MeV. In particular, the KamLAND measurements of reactor neutrino oscillations tightly confine the mass-squared difference of solar neutrino mixing, while Borexino confirmed solar neutrino oscillations at sub-MeV energies. Both detectors provided first evidence for the faint geoneutrino signal originating from radioactive elements embedded in the Earth's crust.



FIG. 1: Artist's view of the LENA detector: The detector tank is 100 m in height and 30 m in diameter. See Fig. 2 for details.

Based on this success, we propose a next-generation neutrino observatory LENA ("low energy neutrino astronomy"). It is foreseen as an unsegmented liquid-scintillator detector of 50 kt target mass (Fig. 1), combining the advantages of the low-energy threshold and background discrimination capabilities of Borexino and KamLAND with the size of Super-Kamiokande.

LENA will profit from the virtues of the scintillator technique that were impressively demonstrated by KamLAND and Borexino.

- Good energy resolution below 10 MeV. The light yield is at least 200 photoelectrons per MeV, corresponding to about 3% energy resolution at 5 MeV.
- Low detection threshold. A neutrino energy of 1.8 MeV is the threshold for inverse beta decay. For electron scattering, the threshold can be at a recoil energy as low as 200 keV, the limit arising from the intrinsic background of radioactive ¹⁴C in the scintillator.
- Excellent background discrimination. The final-state neutron of inverse beta decay provides a clear coincidence signature for $\bar{\nu}_e$ detection. Pulse shape analysis allows for an efficient discrimination against fast neutrons and, for detecting elastic neutrino-electron scattering, against alphas and even positrons.
- Radio purity. Years of development and experience in Borexino have advanced the techniques for scintillator purification, identifying the most efficient methods.
- Self shielding. A large monolithic detector shields its central detection volume against external backgrounds.

In most respects, the performance is competitive with a water Cherenkov detector of several times its size.

LENA will be a true multi-purpose facility. Highstatistics measurements of strong neutrino sources like a galactic core-collapse SN, the Sun or the Earth's interior will resolve energy spectra and their time evolution in unprecedented detail. Reactor neutrinos enable a high-precision measurement of the "solar" neutrino mixing parameters. In addition, a strong radioactive neutrino source can be placed close to the detector to investigate flavor oscillations at short distances and sub-MeV energies. At the same time, the search for very rare events becomes possible because the excellent background rejection allows to identify a handful of events out of several years of data. Thus, the faint flux of the predicted Diffuse Supernova Neutrino Background (DSNB) is well within reach. Likewise, observation of rare annihilation neutrinos allows for indirect dark matter search.

This rich low-energy program is complemented by several physics objectives at GeV energies. LENA will further advance the search for proton decay and thus baryon number violation. The new lifetime sensitivity for the proton decay mode into kaon and antineutrino, favored by supersymmetric theories, will surpass current experimental limits by about one order of magnitude. Moreover, recent studies indicate that a large-volume liquid-scintillator detector can resolve both momentum and energy of GeV particles with a precision of a few percent. Monte Carlo simulations of the complex event topologies of chargedcurrent neutrino interactions show promising results for the reconstruction capabilities. These techniques may offer the opportunity to use LENA as far detector in long-baseline neutrino oscillation experiments, either for an accelerator-produced neutrino beam or atmospheric neutrinos.

LENA is one of three options discussed within the LAGUNA and the forthcoming LAGUNO-LBNO design studies that are sponsored by the European Union under the 7th Framework Programme. This design study aims at the eventual construction of a large-volume neutrino observatory in a European underground laboratory based on scintillator, water Cherenkov (MEMPHYS), or liquid argon (GLACIER) techniques. Due to the high level of expertise built up in several European and international research groups and dedicated R&D activities over the past years, the liquid-scintillator technique can be regarded as sufficiently mature to allow for an early start of detector realization. Based on recent feasibility studies, the LENA construction time is estimated to about eight vears.

This paper lays out the science case for LENA and the current state of R&D and detector design activities. It is meant to support and justify a proposal for the construction of a next-generation large neutrino observatory based on the liquid-scintillator technique. It provides a work of reference for future discussions and decision making. The paper starts out with the state of R&D and detector design activities in Sec. 2, followed by an outline of the technical detector properties (Sec. 3). The core physics objectives are in the low-energy domain where a liquid-scintillator detector can play out its unique capabilities particularly well. The main low-energy topics revolve around solar, supernova, reactor and geo neutrinos that are described in Sec. 4. In addition, LENA has convincing capabilities in the range of GeV energies, where the search for nucleon decay and flavor oscillation physics with accelerator-produced beams and atmospheric neutrinos form the main topics that are discussed in Sec. 6. The paper concludes with a brief summary and outlook in Sec. 7.

2 Detector design

Design, construction, and operation of the LENA detector will be a challenging endeavor. However, there are two neutrino detectors in operation that already anticipate scale and techniques of the LENA project: The Super-Kamiokande detector is of almost the same volume, featuring similar requirements concerning detector cavern, photocoverage and number of channels. On the other hand, the enormous amount of R&D that led to the tremendous success of the Borexino experiment can be re-applied for LENA, covering questions concerning the liquid scintillator, the radiopurity of the used materials and their purification, requirements for photosensors and electronic read-out and so forth. Based on this foundation, but also on the laboratory and design activity carried out in the last few years especially for LENA, the following section describes the current design draft for LENA.

Fig. 2 shows a schematic overview of the current LENA design:



FIG. 2: Schematical view of the LENA detector [1].

Laboratory. The detector will be constructed in a dedicated cavern, about 115 m in height. The shape will depend on the laboratory site: Pyhäsalmi and Fréjus will be described as exemplary sites in Sec. 2.1. The aspired rock shielding above the detector corresponds to 4000 mwe, a requirement fulfilled by both sites.

Tank. The liquid-scintillator will be contained in a cylindric steel or concrete tank of 100 m height and 30 m diameter. Several design options are discussed in Sec. 2.2. Inside the tank, the volume is divided by

a thin nylon vessel into the buffer volume shielding external radioactivity and the target volume.

Liquid scintillator. The target volume is 26 m in diameter and 100 m in height, corresponding to $5.3 \times 10^4 \,\mathrm{m}^3$. Depending on the exact composition of the liquid scintillator (Sec.2.3), the target mass ranges from 45 to 53 kt. The buffer volume is filled with an inactive liquid, which should have a similar density as the scintillator in order to minimize buoyancy forces on the nylon vessel. The scintillator transparency will be monitored by a system of reference LEDs viewed by PMTs across the tank diameter. Light yield calibration at low energies will be performed by introducing radioactive sources at different positions inside the detection volume, while cosmic muons tracks reconstructed by the top muon veto provide information on the high-energy detector response.

Nylon vessel. A cylindrical nylon tube of 26 m diameter and a surface of $\sim 10^4 \,\mathrm{m}^2$ is needed to separate the active target from the inactive buffer volume. The vessel will be very thin ($\sim 100 \, \mu \text{m}$), and fastened by two flanges to the tank lid and bottom. Intermediate support by nylon strings reaching out to the tank walls will help to carry the weight and to keep the cylindrical shape. Compared to Borexino, the construction of the vessel might prove easier as – compared to a spheciral vessel – a cylinder needs much less glued seams. Nevertheless, clean and radiopure fabrication of a vessel of these dimensions will be challenging. Currently, studies are on-going to integrate a small buffer volume within the encapsulation of each individual PMT which might allow to omit the vessel, filling the whole tank with active scintillator.

Photomultipliers. The intended photosensitive coverage is 30% of the inner tanks walls. This requires e.g. $\sim 45\,000$ eight-inch photomultiplier tubes (PMTs). Currently PMTs with a photocathode diameter between 5 and 10 inch are the most likely solution. Reflective light-concentrators mounted on the PMTs will be used to reduce the number of PMTs (Sec.2.4). PMT response and timing can be calibrated by a system of optical fibers fed by ns-long LASER pulses.

Readout electronics. A further option to reduce the large number of channels is to group several PMTs into a PMT array, featuring a common high voltage supply, signal digitization and readout channel. Possible solutions for the read-out electronics are discussed in Sec.2.5.

Muon veto. Cosmic muons crossing the main detector will be identified by layers of plastic scintillator panels, Resistive Plate Channels (RPCs), or limited streamer tubes mounted above the upper lid of the detector. A dense instrumentation featuring several layers would offer the possibility to aid the reconstruction of muon tracks in the scintillator. On the outside

of the tank, the interspace to the cavern walls is filled with water (at least 2 m in width) shielding the inner detector from external radiation coming from the rock and from muon-induced neutrons. The outer tank walls can be equipped with PMTs to identify cosmic muons passing the detector by their Cherenkov light.

2.1 Laboratory sites

No underground laboratory existing today is sufficiently large to host the LENA detector. This implies that a cavern of appropriate size must be excavated, along with additional shafts and tunnels to house the auxiliary systems for filling and operation of the detector. To minimize the associated costs, it seems reasonable to construct the detector adjacent to an underground infrastructure already existent, either an underground science laboratory or a deep mine. In the following, two exemplary sites in Europe are presented that would suit the depth and infrastructure requirements of LENA. These places have been identified in the course of the FP7 LAGUNA design study which will publish its conclusive results in 2011.

2.1.1 Pyhäsalmi

The Pyhäsalmi mine is located close to the geographic center of Finland, near the town of Pyhäjärvi. The distance from CERN is 2288 km. The mine is the deepest in Europe, the bottom level at ~1450 m. The products are copper, zinc and pyrite, and operation will last at least until 2018. The mine already hosts a small underground laboratory, the Finnish Center for Underground Physics in Pyhäsalmi (CUPP). The feasibility study for LENA at Pyhäsalmi was carried out by the Finnish company Rockplan Ltd.¹ [2].

Geology. The characteristics of the rock surrounding the mine are well known due to the exploratory work performed by the mining company. The cavern will be constructed adjacent to the deepest level of the mine, about 500 m from the central mine shaft. At this depth, the rock will be very hard, dry and at 23°C. The seismic activity in the region is very low.

Background levels. The air content of radon at the deepest level is $20 \,\mathrm{Bq/m^3}$, the muon flux is $1.1 \times 10^{-4} \,\mathrm{/m^2 s}$. The closest nuclear power plant is $350 \,\mathrm{km}$ from the mine. The expected reactor $\bar{\nu}_e$ background has been calculated to $1.9 \times 10^5 \,\mathrm{/cm^2 s}$ [3]. However, Finland plans to construct two additional reactors within the next decades.

Excavation. The excavation will begin from the deepest mine level, creating two connecting tunnels

from mine to cavern, a vertical shaft close to the laboratory, and the detector cavern itself (Fig. 3). To accommodate the high vertical and horizontal stresses acting on the final cavern, its walls will be curved and the ceiling domed, as depicted in Fig. 2. Moreover, the plan view will be elliptical, the semi-major axis aligned to the direction of main stress. Overall, a volume of $200\,000\,\mathrm{m}^3$ will be excavated, leaving room for an extensive water buffer.

Infrastructure. The laboratory can profit from the already available underground infrastructure of the working mine (power, ventilation, transport). In addition to the main shaft, a road tunnel spiraling from the surface to the deepest level of the mine will allow to bring large building elements to the detector cavern. There exists also the possibility to share to a certain extent the equipment and machines for underground excavation with the mining company. The transport of liquid scintillator to the laboratory to the mine will be possible both by road truck and freight trains as the mine is directly connected to the Finnish railway network.

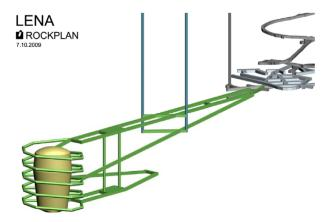


FIG. 3: LENA at Pyhäsalmi (artistic impression by Rockplan Ltd.).

2.1.2 Fréjus

The Laboratoire Souterrain de Modane (LSM) is located adjacent to the Fréjus road tunnel in the French-Italian Alps, connecting Modane (F) and Bardonecchia (I). Originally, a new laboratory nearby has been discussed in the context of the MEMPHYS detector. However, the FP7 LAGUNA design study has shown that Fréjus will suit well the requirements of LENA. Lately, a laboratory hosting both detectors in a common infrastructure has been discussed (Fig. 4). The feasibility study was carried out by the Suisse com-

¹ Kalliosuunnittelu Oy Rockplan Ltd, Asemamiehenkatu 2, 00520 Helsinki (Finland).

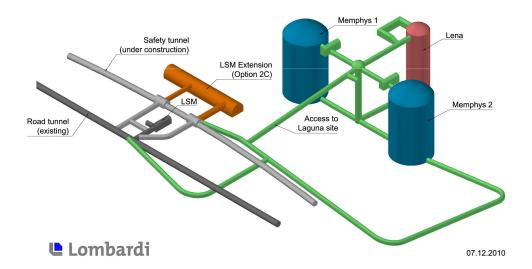


FIG. 4: LENA and MEMPHYS at Fréjus (artistic impression by Lombardi Ltd.).

pany Lombardi Ltd.² [4].

Geology. The characteristics of the rock surrounding the road tunnels have been investigated thoroughly during its excavation in the 1970s. In spite of its ductile behaviour, the calc-schist formation is of good quality for building, relatively dry and at a temperature of 30°C. Seismic activity is present but not dangerous.

Background levels. The air content of radon was measured to $15 \,\mathrm{Bq/m^3}$ in the LSM. Due to the large rock overburden of the Fréjus mountain, corresponding to $4\,800$ mwe, the muon flux is very low, $5\times10^{-5}\,/\mathrm{m^2}\mathrm{s}$. However, Fréjus is close to the nuclear power plants of France, the closest at Bugey is merely $130\,\mathrm{km}$ from the laboratory. The expected reactor $\bar{\nu}_e$ background has been calculated to $1.6\times10^6\,/\mathrm{cm^2s}$ [3].

Excavation. The excavation of the large detector caverns will be made in various stages, using a preliminary support of anchors and shotcrete. Once excavated, the cavern walls will be sealed by a strong layer of concrete, more than 1 m in width, in order to compensate for plasticity of the rock. The LENA cavern will be cylindrical with vertical walls, corresponding to an excavation volume of $100\,000\,\mathrm{m}^3$. Two additional caverns would hold the MEMPHYS detector (Fig. 4).

Infrastructure. The laboratory can profit from the already available underground infrastructure of the road tunnel (ventilation). Currently, a safety tunnel is being excavated close to the already existing road tunnel. Excavation works and transport of materials will mainly use this safety tunnel to minimize interference

with road traffic. Liquid scintillator will be supplied by road trucks.

2.2 Detector tank

The Rockplan prefeasibility study on the LENA detector tank resulted in four options, two out of steel and two out of concrete [5]. A concrete tank will be much more resistive to the compression generated by the water-scintillator density difference. However, it is also significantly more radioactive. To obtain the same fiducial volume for low-energy neutrinos, the diameter of the tank would have to be increased by 1-2 m. The cost saving due to the low price of concrete will roughly compensate the additional expenses for organic solvent.

Conventional Steel Tank. A conventional tank requires a sizable amount of steel (driving the costs), and consists of many structural elements that would have to be brought separately into the laboratory and to be joined during underground construction. A basic steel mainframe will be erected first, followed by load-bearing plates and a final stainless steel sheet welded on (Fig. 5). There is also only one load-bearing layer separating scintillator and water. However, such a tank could be built straightforward and will be robust.

Sandwich Steel Tank. This tank will consist of thin walled sandwich elements, featuring a very high strength-to-weight ratio and providing a multiple-layer defense against liquid leaks (Fig. 6). The elements can be prefabricated, reducing costs and allowing for extensive quality control. They will be lifted into place and welded together. There is also the opportunity to equip the interior of the elements with thermal insulation or cooling pipes, or to use it for active leak prevention. However, this tank will require a lot of welding

² Lombardi SA Engineering Limited, Via R. Simen 19, 6648 Minusio (Switzerland).




FIG. 5: Conventional steel tank (Rockplan Ltd.)



FIG. 6: Sandwich steel tank (Rockplan Ltd.)

(bearing the risk of radioactive contamination), and the mechanical design for tangential pressure will be challenging.

Sandwich Concrete Tank. To assure water tightness, the concrete tank will be a steel-concrete-steel plate sandwich, about 30 cm in width. The external steel plates are connected to each other with welded rebar. In construction, rings of steel plates will be lifted in place, the concrete being cast in between. Due to the slow curing of the concrete, construction will take a long time. Finally, an additional thin stainless steel sheet will be laser-welded on the inside for purity.

Hollow Core Concrete Tank. Based on the Sandwich Concrete Tank, hollow cores are now added to the concrete layer of the tank. This increases mechanical strength, and allows to install a cooling system or active leak prevention. However, this option is up to now little used in tank construction.

2.3 Liquid scintillator

The power of the liquid scintillator technology has been demonstrated in the past by successful neutrino experiments like Borexino [6] or KamLAND [7]. Large target masses, high energy resolution and a low energy threshold are beneficial characteristics that enable real-time detection of rare low-energy events. As liquid scintillator is the central component of the detector, this chapter will cover the main properties of

liquid scintillators as active material and their interplay with the detector hardware. Finally in Sec. 2.3.3, the most promising scintillator mixtures are presented. At present, LAB as solvent with the admixture of PPO and Bis-MSB as solutes is favored.

2.3.1 Scintillator properties

Light output and quenching. Organic scintillators are excited by charged particle radiation or ultraviolet (UV) light. In the molecular deexcitation process, UV light is emitted. Charged particles which cross a scintillating medium ionize and excite molecules on their track. However, ionization and radiationless deexcitation processes lead to a loss of fluorescence efficiency. In general, processes reducing the efficiency of energy to light conversion are known as quenching.

Ionization and excitation densities are high for large energy deposition per unit length, which is the case for heavy particles, such as protons or α s. This affects not only fluorescence efficiency, but also the scintillation pulse shapes and can thus be used for particle identification.

Emission spectra. The emission spectra of a single-component scintillator has a significant overlap with its own absorption spectra. This results in multiple absorption and reemission processes where an important part of the information gets lost. In order to prevent additional losses in the energy conversion efficiency, usually one or multiple organic solutes are added. The solvent transfers its excitation energy mainly non-radiatively by dipole-dipole interaction to the solute (also called wavelength shifter or fluor) emitting a higher wavelength region (usually blue light) at which the solvent is transparent.

Scintillation pulse shape. For excited states of the scintillator molecules, there are several processes to decay: photon emission, radiationless electronic relaxation, inter-system crossing processes (i.e. transition between singlet and triplet states), and energy transfer by collision to other molecules. As several deexcitation modes are possible, scintillating pulse shapes commonly show more than one radiative decay constant. The shape of the scintillation pulse can be described by the sum of several exponential functions:

$$n(t) = \sum n_i e^{-\frac{t}{\tau_i}} \tag{2.1}$$

In this case, τ_i denotes the decay constants and n_i the amplitudes of the corresponding decay processes. These constants are typical parameters for each scintillator material; for most organic scintillator the fast decay component dominates the emission.

The amplitudes of the time components depend on the energy deposition per unit length. Consequently, the pulse shape can be used for particle discrimination of α -particles or neutron-induced proton recoils

from electron signals and thus provides a fundamental method for background rejection.

Attenuation length. As the scintillation photons propagate through the medium, absorption and scattering processes can occur. These processes strongly depend on the emitted wavelength; in general, the transparency of the medium increases with the wavelength. The main parameters for the description of the light propagation are the absorption length, the scattering length, and the self-absorption length of the solute. For short wavelengths, the solute self-absorption dominates. For large-volume particle detectors, long absorption and scattering lengths are required. As absorption processes decrease the total number of photons which arrive at the photo-sensors, the effective light yield of the detector is reduced. However, a high effective light yield is desirable, since it is directly connected to the energy resolution and energy threshold of the detector.

Scattering length. Scattering processes change the direction of the scintillation photons, thereby elongating the photon path from the scintillation event to the photosensors. Due to the increase in photon time of flight and the corresponding smearing of the photon arrival time patterns, scattering has a potentially deteriorating effect on timing and pulse shape discrimination. Laboratory studies have shown that the scattering lengths of the investigated solvents are of the order of 20 to 30 m and therefore of the same order as the envisaged detector diameter of LENA [8]. The dominating processes are Rayleigh scattering off the solvent molecules and absorption-reemission processes on organic impurities. The application of Winston cones reduces the fraction of scattered photons registered by the PMTs (Sec. 2.4).

While MC studies for low event energies show that scattering has to be taken into account for correct vertex reconstruction and pulse shape discrimination, it has only a subdominant effect on the time resolution of the detector (Sec. 3.2). The latter is mainly governed by the fast fluorescence decay constant of the initial scintillation light [9]. The situation at GeV energies is comparable: As discussed in Sec. 6.1, scattering has only a small effect on proton decay sensitivity [10], while it has to be included in track reconstruction algorithms 3.3 to obtain correct results.

Radiopurity. As solvents of organic liquid scintillators are hydrocarbons, intrinsic radioactivity of the scintillator originates mainly from the 14 C β decay. The 14 C β background rate by far surpasses all neutrino signals at energies below the endpoint of the β spectrum at 156 keV. While the original solvent produced in distillation plants is usually rather pure at the refinery, the surface contamination of the transportation and experimental containers may dissolve in the liquid scintillator. However, experiments like Borexino have demonstrated the feasibility of ultrahigh radiopurity levels in liquid scintillators, with contamination

levels of 238 U at the order of 10^{-17} g/g. The achieved concentrations of 232 Th and 40 K are even at the level of 10^{-18} g/g. The scintillator purification for LENA aims at the same level of radiopurity.

2.3.2 Influence on detector design

The properties of a liquid scintillator mixture directly sets constraints on the technical design of the detector and vice versa. In order to optimize the detector performance, one has to take a look at the impact of the scintillator properties on the detector geometry, its demands on the photosensors, on health and on handling issues.

Geometry. The absorption length of the liquid scintillator is the main defining parameter for the detector geometry. It strongly affects the effective light yield of the scintillator detector, which accounts for the energy resolution and the energy threshold. With the most foreseen liquid scintillator compounds having absorption lengths of $10\text{-}20\,\mathrm{m}$ (see Sec 2.3.3), it is unfeasible to build an unsegmented spherical 50 kton detector. Still, the preferred geometry of the detector is a cylindrical shaped tank of $15\,\mathrm{m}$ radius, which ensures a good effective light yield and volume to surface ratio. With a liquid-scintillator density close to $1\,\mathrm{g/cm^3}$, the corresponding height of the cylinder is about $100\,\mathrm{m}$ in case of a $50\,\mathrm{kton}$ detector.

Photosensors. The photosensors are the link between scintillation light and data acquisition. Therefore, their properties play a crucial role for the performance of the detector. Especially the spectral sensitivity of the photosensors should match the emission spectra of the liquid scintillator, or at least be maximal between 320-450 nm. For conventional bialkali photomultiplier tubes this wavelength range is quite common (Sect. 2.4).

Liquid handling. Liquid handling comprises mainly the filling, pumping and storing of the liquid scintillator starting from its production. In this context radiopurity, purification, chemical compatibility, and safety issues have to be considered.

The purification of the scintillator is necessary for reaching a low-level radioactive contamination. For example, this can be done by water extraction and prevention of exposing the scintillator to cosmic rays, i.e. fast transport on surface and underground storage. For such a large detector as LENA, it seems most feasible to put purification plants on surface. At all times, the detector has to be kept away from oxygen contamination, which would induce a degradation of the scintillator. Thus, ultra-clean nitrogen gas must be used to flush pipes and tanks. Moreover, any material that comes into contact with liquid scintillator has to be tested on its chemical compatibility. Possible materials are teflon or passivated stainless steel.

Chemically, the solvent of an organic liquid scintillator is a hydrocarbon. Thus, flammability is the most

important concern. The Hazardous Materials Identification System (HMIS) classifies the danger in handling the liquid (from 0 - safe to 4 - dangerous) concerning flammability, reactivity and health. The HMIS ratings for scintillators in flammability range from 1-3, reactivity (almost all 0) and health (0-1) are in general not a big concern. The flash point³ of the material is another characteristic parameter for its flammability.

2.3.3 Candidate scintillator mixtures

All scintillator options consist of a mixture of a solvent and one or more solute powders, both scintillating organic compounds. This section is a compilation of properties of the most promising scintillation compounds and mixtures for LENA. Prospective scintillator mixtures have to provide an emission spectra with $\lambda > 400$ nm in order to guarantee large absorption and scattering lengths (see Sect. 2.3.1). In addition, this is the region where the photomultipliers are most sensitive. Other critical parameters of the mixture are the scintillation pulse shape and light yield, which are important for the energy and time resolution of the detector. Detailed studies on these parameters for various organic liquid scintillation mixtures have been carried out in [10].

The mixtures under consideration are both linear-alkyl-benzene (LAB) and phenyl-o-xylylethane (PXE, with an admixture of non-scintillating dodecane) with PPO+Bis-MSB or PMP as fluors. Tabs. I and II summarize the main properties of solvents and fluors, while Tab. III provides an overview on the main properties of the resulting mixtures. Amongst this selection, LAB with PPO (2 g/ ℓ) and Bis-MSB (20 mg/ ℓ) seems most promising.

The first solvent under consideration, LAB, has first come to attention in the R&D studies for SNO+ [22–24]. It is very appealing due to its high transparency, high light yield, and its low cost. Moreover, it is a non-hazardous liquid with relatively high flash point of 140°C. The second scintillator solvent option PXE has already been tested in the Counting Test Facility (CTF) of Borexino [25]. Results look very promising as it shows a high light yield, good transparency and a high flash point of 145° [14]. Dodecane (C12) is a non-scintillating mineral oil which is a possible admixture to PXE. It is highly transparent and increases the total number of free protons in the mixture. This is a key issue, since free protons play a key role in the proton decay search and in the inverse β decay detection channel.

The emission and absorption spectra of the scintillating solvents have a significant overlap. In

| Solvent | LAB | PXE | C12 |
|-----------------------------------------------|----------------|----------------|----------------|
| | | 1 71.13 | |
| Physical and Chemical Data | | ~ | [11-13] |
| Chemical formula | $C_{18}H_{30}$ | $C_{16}H_{18}$ | $C_{12}H_{26}$ |
| Molecular weight [g/mol] | 241 | 210 | 170 |
| Density ρ [kg/ ℓ] | 0.863 | 0.986 | 0.749 |
| Viscosity [cps] | 4.2 | | 1.3 |
| Flash point [°C] | 140 | 167 | 83 |
| Molecular density $[10^{27}/\text{m}^3]$ | 2.2 | 2.8 | 2.7 |
| Free protons $[10^{28}/\text{m}^3]$ | 6.6 | 4.7 | 7.0 |
| Carbon nuclei $[10^{28}/\text{m}^3]$ | 4.0 | 4.2 | 3.2 |
| Total p/e ⁻ $[10^{29}/\text{m}^3]$ | 3.0 | 3.2 | 2.6 |
| HMIS Ratings | | | [11-13] |
| Health | 1 | 1 | 1 |
| Flammability | 1 | 1 | 0 |
| Reactivity | 0 | 0 | 0 |
| Optical Properties $(n,L,\ell_s@_A)$ | 430 nm) | [10 | , 14–21] |
| Refractive index n | 1.49 | 1.57 | 1.42 |
| Absorption maximum [nm] | 260 | 270 | - |
| Emission maximum [nm] | 283 | 290 | - |
| Attenuation length \tilde{L} [m] | ~ 20 | 12 | > 12 |
| Scattering length $\ell_{\rm s}$ [m] | 25 | 22 | 35 |

TABLE I: Overview of the solvent parameters of PXE, LAB and Dodecane (C12). The information on physical parameters, HMIS (Hazardous Material Identification System) rating, and refractive index are cited from material safety and product specification sheets of the producers [11–13]. The HMIS rating quantifies the danger in handling the liquid (from 0 - save to 4 - dangerous). The molecular, proton and Carbon densities were computed using this information. The absorption and emission maxima of PXE and LAB are from [10]. Attenuation and scatterings lengths at 430 nm have been experimentally determined in [8, 14, 18, 20].

order to shift the wavelength to a region where the solvent is transparent, one or more organic solutes are commonly added. There are two very promising candidates as wavelength shifters for LENA. First, a mixture of 2,5-diphenyl-oxazole (PPO) and 1,4-bis-(o-methyl-styryl)-benzene (bis-MSB) or 1-phenyl-3-mesityl-2-pyrazoline (PMP). Their properties are summarized in Tab. II [10, 26].

The fluor PMP [27] is a primary solute with a large $Stokes\ shift$ of about 120 nm, resulting in a marginal overlap of the absorption and emission spectra and thus a small self-absorption. The primary fluor PPO has a Stokes shift of $\sim\!60\,\mathrm{nm}$ and is therefore usually used in combination with a secondary fluor, Bis-MSB. It is added in small quantities (mg/ ℓ) to avoid self-absorption at large wavelengths. The PPO absorption spectra significantly overlaps with the emission spectra of both the solvents PXE and LAB. Bis-MSB absorbs where the primary fluor PPO emits and produces a further shift of $\sim\!60\,\mathrm{nm}$.

³ The flash point is the lowest temperature at which a liquid generates sufficient vapor to form a flammable mixture with air. Above this temperature, a spark is sufficient for ignition.

| Solute | PMP | PPO | Bis-MSB |
|--------------------|-------------------|------------------|------------------|
| Chemical formula | $C_{18}H_{20}N_2$ | $C_{15}H_{11}NO$ | $C_{24}H_{22}$ |
| Absorption maximum | $294\mathrm{nm}$ | $303\mathrm{nm}$ | $345\mathrm{nm}$ |
| Emission maximum | $415\mathrm{nm}$ | $365\mathrm{nm}$ | $420\mathrm{nm}$ |

TABLE II: Properties of the fluors PMP (1-phenyl-3-mesityle-2-pyrazolin), PPO (2,5-diphenyl-oxazole) and Bis-MSB (1,4-bis-(o-methylstyryl-benzene). Absorption and emission maxima are taken from [10, 26]

2.3.4 Summary and Outlook

The final choice of a suited liquid-scintillator mixture for the LENA experiment must be made most carefully. Different physics goals put different constraints on the scintillator properties, making the optimization process difficult. All available solutes and solvents cannot be considered independently, but have to be tested in specific mixtures. Studies on possible scintillation mixtures are not yet concluded.

The most promising state-of-the-art mixtures are listed in Tab. III. The solutes under consideration have been LAB and PXE, as solvents PPO, PMP and Bis-MSB have been investigated. As can be seen, the combination of PPO and Bis-MSB provides a good light yield for both solutes LAB and PXE. Due to its high Stokes' shift, taking PMP as solvent makes the use of a secondary fluor needless, however the light yield is reduced distinctly. Recently, also the solvents 2,5-diisopropyl-naphtalene (DIN) and n-paraffin drew attention and first results concerning decay time constant and weight look competitive.

Comparing the fastest decay processes of the different mixtures, one has to take into account both time constant and weight relative to the total light emitted. Obviously, using PMP as fluor, makes the mixture much slower. In the case of PPO and Bis-MSB as fluors, both LAB and PXE show good timing properties. PXE is slightly preferable since it is faster and the weight of the fastest decay is higher, too.

With respect to the scintillation light yields, LAB and PXE show comparable results. However, the light propagation properties of the liquid-scintillator mixture strongly influence the light collection efficiency of the detector. In terms of effective light yield, LAB (attenuation length L of $\sim 20\,\mathrm{m}$) is preferable to PXE ($L=12\,\mathrm{m}$).

2.4 Light detection

The photosensors used for the detection of the scintillation light play an important role for the possible physics yield of LENA: The light detection efficiency affects energy resolution and detection threshold, while the timing influences event reconstruction and particle identification. In the following, we present a review of the most important sensor parameters, focusing on bialkali Photomultiplier Tubes (PMTs)

and the existing possibilities to enhance their performance. The properties of alternative light sensors, Silicon Photomultipliers and Hybrid Phototubes, are shortly addressed.

2.4.1 Photosensor requirements

The crucial parameters of photosensors can be split up in four aspects: sensor performance, environmental properties, availability until start of construction and cost-performance ratio. The most important properties are:

Photo detection efficiency (PDE). The PDE is determined by the quantum efficiency (QE) of the photocathode, the collection efficiency for photoelectrons (pe) as well as backscattering losses of pe at the first dynode. In LENA, the baseline value for PDE is 20 % at 420nm.

Spectral response. The sensitivity of the photosensors must match the spectrum of the scintillation light arriving at the detector walls. A bialkali photocathode is arguably the best choice in case of a PMT as the maximum PDE corresponds well to the effective scintillator emission spectrum.

Optical coverage (OC) denotes the fraction of the detector walls covered with photosensors. Together with the detection efficiency of the PMTs, the OC determines the overall efficiency of light collection. Light-collecting reflective concentrators [33] might be used to increase this area beyond the active area, i.e. the photocathodes. The present design foresees an OC of 30 %. Primarily the energy resolution, but also both time and spatial resolution of LENA will depend on the product of PDE and OC.

Time jitter. The timing uncertainty for single photoelectrons (spe) for individual sensors is vital for the overall timing and position resolution of the detector. For PMTs, it is given by the transit time spread (TTS).

Afterpulses (AP). AP are spurious pulses occurring in correlation to primary pulses. Fast afterpulses appearing within several tens of ns after the primary pulse might impede the resolution of fast double peak structures (e.g. for proton decay, Sect. 6.1). APs induced by ions produced by the initial electron avalanche occur with delays of several 100 ns to µs. These ionic APs affect the veto of cosmogenic backgrounds by lowering the detection efficiency of muoninduced neutrons [34]. Usually, the probability of appearance is quoted as percentage of primary pulses.

Dark count (DC). The number of dark counts (per photosensitive area) has to be low since it affects position and energy resolution by introducing fake hits. In extreme cases, it might cause triggers to random coincidences.

| Solvents | vents Wavelength shifters | | | $n_1 [\%]$ | $\tau_1 [\mathrm{ns}]$ |
|-----------------------------|------------------------------------|-------------------------------------------------|-----------------|-----------------|------------------------|
| | 1^{st} | 2^{nd} | [19] | [28, 29] | [28, 29] |
| PXE + | $2 \mathrm{g}/\ell \mathrm{PMP}$ | - | 79.1 ± 3.1 | 95.9 ± 0.02 | 4.15 ± 0.02 |
| + | $2\mathrm{g}/\ell$ PPO | $+ 20 \mathrm{mg}/\ell \mathrm{Bis\text{-}MSB}$ | 102.0 ± 3.3 | 85.3 ± 1.4 | 2.61 ± 0.05 |
| LAB + | $2\mathrm{g}/\ell~\mathrm{PMP}$ | - | 83.9 ± 3.0 | 85.1 ± 0.9 | 8.53 ± 0.15 |
| + | $2\mathrm{g}/\ell$ PPO | $+ 20 \mathrm{mg}/\ell \mathrm{Bis\text{-}MSB}$ | 99.7 ± 3.2 | 77.7 ± 0.8 | 5.21 ± 0.005 |
| $\overline{\mathrm{DIN}} +$ | $1.5\mathrm{g}/\ell$ PPO | · - | - | 86.2 ± 0.2 | 6.95 ± 0.02 |

TABLE III: Summary of the scintillation properties of different scintillation mixtures. The solvents are PXE and LAB, the dissolved wavelength shifters are PMP and a combination of the fluors PPO and Bis-MSB. The relative light yield Y refers to the mixture of PXE with $2g/\ell$ PPO [14], n_1 and τ_1 are the weight and the decay constant of the fast pulse component, respectively, as measured in a small cylindrical cell of 2.5 cm in diameter and 2 cm in length. Measurements on PXE with PPO show that adding small quantities of the secondary fluor Bis-MSB hardly affects the light yield and fast pulse shape component of the scintillation mixture. The values of the scintillation mixtures LAB + $2g/\ell$ PPO + $20mg/\ell$ Bis-MSB are expectations based on measurements of LAB + $2g/\ell$ PPO [10]. For DIN, the light

| Property | LENA | Borexino | Double Chooz | SNO+ |
|-----------------------------------------|----------------------------|---------------------|-----------------------|-----------------|
| TTS (FWHM) [ns] | 3.0 | 3.1 | a few | <4 |
| Early pulses ^a | <1% | | | < 1.5 % |
| Late pulses a | < 4% | < 4 % | | < 1.5 % |
| QE for $\lambda_{\rm peak}$ | > 21 % | >21 $%$ | > 20 % | |
| $\lambda_{\mathrm{peak}} [\mathrm{nm}]$ | 420 | 420 | 400 | |
| Optical coverage | 30% | 30% | 13.5% | 54% |
| Winston cones | yes | yes | no | yes |
| \rightarrow effective area | $\times 1.75$ | $\times 2.5$ | _ | $\times 1.75$ |
| Dynamic range b | $spe \rightarrow 0.3 pe/e$ | $ m cm^2$ | | |
| Gain PMTs | 3.10^{6} | 1.10^{7} | 1.10^{7} | 1.10^{7} |
| $\mathrm{spe}\;\mathrm{p/V}$ | >2 | > 1.5 | >2 (typ.) | > 1.2 |
| DC per area $[Hz/cm^2]$ | <15 | <62 | | < 25 |
| Ionic AP $(0.2-200 \mu s)^a$ | <5% | $< \! 5\%$ | | < 1.5% |
| Fast AP $(5-100 \text{ns})^a$ | <5% | | | |
| Pressure resistance [bar] | >13 | | | >3 c |
| ²³⁸ U content [g/g] | $< 3.10^{-8}$ | $< 3.10^{-8}$ | $< 1.2 \cdot 10^{-7}$ | |
| 232 Th content [g/g] | $<1.10^{-8}$ | $<1.10^{-8}$ | $<9.10^{-8}$ | |
| $^{\rm nat}K$ content $[g/g]$ | $< 2 \cdot 10^{-5}$ | $< 2 \cdot 10^{-5}$ | $< 2 \cdot 10^{-4}$ | |
| Detector lifetime [yrs] | >30 | | | 10 ^c |

TABLE IV: Overview of the parameter limits for photosensors in LENA and other running or upcoming liquid-scintillator detectors [6, 30–32]. spe: single photoelectron, TTS: transit time spread for spe, QE: quantum efficiency, PDE: photoelectron efficiency, λ_{peak} : peak wavelength of spectral response, pe: photoelectrons, p/V: peak-to-valley ratio, DC: dark count, AP: afterpulses.

Dynamic range. The dynamic range of the response of the whole detector has to extend from low energy events with mostly only a spe per sensor up to events depositing several GeV of energy, corresponding to hundreds of pe for the sensors closest to the event.

yield measurement is presently carried out.

Gain, single electron resolution (SER). The amplification gain must be sufficiently large and the single electron pulse height resolution sufficient (corresponding to a large peak-to-valley ratio) in order to distinguish reliably between noise and spe signals.

Pulse shape, timing effects. Short rise and fall times of the spe voltage pulses, in the order of a few ns, are advantageous for tracking and position reconstruction. Effects shifting the detection time, like early

pulses, prepulses, and to some extent also late pulses, have a detrimental influence on the reconstruction.

Photosensitive area. For a given optical coverage, the granularity of the detector increases with lower sensor areas, improving the spatial resolution of the photon arrival pattern. Moreover, for smaller areas a smaller dynamic range of individual sensors is sufficient.

Environmental properties encompass radioactive purity of the materials used in the sensors, pressure resistance of the sensors placed near the tank bottom, their long-term reliability over 30+ years and susceptibility to magnetic fields. The availability until start of construction will define the candidate

sensor types. To calculate the cost-performance ratio, it is necessary to know all sensor parameters and their effect on detector performance.

Parameter constraints. Minimum requirements for the photosensors to be used in LENA can be formulated based on the experimental experience gathered in the Borexino and Double Chooz experiments, and relying on MC studies carried out for LENA. Tab. IV lists the preliminary limits for LENA in comparison to the requirements of other liquid-scintillator detectors. MC simulations to further refine the values for LENA are ongoing.

2.4.2 Bialkali photomultipliers

A detailed description of the functionality and properties of photomultiplier tubes (PMTs) can be found in [35, 36]. In view of the requirements on photosensors, head-on hemispherical or plano-convex bialkali PMTs with low-background borosilicate glass are presumably the subtype best suited for LENA.

a) Survey of available PMT series

PMTs are the most natural choice of photosensors for LENA, fulfilling all technical requirements (pricing, availability and environmental properties). A comprehensive study to identify the most promising commercially available PMT models is ongoing. Also, the next generation of PMTs featuring high quantum efficiency (HQE) photocathodes are being evaluated. So far, the characterization has been carried out based on three test setups:

Borexino PMT testing facility. This setup at the LNGS was originally used to screen $\sim 2\,300$ PMTs for Borexino [37]. For LENA, it has been used to characterize a selection of PMTs manufactured by Hamamatsu, ranging from 3" to 10" in diameter and featuring regular bialkali photocathodes: R6091 (3"), R6594-ASSY (5"), R5912 (8") and R7081 (10"). Fig. 7 shows the transit time distribution measured for the 8" PMT with this setup: Prepulses and early pulses that potentially compromise the arrival times of the first photons, and therefore position and track reconstruction, as well as late pulses are discernible.

INFN Milano. This test stand is based on a picosecond 405 nm laser (Edinburgh Instruments EPL-405) as light source and an 8-bit 1GHz National Instruments FADC. Here, Hamamtsu PMTs featuring HQE Superbialkali photocathodes (QE \approx 35% at peak wavelengths) have been characterized. PMTs with diameters from 5" to 10" were tested.

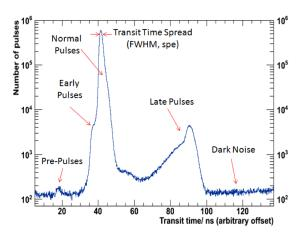


FIG. 7: Pulse timing effects in PMTs. Naming convention as used in Borexino publications. In this example a Hamamatsu R5912 (8") with +1425V applied was measured (threshold 0.2 pe) with the Borexino testing facility. A close description of the various features of the PMT response can be found in [38, 39].

Universität Tübingen. The test stand uses fast LED drivers and both FADCs and standard TDC+ADC read-out. Measurements of TTS and SER were done for 3", 8", 10" and 20" PMTs, including HQE tubes of Hamamatsu R7081 (10"), Photonis XP5301 (3") and XP5312 (3").

TU München A fourth test stand using a modified EPL-405 ps laser and a fast pulsed LED as light sources and a 10-bit 8 GHz Acqiris DC282 FADC is currently being set up.

The results of these measurement are currently being analyzed and will lead to a first preselection of PMT series.

b) Number of PMTs

Currently, the LENA reference design aims at an optical coverage of 30 %. Light concentrators will be used in order to enhance the light collection efficiency. A concentrator increasing the effective collection area by a factor of 1.75 seems realistic, reducing the necessary active photocathode area to 17 %. For 8" PMTs of normal QE, this corresponds to 63 000 pieces. HQE photocathodes could be employed to further reduce this number. The scaling of the necessary number is demonstrated in Tab. V.

In general, the use of smaller-sized PMTs offers some advantages: With smaller diameter, the transit time spread, the requirements on the dynamic range and the rate of ionic afterpulses decrease in general. A higher sensor granularity would be beneficial for position reconstruction and tracking. On the other hand, smaller diameters increase the number of sensors and electronic channels drastically, which favors larger PMTs from the economic point of view. Further simulations of the detector behavior are necessary to determine the dependence of the physics potential on

^a Probability of occurrence per primary pulse

 $^{^{\}rm b}$ Assuming $\times 1.75$ Winston cones; estimate valid for large sensor sizes only

^c In ultrapure water, at a water pressure of 3 bar and exposed to earthquakes from mining activity

| the PMT | diameter | and | to | derive | the | optimum | cost- |
|-----------|------------|-----|----|--------|-----|---------|-------|
| performar | nce ratio. | | | | | | |

| Cathode | Unarmed | Light | HQE-PMTs |
|----------|---------|---------------|------------------------|
| diameter | PMTs | concentrators | $+ { m concentrators}$ |
| 3" | 979 100 | 574 900 | 410 600 |
| 5" | 341900 | 200700 | 143400 |
| 8" | 114600 | 67300 | 48100 |
| 10" | 85500 | 50200 | 35800 |
| 12" | 55900 | 32800 | 23500 |
| 20" | 22400 | 13100 | 9400 |

TABLE V: Total number of PMTs necessary to achieve an OC of $30\,\%$ in the inner detector (ID) and $1.1\,\%$ in the outer detector of LENA (as in Borexino), depending on the photocathode diameter and the use of light concentrators increasing the effective detection area by a factor of 1.75 in the ID. Additionally, the use of HQE photocathodes of $35\,\%$ peak QE (assuming a collection efficiency of $80\,\%$ without photoelectron backscattering losses) can further reduce the number of PMTs, in this case the OC in the ID amounts to $21\,\%$.

2.4.3 Optimization of light detectors

There are various aspects beyond the selection of an optimum PMT that enter the design of the LENA detector instrumentation. In the following, a short overview of these issues is presented.

Winston cones. Compound parabolic concentrators also known as Winston cones are non-imaging light concentrators focusing incident light onto a flat or curved surface [40]. Mounted to a PMT, they increase its effective light collection area (see Fig. 8). The optimum concentrator shape can be constructed mathematically by rotating the tilted positive branch of a parabola around the z-axis. The length of the resulting concentrator determines the area increase ε_A but also the field of view of the PMT: Light incident at larger angles than the cutoff angle θ_c to the z-axis in a first approximation is not collected by the PMT but reflected back into the detector. Winston cones have been widely used in neutrino experiments (Tab. IV).

Assuming a fiducial volume of 11 m radius in LENA (e.g. for solar neutrinos, Sect. 4.3), the optimum value of θ_c is 50° for 8" PMTs, corresponding to $\varepsilon_A = 1.71$. First MC simulations have shown that for equal OC and $\varepsilon_A = 2.0$, the average pe yield decreases only by a few percent. However, the spatial dependence of the pe yield increases substantially. Further studies are required.

HQE photocathodes. A further way of increasing photocollection efficiency is the use of HQE photocathodes. Conventional PMTs feature a peak QE of not more than 25 %. Since a few years, ET Enterprises and Hamamatsu Photonics are commercializing PMTs featuring HQE photocathodes. From Hamamatsu, two new types of HQE cathodes are available, and have



FIG. 8: Winston cone type light concentrator used in Borexino, increasing the effective photon collection area by a factor of 2.5 (courtesy of Borexino).

already been tested in the Milano and Tübingen setups: Super BiAlkali (SBA) photocathodes feature a peak QE of 35%, while Ultra BiAlkali (UBA) cathodes reach a peak QE of up to 43%. SBA cathodes are available for PMTs of up to 10" diameter, while for UBA cathodes the maximum diameter is 2" at the moment. However, 12" SBA PMTs as well as larger UBA PMTs are expected for the next years.

Currently, it is not evident whether HQE PMTs lower the cost per detected pe. The considerably larger price per PMT must be set in relation to the lower amount of cabling and electronic channels needed. Also, performance aspects like the dynamic range per channel or increased afterpulsing probabilities must be taken into account.

Pressure resistance. The pressure tolerance required for PMTs is given by the hydrostatic pressure at the bottom of the tank, depending on the scintillator density. The minimum requirement is a resistance to 9.8 bar for LAB and 11.1 bar for PXE (Sect. 2.3). Another 3 to 4 bar might be necessary to withstand an implosion shock wave as it occurred in Super-Kamiokande. Simulations will be needed to determine precise numbers.

However, the pressure tolerance of available PMTs amounts to only ~ 7 bar. The weak spots of the PMT glass bulbs are located at the sharp curvatures at the PMT neck and base. One option is to increase the thickness of the glass casing, which would increase the weight and the amount of radioactivity introduced by the PMTs, and is deemed to be demanding by manufacturers.

A promising alternative is the use of pressure-withstanding encapsulations housing the PMTs at at-mospheric pressure. A widely used approach in HE neutrino physics are spherical glass bulbs. However, the currently preferred solution is an adaptation of the Borexino Outer Detector PMT encapsulations. Their design consists of a conically shaped metal housing enclosing the PMT body combined with a transpar-

ent window⁵ in front of the photocathode (Fig. 9). This design also allows for an easy integration of the light concentrators and the μ -metal shielding. Design work based on finite element simulations has recently started and will result in a prototype encapsulation for pressure testing.



FIG. 9: Illustration of a LENA PMT encapsulation.

2.4.4 Alternative photosensor types

In spite of the broad range of photosensors currently available or under development, the number of options for use in LENA is fairly limited. Considering the requirements regarding time resolution, availability within the next decade and long-term reliability, only Silicon Photomultipliers and Hybrid Phototubes are promising alternatives to conventional bialkali PMTs. While their performance is mostly superior, it remains uncertain whether the price per photosensitive area is low enough and if their performance is sufficient in all respects.

Silicon Photomultipliers (SiPMs), also known as Multi-Pixel Photon Counters (MPPCs) are arrays of avalanche photo diodes, operated in limited Geiger mode [41]. Typically there are 100–1000 pixels per mm², which are electrically connected in parallel, so the total signal is proportional to the number of cells hit by one or more photons.

SiPMs have several advantages over conventional PMTs: The QE of SiPMs can reach 70 to 80 %, with spectral response very close to the PPO emission spectrum and PDEs over 70 %. spe time resolutions as low as 60 ps have been observed [42], dominated by the jitter of photons being detected in different cells of the array. With gain similar to conventional PMTs (10⁵)

to 10⁶), their SER is much smaller, which allows exact counting of small numbers of photons at temperatures of 10-15°C. Regarding environmental properties, SiPMs are insensitive to magnetic fields, which would allow to magnetize the LENA detector. Furthermore their radioactive contamination can be expected to be extremely low and they are very slim, possibly allowing to reduce the buffer thickness or even omit the buffer, which would permit to increase the target volume substantially or greatly reduce costs. In addition, the pressure tolerance of SiPMs probably is very high. Also, their bias voltage is below 100 V, allowing for a much simpler voltage supply system.

On the other hand, there are several disadvantages: The size of the active area is very small, currently $5 \times$ 5 mm² for the largest commercially available SiPMs. With larger sizes the number of channels decreases and the PDE increases. It is reasonable to assume that $1 \times 1 \text{ cm}^2$ SiPMs will become available in the near future and many SiPMs could be combined into local clusters to save channels. However, if one wants to preserve the photon counting ability, the active area per channel is limited to about $1\,\mathrm{cm}^2$. Another problem is the dark count, which can approach MHz frequencies, disturbing the reconstruction of events and increasing with active area. Also, temperature stabilization is necessary to prevent drifts in gain. Finally, it is not yet clear, whether the price per area will be competitive to PMTs.

Hybrid Phototubes (HPTs). The basic design of HPTs combines a large area hemispherical photocathode for photoelectron conversion, a HV field accelerating these electrons towards a small luminescent screen and a small diameter PMT (1") reading out the scintillation signal. HPTs have been used successfully in the Lake Baikal Neutrino Telescope, featuring the QUASAR-370 of 15" diameter produced in the 1990s [43–45]. However, they are currently out of production.

Compared to conventional PMTs, HPTs would feature a range of advantages: The angular acceptance is 2π , the transit time spread is typically less than 1 ns, prepulses, ionic AP, fast AP and late pulses occur only on very low levels, the DC is very low and the susceptibility to magnetic fields is greatly decreased. However, it is currently unknown, whether the dynamic range of HPTs is sufficient for use in LENA, as per detected photon about 25 pe hit the small PMT. One solution would be to use less dynodes as it was done in the TUNKA Air Cherenkov Array experiment for the QUASAR-370G [45], which on the other hand could affect the discrimination from noise.

2.4.5 Conclusions

The benchmark value for the photon detection efficiency of LENA is 6%, arising from the product of optical coverage (OC=30%) and PMT photo detection efficiency (PDE=20%).

⁵ In the Borexino design, this window is a thin PET foil. In LENA, this window will have to absorb the external pressure, so a more resistive material like acrylic might be used.

Bialkali PMTs currently appear to be the most promising choice for photosensors, basically fulfilling all requirements concerning detection performance and long-term reliability, and low in cost per photoactive area. PMT diameters from 3" to 12" are considered. It is foreseen to equip the PMTs with Winston cones, the factor of area increase ranging from 1.6 to 2, and µ-metal shielding. If available and cost-effective, HQE PMTs might be used to reduce the necessary OC. Furthermore, a pressure-absorbing encapsulation will be necessary to protect the PMTs at the bottom of the detector from implosion.

Based on the interim results of the performance tests, further tests on the most promising series of Hamamatsu Photonics and ET Enterprises will be conducted with larger numbers. This study will also extend to new releases as the 12" PMT by Hamamatsu (R11780) and its upcoming HQE version. The middle-term aim is the development of a prototype optical module consisting of PMT, encapsulation, μ-metal and light concentrator by the end of 2014.

2.5 Read-out electronics

In view of the huge number of photosensors needed for the next generation detector the only solution technically available today are PMTs. With a properly designed read-out electronics, PMTs can guarantee the required time resolution, charge resolution and dynamic range. Two different options for readout electronics are described, one relying on FADC readout of all channels, the other featuring customized ASIC boards inside the detector servicing small arrays of PMTs.

2.5.1 Minimum requirements

The broad and rich physics scope of LENA puts rather severe requirements on electronics and data acquisition. The relevant performance parameters are summarized in Tab. VI. Particularly, the goal to perform both low energy solar neutrino physics (especially pp neutrinos) and high energy beam neutrino physics force a very large dynamic range on the signal amplitude because the system must work both on single photoelectron mode and with very large signals corresponding to several hundreds of photoelectrons per channel. Moreover, a precise determination of the relative time of each PMT hit with sub-ns resolution is necessary for the spatial reconstruction of the events, for the pulse shape analysis and in order to disentangle the different event topologies that are associated to neutral and charged current interactions of electron, muon and tau neutrinos. Zero dead time is a must to avoid the loss of interesting time correlated events, and a very flexible triggering system is highly desirable, taking into account again the very broad scientific scope and the long expected lifetime of the experiment, which may lead to unanticipated physics.

| Parameter | LE | HE |
|--------------------------------|--------------------------|----------------------------|
| Number of channels (8" PMTs) | 45 000 | 45000 |
| Time resolution (pulse on-set) | $<1\mathrm{ns}$ | $<1\mathrm{ns}$ |
| Dynamic range | $0\text{-}30\mathrm{pe}$ | $0 300 \mathrm{pe}$ |
| Dead time per channel | $< 100 \mathrm{ns}$ | FADCs |
| Channel buffer size | ~ 100 | FADCs |
| Number of FADC channels | × | 10000 |
| Sampling rate | × | $500 \mathrm{MS/s}$ |
| Voltage resolution | × | $2 \times 8 \mathrm{bit}$ |
| | | |

TABLE VI: Requirements for the electronic read-out in LENA. The table lists both the minimum requirements for low-energy (LE) neutrino detection and the optimal configuration for high-energy (HE) beam physics.

In the following we describe two very different options for the readout electronics: a full FADC option, and a custom ASIC option. We believe that the first would be preferable, but the second could well meet the basic scientific requirements and be less expensive. For these reasons we include both.

2.5.2 Full FADC readout

The scientific requirements can be met by the use of suitable FADCs with the right pulse height resolution, sampling speed, and the combination of on-board zero suppression, software trigger and careful synchronization of the boards.

At the time of writing (many years before the beginning of data taking) there are several products on the market that basically meet these requirements; 8-bits, 2 GS/s FADC boards are already available, and better products are very close to be. This solution is still quite expensive today, but it is very likely that it will not be at the time when LENA will need it.

The system could work as follows: each PMT should be connected to a simple linear front end that should perform high-voltage decoupling, some amplification and some shaping. The details of this rather standard front end electronics must not be worked out here. It is probably cost-effective to imagine this front end built into a custom chip mounted close to the PMTs. The output signal of this front end should be sent to the FADC. The FADC board will sample it at the correct speed (1 GS/s seems appropriate but 2 GS/s is feasible) with 10-12 bit precision (14 bit is already available and probably more than adequate), and store into a local memory. An on-board fast FPGA will perform the zero suppression, keeping the data only around valid PMT pulses, and storing also the time stamp of the pulse. Data from each pulse will then be stored into another internal memory ready for read-

Each FADC board shares a common distributed clock with all other boards, so that sampling is synchronous throughout the whole detector. The acquisition software will read continually the time stamps (time stamps only at first), perform the triggering

functions and decide whether the 'event' should be read out or not. In case the read-out is needed, a custom designed protocol between the FPGA onboard, the FADC and the readout software will retrieve all samples, and the event will be stored on disk.

This architecture should guarantee the maximum possible information (the fully digitized shape of each PMT pulse for the whole detector in a programmable time window around the event), and zero dead time. Also, the use of the time stamps for triggering should keep the complete data flow to a very reasonable level. This fact is easy to prove: the PMT activity is largely dominated by dark noise; physics events of any kind contribute a much lower amount of data. A typical large PMT has a room temperature dark noise of the order of 1 KHz. Assuming 2 kHz to have some contingency, the expected total activity of LENA is of the order of 10^8 Hz (conservative). This means $400\,\mathrm{Mb/s}$ of time stamps to handle, a very reasonable number. The event triggering rate will be dominated by ¹⁴C and will reach 10⁴ Hz with a few hundreds of PMT hits (again conservative); the expected data flow will be of the order of 100 Mb/s-1 Gb/s, again an easy number to handle.

Sufficient onboard memory is required to buffer the sampled signals and timestamps. By employing commercially available memory aimed at the consumer market, available FADC modules already offer an onboard memory of 512 MB or more per channel at reasonable rates. If assuming a dynamic range of 12 bit and a sampling rate of 2 GHz with a time window of 300 ns saved in the buffer, less than 1 kB of memory is used per trigger. With an average trigger rate of 2 kHz, 250 seconds of live data can be buffered before data loss occurs. Data can be read continuously from the memory while new events are stored at the same time, thus leading to a dead-time free data acquisition. To prevent data loss in the rare cases where the trigger rate can be up to ten times the dark noise for the duration of several seconds (e.g. a galactic Supernova sufficiently near), normally only a fraction of the total buffer size should be used before readout is initiated. A further possibility is to set a programmable threshold for the trigger rate. If it is exceeded for several seconds, the onboard logic will stop to store the full pulse shape to prevent a buffer overflow; instead, it will save only the timestamp and the energy deposition derived by integrating over the sampled pulses. Based on this, complete event reconstruction is still possible, while the memory usage of each trigger is reduced to \sim 12 byte per channel. In this mode, more than 400 seconds of live data could be buffered at a trigger rate of 20 kHz, even if only 100 MB are reserved for this operation mode. So, a FADC-based DAQ would record the essential information even under the extreme conditions of a galactic SN neutrino burst, and should be seriously considered.

It is not crucial here to decide whether the FADC board should be commercial or custom. Most likely,

commercial boards will be cheap enough to be preferable, but this is not a decision for today. It is however important to distribute the FADC boards close to the PMTs, in order to minimize cable length. Data from the FADC chassis will be collected via optical fibers which are of course cheap, simple and reliable. The distance between front end and FADC should be minimized to avoid spurious noise.

This architecture is good both for the main detector and for the muon veto, which of course makes the system simpler.

A final note on dynamic range: Even with a large number of bits, it may be difficult to guarantee a good linearity for the signal range from single to hundreds of photoelectrons. In this case it should be considered as an option to have a front end with doubled output and two different gains. This will increase the number of channels (not all channels must be duplicated) but would guarantee very good performance. A trade-off between cost and performance is mandatory on this point, and a decision must be taken after a full simulation.

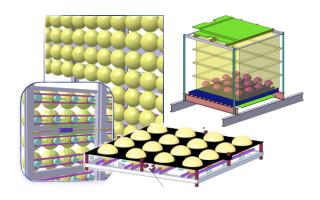


FIG. 10: On the left the demonstrator of the PMm² R&D program that is going to be tested with its electronics system in the MEMPHYNO prototype (right).

2.5.3 Custom ASIC read-out

The coverage of a large area with PMTs at a "low" cost can be met by a readout electronics integrated circuit (called ASIC) for groups of PMTs. The development of such electronics is the aim of a dedicated French R&D program, called PMm² [46]. This R&D program was initially stimulated by the MEMPHYS Water Cherenkov project [47, 48].

PMm² intends to realize a new electronics board dedicated to a grouped acquisition of a matrix of 16 PMTs. Each matrix will have a common board (PARISROC) for the distribution of high voltage and for the signal readout. The circuit under development allows to integrate for each group of PMTs: a high-speed discriminator on the single photoelectron signal,

the digitization of the charge (on a 12-bit ADC) to provide numerical signals, the digitization of time (on a 12-bit TDC) to provide time information, a channel-to-channel gain adjustment and a common high voltage. DAQ system, trigger and mechanical integration of the matrix is currently under development in a joint effort by teams of the Laboratoire de l'Accelerateur Lineare (LAL), the Institut de Physique Nuclèaire in Orsay (IPNO), and the APC Paris.

To test the system with real physical signals, the Water Cherenkov prototype detector MEMPHYNO is presently under construction at the APC Laboratory in Paris [49]. The aim is to install a complete 4×4 array of PMTs and the complete electronics and ac-

quisition readout chain in a cubic water tank of 2 m edge length. A muon hodoscope based on four scintillator planes will provide the trigger for cosmic muons as well as muon track information. Based on this, MEMPHYNO will evaluate the system trigger threshold, the track reconstruction performance in water and the properties of the PMTs. Fig. 10 displays both the PMm² matrix and a conceptional view of MEMPHYNO.

3 Detector performance

The expected performance of the final LENA detector can be extrapolated to a large extent from the currently running large-volume liquid-scintillator detectors, first of all of course Borexino and KamLAND. However, a precise assessment of the accuracy achieved in the reconstruction of neutrino events and background levels present in the detector requires detailed Monte Carlo simulations. The necessary input on the properties of scintillator, PMTs and detector electronics is presented in Sec. 2.

We start out with a set of baseline parameters for the detector components in Sec. 3.1 which are later on implemented in the phenomenological studies of Secs.4-6. The precision of vertex and energy reconstruction is discussed in Sec. 3.2. A special emphasis is given to the reconstruction of extended particle tracks at higher energies in Sec. 3.3, motivated by its importance for long-baseline oscillation physics at GeV energies. A discussion on the backgrounds affecting the neutrino and rare event searches is presented in the corresponding phenomenological sections.

3.1 Baseline parameters

The performance of the LENA detector will depend first of all on the quality of the liquid scintillator used, but also on the granularity of and active area covered by photonsensors as well as the time resolution and dynamic range of the readout electronics. Therefore, all these aspects have to be included in a Monte Carlo simulation of neutrino and background events in the detector. For this purpose, a GEANT4-based framework has been set up for LENA, using the geometry described in Sec. 2 and a set of baseline parameters presented in Tab. VII. Several steps have to be run through in order to obtain the detector response:

Detector environment. Central to the simulation is the definition of the materials and dimensions making up the detector. In accordance with the design presented in Sec. 2, the scintillator volume is fixed to 26 m diameter and 96 m height, surrounded by a mantle of inactive buffer medium with a width of 2 m. While earlier studies presume PXE as solvent, more recent works use LAB as baseline. Corresponding material properties like the number densities of electrons and protons are listed in Tab. I. PMTs are assumed as photo detectors, their photocathode planes located at 14.5 m radius. At 15 m a steel tank of 10 cm separates buffer and outside water volume, adding another 2 m of (active) shielding.

Event vertex. While most event vertices at low energies are rather simple, mostly one charged leptons and at times a γ -quantum or free nucleon in the final state, high-energy neutrino interactions may create additional particles like pions and often break up a Carbon nucleus acting as interaction target. GEANT4

| Parameter | | LAB | PXE | |
|--------------------------------|------------------|-----------|-------|--|
| Target properties | | | | |
| Target height | [m] | 96.0 | | |
| Target radius | [m] | 13 | 3.0 | |
| PMT radial distance | [m] | 14 | 1.5 | |
| Mass | [kt] | 43.8 | 50.3 | |
| Number of electrons | $[10^{34}]$ | 1.5 | 2.6 | |
| Number of free protons | $[10^{33}]$ | 3.1 | 2.4 | |
| Number of C nuclei | $[10^{33}]$ | 2.0 | 2.1 | |
| Light emission | | | | |
| Light yield | | $10^{4}/$ | MeV | |
| Birks coefficient k_B : [mm] | $/\mathrm{MeV}]$ | | | |
| - electrons | | 0. | 15 | |
| - protons | | 0. | 12 | |
| - α -particles | | 0.107 | | |
| Fluorescence time profile | | | | |
| Time constant τ_1 | [ns] | 4 | .6 | |
| Time constant τ_2 | [ns] | _ | 8 | |
| Time constant τ_3 | [ns] | 15 | 56 | |
| Weight N_1 (e-like event) | | 0. | 71 | |
| Weight N_2 | | 0. | 22 | |
| Weight N_3 | | 0. | 07 | |
| Light propagation | | | | |
| Attenuation length | [m] | 1 | 1 | |
| Absorption length | [m] | 2 | 0 | |
| Abs./Reemission length | [m] | 6 | 0 | |
| Rayleigh scat. length | [m] | 4 | .0 | |
| Light detection | | | | |
| Optical coverage | | 0 | .3 | |
| Quantum efficiency | | 0 | .2 | |
| Time jitter (tts) | [ns] | _ | .0 | |
| Mean photoelectron yield | | 240 pe | e/MeV | |
| | | | | |

TABLE VII: Baseline parameters of the detector performance entering the LENA simulation. For target masses and interaction center densities, values are given separately for LAB and PXE.

is well suited to follow the path of these particles in the target volume, creating a realistic picture of the energy deposition inside the scintillator.

Light emission. The number of photons produced per energy deposit, i.e. the light yield of the scintillator, corresponds to roughly $Y_p \approx 10^4$ photons per MeV. The exact value may vary by the order of 10 % depending on the scintillator solvent and fluor concentrations (cf. Tab. III). Moreover, there is a strong dependence of the light output on the $\mathrm{d}E/\mathrm{d}x$ of the ionizing particle, resulting in a quenching for heavy particles (protons, α) compared to light ones (electrons). This effect is taken into account by the Birks' formalism, using $k_B = 0.01\,\mathrm{cm/MeV}$ [].

Emission profile. the light is not emitted instantaneously, but following a time profile described by a superposition of exponential decays. The simulation uses

a description based on three components, which are close to the ones of the favored LAB+PPO+bisMSB cocktail. Timing properties depend mostly on the fast fluorescence time τ_1 . The relative weight of these components depends on the ionizing particle, protons and α 's featuring enhanced secondary components compared to electrons.

Light propagation. While the scintillation light is produced in a relatively broad span of wavelengths that is defined by the emission spectrum of the secondary fluor bisMSB, an effective description of the light transport through the liquid can assume that the light is shifted to the wavelength range around 430 m. As the scintillator transparency increases strongly with wavelength, most of the light is transmitted and detected towards the long-wavelength part of emission spectrum and PMT sensitivity. Photon absorption, reemission as well as Rayleigh scattering are reproduced by the code. The corresponding parameters are chosen conservatively at the lower end of the expectation for LAB, which is also a good approximation for the case of PXE.

Light detection. The baseline design for LENA assumes a photocoverage of 30% and a photosensitivity of 20%. In many cases, it is sufficient to reduces the light yield to 6% and count all photons reaching the detector walls as detected. However, the baseline scenario assumes 13,000 unarmed 20"-PMTs evenly distributed over the inner surface. This choice can be regarded as conservative, as a greater number of smaller PMTs resulting in the same photocoverage will only increase the granularity and resolution for photon arrival times. Other configurations like, e.g., 8"-PMTs equipped with light concentrators) can be implemented, taking also the limited photon acceptance angle into account. Arrival times of individual photons are smeared by a Gaussian of 1 ns width (1σ) , corresponding to the PMT specifications presented in Sec. 2.4.

Electronic readout. Up to know, the effects of electronics are described only coarsely. However, a baseline design comparable to the one of Borexino is often applied, featuring a time resolution better than the PMT time jitter for the arrival time of the first photon per channel and integrating the number of all subsequent photons in the same channel to provide an integral charge. For the moment, a similar scheme is used for most of the simulations aiming at particle track reconstruction at sub-GeV energies. However, studies using the equivalent of a FADC recording each individual channel are also on-going (Sec. 2.5).

Based on this chain, the photoelectron (pe) yield per deposited energy, $Y_{pe}(\mathbf{r})$ can be obtained as a function of the vertex position inside the target volume. Unlike current spherical detectors were the light yield is approximately uniform over the whole detection volume, a significant dependence is expected for LENA

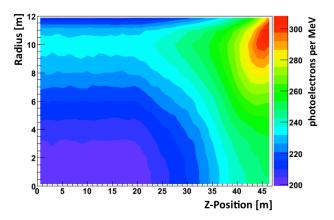


FIG. 11: Map of the photoelectron yield $Y_{pe}(\mathbf{r})$ that features a considerable dependence on the radial and z-positions of the event vertex.

mainly because of the larger detector dimensions and the cylindrical shape. Fig. 11 shows Y_{pe} in the height-radius plane for one fourth of the detector. For the baseline values shown in Tab. VII, the mean value for uniformly distributed events is $\langle Y_{pe} \rangle = 238 \, \mathrm{pe/MeV}$.

This conservative value will be significantly exceeded if the liquids prove to be more transparent. For an attenuation length of 15 m, well within the range feasible for LAB, the mean yield increases to $\langle Y_{pe} \rangle = 340 \, \mathrm{pe/MeV}$. Yields as large as 450 pe/MeV might be obtained in optimistic scenarios, almost equalling the pe yield achieved in Borexino.

3.2 Low-energy vertex reconstruction

The reconstruction of the primary vertex position as well as the reconstruction of the event time and the visible energy⁶ of low energy events is a prerequisite for all further analysis.

Accounting for the spacial and time resolution of LENA, events with visible energies below 10 MeV can be considered as point-like in space-time. Hence, they are described by a set of five coordinates

$$\boldsymbol{X} = (\boldsymbol{r}, t_0, T)$$

where r is the position of the event, t_0 is the time when the event occurred and T is the visible energy. These parameters are determined by a negative logarithmic likelihood fit to the hit times of the first photons as well as the number of photons detected on each PMT.

The main fit is seeded by a series of previous analysis steps. First, as an estimate for r, the charge barycenter r_b is determined by an approximate fit to

⁶ The visible energy of a particle in the scintillator is defined as the energy an electron has to deposit in the scintillator to create the same number of photons.

the integrated number of photoelectrons collected on each PMT. Using r_b as input, the distribution of TOF-corrected first-photon arrival times is used to gain a seed for t_0 . Finally, an approximate value for T is obtained from the total charge seen in the detector, taking into account the spatial inhomogeneity of the photoelectron yield.

The probability density function (PDF) used in the main fit considers the time resolution and the finite dimensions of the PMTs, the expected dark count rate, the fluorescence times of the scintillator as well as absorption and scattering in the scintillator. Currently, the PDF assumes LENA to be a cylinder of infinite height. Hence it does not describe events close to the lid/bottom of the detector correctly.

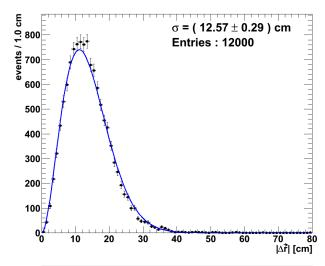
The fit based reconstruction has been tested with several datasets of point like events generated with the LENA Monte-Carlo simulation [50]. It produces stable fit results without significant systematic shifts for $|z| < 25\,\mathrm{m}$ and $T \in [200\,\mathrm{keV}, 10\,\mathrm{MeV}]$. To speed up the simulation as well as the reconstruction, 20" PMTs (without Winston cones) have been used throughout the study. PMT resolution is included by a Gaussian transit time spread of 1ns (1σ) , dark noise is neglected.

Figure 12 shows the results for 12 000 electron events of 1 MeV, distributed randomly in the detection volume ($|z| < 25\,\mathrm{m}$). As LENA has a cylindrical shape, the resolution in z-direction, $\sigma_z = (9.99 \pm 0.05)$ cm, differs from the resolution in x- and y-direction, $\sigma_{x,y} = (8.25 \pm 0.05)$ cm. Furthermore, as no Winston cones are used in the simulation, the photoelectron yield increases with rising radii. Hence, the resolution at the border of the active volume is better than the resolution in the center of the detector. The difference is of order 20% at $T=1\,\mathrm{MeV}$.

Averaged over the whole detector, the number of detected photoelectrons is $N_{pe}=220$ at 1 MeV. The resulting energy resolution follows the expected behavior of $(\Delta E/E)=(N_{pe})^{-1/2}$. Also the spatial resolution improves with energy, but the energy dependence is more complicated.

At low energies, the dark noise of the PMTs has a degrading influence on the vertex reconstruction. For an integral dark rate of 45 kHz (roughly 4 kHz per PMT), the resolution is decreased on the percent level. While this effect plays almost no role above 1 MeV, it becomes much more prominent at lower energies, reaching approximately 30 % for electron events of 200 keV deposited in the center of the detection volume.

In the final experiment, the ambiguities of position and energy reconstruction will be resolved by a calibration campaign based on radioactive sources. Similar campaigns have been conducted in both KamLAND and Borexino detectors (e.g. [51]). The point reconstruction in liquid scintillators has proven to be a very powerful tool in analyses. The future development of the presented algorithm will be focused on including events close to the lid and the bottom of the detector.



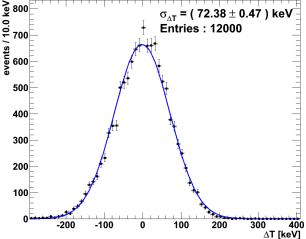


FIG. 12: Overall performance of the vertex reconstruction at 1 MeV: The distance of the reconstructed to the true event position is shown in the upper histogram. The lower panel shows the deviation of the reconstructed energy. Both distributions are fitted with the appropriate functions, the resulting resolutions are indicated in the corresponding panels. The simulated events were randomly distributed in a slice of the active volume with $|z| < 25 \,\mathrm{m}$, the effects of dark noise are neglected.

3.3 GeV event reconstruction

The reconstruction of particle momenta is a prerequisite for the analysis of atmospheric and accelerator neutrinos. It was realized only recently that liquid scintillator detectors — opposed to general opinion — feature this capability, provided the particle track length exceeds several tens of centimeters. This section reflects the state-of-the-art of Monte Carlo simulations that investigate energy and angular resolution both for single and multiple-particle events.

3.3.1 Introduction

The analyses of beam and atmospheric neutrinos require a neutrino detector to be capable of reconstruct-

ing both energy and momentum of the incoming neutrino. Depending on the exact task, it may also be necessary to identify the flavor (or antiflavor). At higher energies, charged current interactions will excite resonances and start to scatter inelastically, creating not only a lepton but also pions and heavier hadrons in the end state. Moreover, background signals due to beam contaminations or flavor-insensitive neutral current interactions must be identified and rejected. Detectors that fulfill these requirements are usually highly segmented or feature excellent tracking capabilities (like liquid argon time projection chambers).

However, at energies not exceeding a few GeV, event vertices and backgrounds are less complex, and low-energy neutrino experiments become viable candidates for a far detector. This is most impressively demonstrated by the Super-Kamiokande experiment, that found neutrino oscillations both by analyzing atmospheric neutrinos and the K2K neutrino beam, and is currently serving as far detector in the T2K beam experiment searching for θ_{13} [52–54].

At first glance, it seems unlikely that unsegmented liquid-scintillator detectors might be used in the same way: An imminent feature of water Cherenkov detector is the directional information coded in the orientation of the Cherenkov cone. Using this information is possible even for particles close to the Cherenkov threshold. Opposed to that, scintillation light emitted by low-energy events is distributed isotropically, bearing no directional information at all for the quasi-pointlike events.

However, high-energy particles deposit their energy over macroscopic distances. In liquid scintillator, they will create a track of ionization extending for tens of cm or even meters, leading to a distortion of the spheric light front emerging from the track. As illustrated in Fig. 13, the superposition of spherical light waves emitted along the particle track creates a light front which resembles the Cherenkov light cone, adding a spherical backward running front to the v-shaped forward front.

The possibility to exploit the inherent directionality has been neglected for a long time, as the deformation of the light front is too small for low-energy neutrinos. Only in the rejection of cosmic background, namely in the muon track reconstruction algorithms of Kam-LAND and Borexino, the arrival time patterns projected by the light front on the PMTs are exploited [34, 55]. Based on this, the orientation of the track can be reconstructed with an astounding accuracy: The Borexino track reconstruction achieves an angular resolution of 3° for muons crossing the scintillator volume [34].

Only recently, the basic possibility to reconstruct the track direction by exploiting the peculiar shape of this light front has been brought to attention [56, 57]: Since then, tracking algorithms based on the Monte Carlo simulations of GeV neutrino events have confirmed the basic notion that energy and momen-

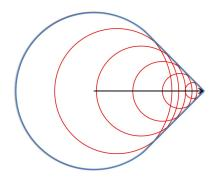


FIG. 13: Construction of the first photon surface (blue) by superposition of spherical waves (red) created by a particle transversing the scintillator (black)

tum of the end-state particles and finally of the incident neutrino can be resolved. Moreover, the studies demonstrated that the accuracy of the reconstruction could in principle exceed the performance of water Cherenkov detectors due to the much larger light yield.

In the following, two different approaches to the reconstruction of GeV neutrino events in LENA are presented: The first one is a GEANT4-based evaluation of tracking single electrons and muons at sub-GeV energies, the second investigates the possibility to resolve more complex interaction vertices in the $1-5\,\mathrm{GeV}$ range, based on a specifically written prototype code [57].

3.3.2 Tracking in the sub-GeV range

The reconstruction of a particle track must rely on the projection of the Fermat surface depicted in Fig. 13 on the surface composed by the PMTs mounted to the detector walls. As a start point, the patterns of first photon arrival times and integrated charge per PMT can be exploited.

Fig. 14 shows an example for a single particle track: A 500 MeV muon traveling from the center of the detector towards the wall. The event was created using a Geant4 based simulation of the LENA detector. Depicted in figure 14a) is the charge distribution which features only a slight asymmetry due to the displacement of the track's center of charge with respect to the symmetry axis of the detector. Nevertheless, the charge signal of the PMTs can be used to obtain the track's barycenter. This allows removing most of the dependence of the photon arrival times on the track position by a time of flight (TOF) correction with respect to the barycenter. resulting distribution is depicted in figure 14b). Only the first 11 ns (from -8 ns to +3 ns of TOF corrected hit time) are shown to enhance clarity. The observed distribution is clearly anisotropic and can be used to get a rough estimate on the track direction.

A more precise reconstruction of the track is

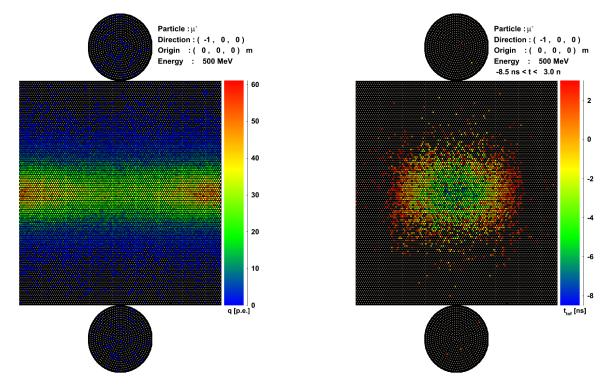


FIG. 14: A 500 MeV muon in LENA. On the left, the color coded information is the charge seen by each PMT, while the hit time of the first photon at each PMT is shown on the right, applying a time of flight correction with respect to the charge barycenter of the track.

achieved by determining the track parameters using a negative logarithmic likelihood fit to the integrated charge and the first hit times of each PMT. This is done employing the continuous slowing down approximation i.e. neglecting any kind of statistical fluctuations of the track. The number of parameters required to characterize a track is therefore reduced to seven: The kinetic energy of the particle, the start point of the track, the track direction and the time when the particle was created.

Fig. 15 shows the results for single 300 MeV muons traveling from the center of the detector towards the wall. The resolution obtained for the start point of the track is in the order of a few centimeters and the start time of the event can be determined with subnanosecond accuracy. The obtained angular resolution is in the order of a few degrees. The results obtained for electrons are in the same order of magnitude but tend to be slightly worse compared to muons due to the higher statistical fluctuations of electron tracks.

Track reconstruction yields useful results for kinetic energies down to $100\text{-}200\,\mathrm{MeV}$ for single muons and down to $\sim\!250\,\mathrm{MeV}$ for single electrons. The performance for muons at energies of order $100\,\mathrm{MeV}$ is limited as muons are no longer minimum ionizing which leads to very short track lengths of a few ten centimeters. The low energy limit for electrons on the other hand is due to the increasing statistical deviations of the track from the straight line.

Quasielastic CC ν_{μ} -events can be reliably distin-

guished from quasielastic ν_e -events, by tagging the decay of the muon produced in the former case. As the spectrum of the Michel electrons exceeds the energies of background processes, most notably the energies released due to neutron capture on hydrogen or carbon, a cut on the visible energy of the muon decay efficiently eliminates background processes mimicking a muon decay. This principle has been verified by simulating 7600 quasielastic ν_e interactions. As non of these events was wrongly assigned a ν_{μ} -event, the probability to wrongly identify a quasielastic ν_e -event as a ν_{μ} event is smaller than $4 \cdot 10^{-4}$ at 95% C.L.. At the same time, the efficiency is roughly 70%. This method to reject background is of course insufficient for inelastic interactions where pions are produced. These events, though suppressed at beta-beam energies, require further studies to devise a reliable discimination.

3.3.3 Tracking in the 1-5 GeV range

Here we consider a charged current (CC) neutrino event producing a charged lepton. In the lower part of this energy range the scattering is usually quasielastic, but at higher energies single and multi-pion events dominate. Typically a recoil nucleon is emitted but intranuclear collisions and excitations may absorb energy and momentum.

The reconstruction of the 1–5 GeV event is done with a prototype code that tries to find the test event giving the best fit with the recorded PMT data of the "true" event. The code simulates the scintillation light

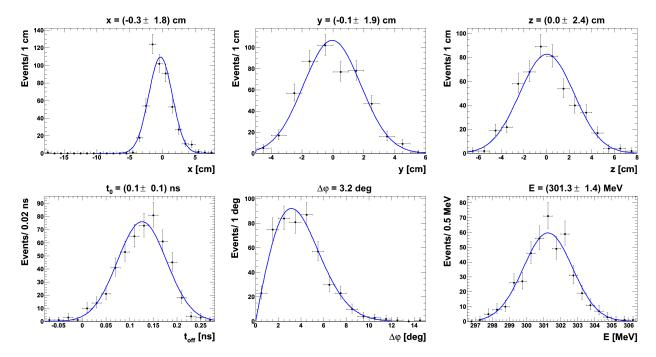


FIG. 15: Results obtained by reconstructing 300 MeV muons created in the center of the detector and traveling in negative x direction (500 events). The upper row shows the results for the start point of the track, the lower row shows the reconstructed start time (left), the angular deviation of the reconstructed track from the Monte Carlo truth (center) and the kinetic energy of the muon (right).

emission from all the secondary particles but no tertiary particles nor nuclear physics.

We found that the single lepton tracks can be reconstructed very well. Also 2 sufficiently long (> $\mathcal{O}(50\,\mathrm{cm})$) angularly separated tracks can be distinguished easily. Events consisting of 3 tracks can be reconstructed if the tracks are clear, long (> $\mathcal{O}(1\,\mathrm{m})$) and well separated, though tracks of a few 10 cm in length remain unseen. Almost parallel tracks are always hardest to distinguish.

Events with 4–5 tracks are very challenging, and can be reliably reconstructed only in special cases, like well-separated tracks longer than a meter, with additional signals from particle decays. The lepton track itself can be distinguished in almost every case.

For the studied energy range from 1 to 5 GeV, the identification of the lepton flavor shows no ambiguities. No misidentification occurred throughout the testing for straight leptons with any number of secondary particles. The muon and electron signals are very different and there is no way to confuse clear lepton tracks at GeV energies unless there are some rare tertiary processes. Also the statistical fluctuations in photon emission or detection cannot cause such errors with any reasonable probability.

The position of the interaction vertex can be defined within a few centimeters for most event categories. The length of the longest track (muon) can be measured at $\mathcal{O}(10~\mathrm{cm})$ accuracy or even better. The length scale of the electron shower is found at lower accuracy.

The angular resolution for a long muon track is better than one degree. For electron showers it is a few degrees. For the additional tracks (proton, pions, gammas) the angular resolution is weaker, typically some tens of degrees at one meter track lengths, while for tracks shorter than $\mathcal{O}(50~\text{cm})$ the directions remain undefined.

Successive studies point to $\mathcal{O}(1\%)$ deviations between the energies of the reconstructed and the true events. However, the error varies remarkably with different event topologies and the error distribution seems to be far from Gaussian.

For most applications we may assume 5% energy resolution throughout the regime from 1 to 5 GeV. This value includes already the nuclear physics uncertainties of 1--2%. For events where the neutrino direction is known — i.e. known neutrino beams — additional kinematical information is available to improve the energy resolution.

The recognition of neutral current background ($\nu + X \rightarrow \nu + X^* + \pi$) has not been fully demonstrated. It is evident that a substantial fraction of neutral current events could be confused with ν_e elastic scattering events ($\pi^0 \rightarrow \gamma \gamma$ as ν_e , π^- as ν_μ).

The high-energy performance depends primarily on the time resolution of the detector. This suggest to use a fast scintillator with short fluorescence times, and phototubes of low time jitter. Multi-particle tracking will also profit from pulse shape information for individual channels, suggesting the use of FADCs for recording the signals of individual PMTs or PMT ar-

rays (Sec. 2.5. This is particularly important for event recognition and background rejection.

3.3.4 Conclusions

Based on the algorithms presented above, energy and momentum reconstruction for GeV neutrinos in LENA seem well feasible. However, several other aspects must be investigated to obtain a definite result on the final sensitivity of LENA for a long-baseline

experiment. The imminent next step is for sure the investigation of neutral current and charged-current pion backgrounds. Nevertheless, the idea of determining the direction of a particle track at degree accuracy in liquid scintillator would have seemed outrageous even a few years ago, let alone the reconstruction of multiparticle vertixes. Once again, the versatility of the liquid scintillation technique has been demonstrated.

4 Astrophysical neutrino sources

LENA's core science program is in the low-energy range with neutrino energies up to a few tens of MeV. Most of the relevant sources are based on nuclear reactions defining this energy scale, in particular the Sun, Earth, and power reactors. The same energy range is covered by the quasi-thermal emission of neutrinos by collapsing stars. The science goals reach from a better understanding of astrophysical sources and the Earth to the investigation of neutrino properties based on flavor oscillations. We begin with neutrinos emitted from extraterrestrial sources: Core-collapse supernovae (SNe) create intense bursts of neutrinos, and in particular the next galactic SN will provide more than ten thousand neutrino interactions in LENA (Sec. 4.1). In addition, the detector will be sensitive to the faint signal generated by the diffuse flux from all past SNe (Sec. 4.2). Also neutrinos from thermonuclear fusion reactions within the Sun will provide a high-statistics signal (Sec. 4.3). Finally, the annihilation signature of dark-matter particles is studied in Sec. 4.4.

4.1 Galactic Supernova neutrinos

Measuring neutrinos from the next galactic supernova (SN) is at the frontier of low-energy neutrino physics and astrophysics. LENA provides a high-statistics neutrino signal—roughly twice that of Super-Kamiokande—that can confirm, refute or extend the standard paradigm of stellar core collapse and determine detailed neutrino "light curves" and spectra. Additionally, LENA's superior energy resolution and various flavor-sensitive detection channels are particularly advantageous for identifying flavor oscillation effects that are sensitive to the unknown mixing angle θ_{13} and the neutrino mass hierarchy.

4.1.1 Basic picture

Core-collapse SNe are the spectacular outcome of the violent deaths of massive stars, including the spectral types II, Ib and Ic [58, 59]. The early universe aside, it is only here that neutrinos do not stream freely in spite of their weak interactions and actually dominate the dynamics and energetics. The basic picture of core collapse is supported by the neutrino observation from SN 1987A [60–65]. This historical measurement and the early solar neutrino observations remain the only astrophysical sources detected in neutrinos. A high-statistics neutrino observation of stellar core collapse is at the frontier of low-energy neutrino astronomy, providing an unprecedented wealth of astrophysical and particle-physics information [66–70].

A core collapse anywhere in the Milky Way and its satellites (such as the Magellanic Clouds) provides a detailed neutrino light curve and spectrum. The distance distribution is rather broad with an average of around 10 kpc [71]. At this distance, a SN produces

around 10^4 events in LENA from the dominant inverse beta decay reaction $\bar{\nu}_e + p \rightarrow n + e^+$. Many existing and near-future detectors will pick up tens to hundreds of events [72, 73], whereas statistics comparable to LENA is provided only by Super-Kamiokande. Moreover, the high-energy neutrino telescope IceCube at the South Pole will register roughly 10^6 uncorrelated Cherenkov photons in excess of background, providing superior sensitivity to fast signal variations that are suggested by recent multi-dimensional simulations [74–76].

Galactic SNe occur a few times per century as implied by SN statistics of external galaxies [77–79], the historical record [80, 81], and the galactic abundance of the unstable isotope ²⁶Al measured with the INTE-GRAL gamma-ray observatory [82]. The low-energy neutrino sky has been systematically watched since 30 June 1980 when the Baksan Scintillator Telescope took up operation. Only SN 1987A was detected over thirty years, beginning to provide non-trivial constraints on hypothetical "invisible" core-collapse phenomena [83]. Still, the neutrinos from about a thousand galactic SNe are on their way and observing one of them is a once-in-a-lifetime opportunity.

Readiness for a galactic SN burst is an essential detector capability. Reaching Andromeda (M31) and Triangulum (M33) at 750 kpc, the next large galaxies in the local group, requires megaton-class detectors for tens of events. Multi-megaton detectors would detect a few neutrinos from SNe out to a few Mpc [84]. One could systematically build up an average SN neutrino spectrum, but such a project is for the more distant future. On a shorter term, another realistic opportunity to detect SN neutrinos is the diffuse SN neutrino background (DSNB) from all past SNe (Sec. 4.2).

LENA has about twice the signal statistics of the Super-Kamiokande water Cherenkov detector. More importantly, it has superior energy resolution, a lower threshold, and distinguishes inverse beta decay from other channels by recognizing the final-state neutrons. (Dissolved gadolinium in water Cherenkov detectors [85], currently studied in the EGADS project at Super-Kamiokande [86], will also provide neutron tagging.) LENA's excellent energy resolution is a huge advantage for recognizing Earth effects in SN neutrino flavor oscillations (Sec. 4.1.6). Moreover, LENA is complementary to water Cherenkov detectors by including ¹²C as a target nucleus and by sensitivity to elastic scattering on free protons [87].

An increased neutron rate in LENA can signify neutrino emission by thermal processes in the progenitor during its last weeks of pre-SN evolution [88]. While this effect requires the star to be close, the red supergiant Betelgeuse at about 200 pc [89] is a possible candidate. The neutrino burst after collapse would trigger about 10^7 events in LENA. The data acquisition system must be able to handle such a case without being blinded by neutrinos.

4.1.2 Supernova astrophysics

Supernovae and the related, though much rarer, long cosmic gamma-ray bursts are the strongest astrophysical sources of low-energy neutrinos. These corecollapse events are the final stages of the evolution of massive stars and as such play a central role in stellar and nuclear astrophysics [90]. Besides being the birth sites of neutron stars and stellar-mass black holes, they are probably the origin of about half of the chemical elements heavier than iron.

While the basic concept of stellar core collapse and neutron-star formation was confirmed by the historical measurement of neutrinos from SN 1987A, our understanding of the detailed processes driving the core's evolution and ultimately causing the SN blast remains incomplete and has little empirical underpinning [59]. Observations of the bright electromagnetic spectacle that accompanies stellar death provide only indirect information about the initiating mechanism: the center of the explosion is obscured by several solar masses of intransparent, gaseous ejecta.

The current theory of stellar explosions strongly relies on numerical modeling that requires empirical support. While the produced heavy elements somewhat probe the conditions around the origin of the explosion, only neutrinos and gravitational waves can escape directly from the densest regions and thus are unique messengers from the very center. Their time-dependent signal features carry detailed and complementary information of the evolving thermodynamical state and of the dynamical motions in the compact remnant assembling at the heart of the dying star.

Neutrino measurements from a galactic SN together with the detection of a gravitational-wave burst will trigger a breakthrough in our understanding of some of the most important questions in stellar astrophysics: What are the conditions in collapsing cores of massive stars? Is there a significant amount of rotation? Do magnetic fields play an important role? How can massive stars succeed to reverse their catastrophic infall to a powerful explosion? What are the properties of hot nuclear matter? What are the mass, radius, and binding energy of the newly-formed neutron star? Does the compact remnant undergo a phase transition to a more compressed quark-matter state or even collapse to a black hole? Are SN explosions and newborn neutron stars the long-sought formation sites of the heaviest neutron-rich elements that are made by the rapid-neutron capture process (r-process)?

4.1.3 Expected neutrino signal

In spite of many open questions, today's numerical SN models may well provide a reasonable first guess of the signal characteristics. Spherically symmetric simulations have recently provided robust explosions for small progenitor masses of 8–10 M_{\odot} , the class of electron-capture SNe (or O-Mg-Ne-core SNe) [92–97]. For more massive stars, leading to the conventional

iron-core SNe, strong deviations from spherical symmetry caused by large-scale convection and the standing accretion shock instability (SASI) are probably important, but full-fledged 3D simulations with sufficiently sophisticated neutrino transport are only beginning to come into reach.

The expected neutrino signal consists of three main phases (Fig. 16), testing different aspects of SN theory and neutrino flavor oscillations.

- 1. Few tens of ms after bounce: Shock break-out and deleptonization of the outer core layers, emission of the "prompt ν_e burst." Emission of other flavors only begins and that of $\bar{\nu}_e$ is at first suppressed. Largely independent of progenitor mass and equation of state [98].
- 2. Accretion phase, few tens to several hundred ms, depending on progenitor mass and other parameters. Shock stalls at 100–200 km, neutrino emission is powered by infalling material. Fluxes of ν_e and $\bar{\nu}_e$ much larger (a factor of two is not unrealistic) than those of the other flavors. Pronounced hierarchy $\langle E_{\nu_e} \rangle < \langle E_{\bar{\nu}_e} \rangle < \langle E_{\nu_x} \rangle$ with ν_x representing any of $\nu_{\mu,\tau}$ and $\bar{\nu}_{\mu,\tau}$. Large-scale convection and SASI mode build up, leading to strong time variation of the neutrino signal.
- 3. Cooling phase, up to 10–20 s. Neutrino flux powered by cooling of the deep core on a diffusion time scale. Approximate luminosity equipartition between all species and only a mild $\langle E_{\bar{\nu}_e} \rangle / \langle E_{\nu_x} \rangle$ hierarchy. Larger ν_e number flux due to de-leptonization.

Of course, completely different signatures can arise if new phenomena occur. Examples are a late time QCD phase transition or black hole formation.

A broad range of possible spectral properties of the neutrino signal have been considered in the literature, but until recently the only numerical model of multiflavor SN neutrino emission from bounce to long-term cooling was provided by the Livermore group [99]. It is only during the past year that their pioneering work has been superseded by modern long-term simulations. For the first time hydrodynamic simulations coupled with modern neutrino Boltzmann solvers in 1D have been carried all the way to proto-neutron star cooling. The Basel group has evolved progenitors with different masses up to 10 s after bounce [91]. The Garching group has published a similar simulation for an electron-capture SN [93].

The emerging picture suggests smaller average energies than often assumed and much less pronounced spectral hierarchies, particularly during the cooling phase. Time-integrated values in the range $\langle E_{\bar{\nu}_e} \rangle = 12-14$ MeV, and somewhat larger for $\nu_{\mu,\tau}$, look reasonable and are in agreement with the SN 1987A observations and with analytic [100] and Monte-Carlo studies of neutrino transport [101]. We use such relatively modest energies to gauge our expectations for

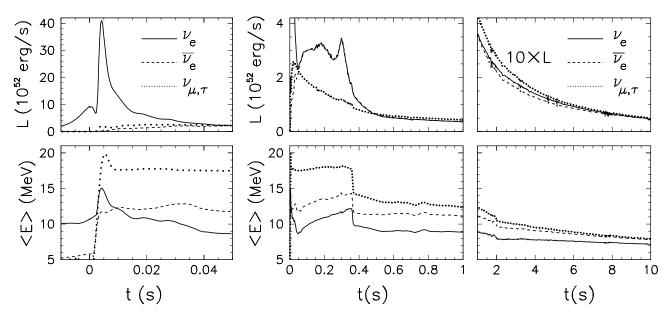


FIG. 16: Neutrino signal of a core-collapse SN for a $10.8\,M_\odot$ progenitor according to a numerical simulation of the Basel group [91]. All quantities are in the laboratory frame of a distant observer. In this spherically symmetric simulation the explosion was triggered artificially by implementing enhanced neutrino energy deposition. *Left*: Prompt neutrino burst. *Middle*: Accretion phase. *Right*: Cooling phase.

LENA. Of course, it is the very purpose of SN neutrino observations to measure the neutrino flux characteristics independently of theoretical predictions and it remains quite possible that typical SNe produce much larger or very different signals. Moreover, one expects large variations between different SNe, depending for example on different rates and amounts of accretion.

4.1.4 Detection channels in LENA

The purpose of a high-statistics SN neutrino observation is to measure time-dependent features. However, a first impression of the detector capabilities is gained from integrated detection rates. Detailed spectral studies will be important and so we assume a range of different source characteristics. To this end we treat the SN schematically as a black-body source for all neutrino species. We assume a total emitted energy of $E_{\rm tot}=3\times10^{53}$ erg, equipartitioned among all neutrino species, and Maxwell-Boltzmann spectra with $\langle E_{\nu} \rangle=12,\,14$ and 16 MeV. Of course, in a realistic SN one expects flavor-dependent differences that will be used, for example, to search for flavor oscillations

LENA's golden detection channel is inverse beta decay $\bar{\nu}_e + p \rightarrow n + e^+$. The produced neutron thermalizes and wanders in the detector until it is captured by a proton, $n+p \rightarrow d+\gamma$ (2.2 MeV) after an average time of ~250 µs. The large homogeneous detection volume ensures efficient neutron capture and γ detection. Therefore, these events are tagged by the delayed coincidence between the prompt positron and the γ -ray from neutron capture.

Three charged-current (CC) reactions measure ν_e

and $\bar{\nu}_e$ fluxes and spectra while three neutral-current (NC) processes, sensitive to all flavors, give information on the total flux. Typical event rates for a generic SN at a distance of 10 kpc are reported in Table VIII for our representative cases of $\langle E_{\nu} \rangle$. A LAB-based scintillator and a fiducial mass of 44 kt is assumed, providing about 3.3×10^{33} protons. The ¹²C reactions have a high kinematical threshold (E > 15 MeV). The resulting steep energy dependence in principle provides information on the neutrino spectra.

It is particularly difficult to detect the ν_{μ} , ν_{τ} , $\bar{\nu}_{\mu}$

| Reaction | Type Events for $\langle E_{\nu} \rangle$ values | | | | |
|-------------------------------------------------------------------------|--------------------------------------------------|---------------------|---------------------|---------------------|--|
| | | | $14~{ m MeV}$ | | |
| $\overline{\bar{\nu}_e p \to n e^+}$ | $\overline{\text{CC}}$ | | | 1.5×10^4 | |
| $\nu p \to p \nu$ | NC | 1.3×10^{3} | 2.6×10^{3} | 4.4×10^{3} | |
| $\nu e 	o e \nu$ | NC | 6.2×10^2 | 6.2×10^{2} | 6.2×10^{2} | |
| $ u^{12}\mathrm{C} \to {}^{12}\mathrm{C}^* u$ | | | | | |
| $^{12}\text{C}^* \rightarrow ^{12}\text{C}\gamma$ | NC | 6.0×10^{2} | 1.0×10^{3} | 1.5×10^{3} | |
| $\bar{\nu}_e^{12}{\rm C} \to {}^{12}{\rm B}e^+$ | | | | | |
| $^{12}{ m B} 	o {}^{12}{ m C}e^-\bar{\nu}_e$ | CC | 1.8×10^{2} | 2.9×10^{2} | 4.2×10^{2} | |
| $\nu_e^{12}{\rm C} \to {}^{12}{\rm N}e^{-}$ | | | | | |
| $\underline{^{12}\mathrm{N} \rightarrow {}^{12}\mathrm{C}e^{+}\nu_{e}}$ | $^{\circ}$ CC | 1.9×10^{2} | 3.4×10^{2} | 5.2×10^{2} | |

TABLE VIII: Expected event rate in LENA for a SN at a distance of 10 kpc, where ν stands for a neutrino or antineutrino of any flavor. The NC rates are summed over all flavor channels. Our three representative values for $\langle E_{\nu} \rangle$ are taken to be equal for all flavors. The Birks constant was taken to be 0.010 cm/MeV, and a threshold of 0.2 MeV was assumed to calculate total number of events for the $\nu\,p\to p\,\nu$ channel.

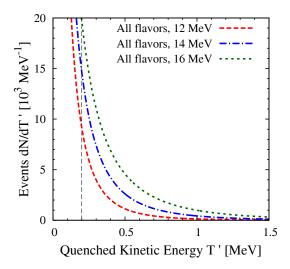


FIG. 17: Neutrino signal in the neutrino-proton elastic scattering channel according to Ref. [102] for the typical SN flux parameters mentioned in the text. The vertical line shows an assumed threshold of 0.2 MeV.

and $\bar{\nu}_{\tau}$ flavors and measure their energies, because, unlike ν_e and $\bar{\nu}_e$, they have only NC interactions. On the other hand, observing these flavors is essential to disentangling flavor mixing and correctly estimating the total energy emitted in neutrinos. Directly observing two spectral components due to flavor mixing in the CC data, one for $\bar{\nu}_e$ and another for the non electronic flavors, will only be possible if the average energies are significantly different. That possibility is not strongly favored by current theory. Promisingly, one of the main strengths of LENA is its low threshold that should allow us to observe neutrino-proton elastic scattering events, which have spectral information and a substantial yield from these neutrinos [87, 102]. Other NC channels typically lack spectral information and have lower yields. The expected spectrum of elastic neutrino-proton scattering events for typical SN parameters is shown in Fig. 17. The spectrum has been smeared with the energy resolution given in the previous section, and the threshold is taken to be 0.2 MeV to stay above the ¹⁴C background. With a few thousand observed events, one could reconstruct the non electron flavor neutrino spectra with almost the same precision as that of $\bar{\nu}_e$ [102]. The prompt ν_e burst alone will produce around 50 events, depending on the mixing scenario, by electron scattering and 90, independent of oscillations, by proton elastic scattering (using the Basel model of Fig. 16).

4.1.5 Astrophysical lessons

A gravitational-wave signal provides information on non-radial deformation and non-spherical mass motions [103], whereas a high-statistics neutrino signal allows us to follow directly the different stages of core collapse without additional assumptions (Fig. 16). The prompt ν_e burst is a robust and uniform land-

mark structure of all theoretical predictions. Because of LENA's capability of distinguishing NC and CC events, it offers a unique possibility of identifying this feature. For example, one could estimate the SN distance in the plausible case that the optical display is hidden behind the dense gas and dust clouds of a star-forming region [98]. Moreover, one could use the prompt ν_e burst in LENA for coincidence measurements with the gravitational wave burst that may arise at core bounce. Using the prompt ν_e burst could provide an even sharper coincidence than can be achieved with the onset of the $\bar{\nu}_e$ signal in Super-Kamiokande [104] and IceCube [105]. Moreover, the prompt ν_e burst could help to find the SN direction by neutrino triangulation [106], although the recoil electron signal in a water Cherenkov detector provides superior pointing capabilities [106, 107].

The magnitude of the ν_e and $\bar{\nu}_e$ accretion luminosities after core bounce (Fig. 16, middle) depends on the mass infall rate and thus on the progenitor-dependent structure of the stellar core, with more massive cores producing higher luminosities [108, 109]. Luminosity variations during this phase [74-76], accompanied by sizable gravitational-wave emission at several hundred Hz [74, 110] would confirm the presence of violent hydrodynamic instabilities stirring the accretion flow around the assembling neutron star. Such activity and a several hundred millisecond delay of the onset of the explosion are expected within the framework of the delayed neutrino-driven mechanism. A pronounced drop of the ν_e and $\bar{\nu}_e$ luminosities, followed by a close similarity to those of heavy-lepton neutrinos, would finally signal the end of the accretion phase and the launch of the outgoing SN blast wave. The cooling signature of a nascent neutron star is characterized by a monotonic and gradual decline of the neutrino emission. It would be prolonged if additional energy was released by phase transitions in the nuclear matter. Exotic scenarios might feature a secondary ν_e burst [111] or an abrupt end of neutrino emission if the collapse to a black hole occurred [112].

LENA could provide even more information: Due to its superior energy resolution it could help to disentangle source-imposed spectral features from those caused by neutrino-flavor conversions. Moreover, detecting significant numbers not only of $\bar{\nu}_e$ but also of ν_e and heavy-lepton neutrinos (Table VIII) would yield at least time-averaged spectral information for different emission channels. Conceivably one could extract information on the neutron-to-proton ratio in the neutrino-processed SN outflows, presently also a sensitive result of numerical modeling of a multitude of complex processes. The relative abundance of neutrons and protons determines the conditions for nucleosynthesis and are set by competing ν_e and $\bar{\nu}_e$ captures, which in turn depend delicately on the relative fluxes and spectral distributions of these neutrinos. A LENA measurement of a SN burst may offer the only direct empirical test of the possibility for r-processing in the SN core, except for an extremely challenging in-situ measurement of r-process nuclei in fresh SN ejecta.

4.1.6 Particle physics and neutrino properties

On the particle-physics side, the high-statistics observation of a SN neutrino burst can provide crucial particle-physics lessons. Numerous results derived from the sparse SN 1987A data can be refined. One can also probe more exotic scenarios. Spin-flavor conversions caused by the combined action of magnetic fields and matter effects can transform some of the prompt ν_e burst to $\bar{\nu}_e$, leading to a huge inversebeta signal [113]. Such an observation would provide smoking-gun evidence for neutrino transition magnetic moments. Non-radiative decays would also produce a $\nu_e \rightarrow \bar{\nu}_e$ conversion during the prompt burst [114].

Perhaps of greatest interest are flavor oscillations. Neutrinos propagating through the SN mantle and envelope encounter a large range of matter densities, allowing for Mikheyev-Smirnov-Wolfenstein (MSW) conversions driven by the atmospheric neutrino mass difference and the small mixing angle θ_{13} . Therefore, in principle a SN neutrino signal is sensitive to the two as yet unknown neutrino mixing parameters: θ_{13} and the ordering of the neutrino masses that could be in the normal (NH) or inverted hierarchy (IH).

Our understanding of SN neutrino oscillations has recently undergone a change of paradigm by the insight that the neutrino-neutrino refractive effect is crucial. These collective (or self-induced) flavor conversions occur within a few hundred km above the neutrino sphere; see Ref. [115] for a review of the recent torrent of literature on this topic. The most important observational consequence is a swap of the ν_e and $\bar{\nu}_e$ spectrum with that of ν_x and $\bar{\nu}_x$ in certain energy intervals [116]. The sharp spectral features at the edges of these swap intervals are known as "spectral splits." Their development depends on the neutrino mass hierarchy as well as on the ordering of the flavor fluxes at the source. Therefore, the split features can depend on time in interesting ways [117–121].

The main problem to detect oscillation features is that one can not rely on detailed theoretical predictions of the flavor-dependent fluxes and spectra. Therefore, model-independent signatures are crucial. One case in point is the energy-dependent modulation of the neutrino survival probability caused by Earth matter effects that occur if SN neutrinos arrive at the detector "from below" [122]. The appearance of Earth effects depends on the flux and mixing scenario [121]. Therefore, its detection could give hints about the primary SN neutrino fluxes, as well as on the neutrino mass hierarchy and the mixing angle θ_{13} .

The excellent energy resolution of LENA is a particular bonus for discovering small energy-dependent flux modulations caused by Earth effects [123], but of course depends on seeing the SN shadowed by

the Earth. In a far-northern location such as the Pyhäsalmi mine in Finland the shadowing probability for a galactic SN is about 58%, against an average of 50% for a random location [71]. A particularly interesting scenario consists of a large volume scintillator detector in the north to measure the geo-neutrino flux in a continental location and another one in Hawaii to measure it from the oceanic crust. The probability that only one of them is shadowed exceeds 50% whereas the probability that at least one is shadowed is about 80%. Therefore, Pyhäsalmi and Hawaii are complementary both for observing geo-neutrinos and Earth matter effects in SN neutrinos.

Additional signatures of flavor conversions can be imprinted by matter effects of the shock fronts in the SN envelope [124]. The number of events, average energy, or the width of the spectrum may display dips or peaks for short time intervals [125, 126]. Such signatures yield valuable information about shock-wave propagation, the neutrino mass hierarchy and θ_{13} . However, realistic chances to detect shock features remain unclear. The flavor-dependent spectral differences in the anti-neutrino channel are probably small during the cooling phase. Moreover, strong turbulence in the post-shock regions could affect these signatures [127].

4.1.7 Summary

A worldwide network of neutrino and gravitationalwave detectors, constituting the SuperNova Early Warning System (SNEWS) [128], will provide early warning and detailed multi-messenger measurements of the next nearby SN. A high-statistics neutrino observation, even from a single SN, will go a long way to answering many fundamental questions about the role of neutrinos for the astrophysics of core collapse and may shed new light on the properties of neutrinos and other particles. LENA will play an exceptional role due to its low energy threshold, excellent energy resolution, and multi-channel signatures that will allow one to disentangle flavor-dependent properties of the neutrino signal and to identify subtle modulations imprinted by Earth effects. LENA may be the only facility that is able to spot the prompt ν_e burst and thus the earliest and largely model-independent signature of stellar death, even yielding an estimate of the SN distance.

4.2 Diffuse Supernova neutrinos

The diffuse SN neutrino background (DSNB) from all core collapse events in the universe is a guaranteed neutrino flux from cosmological distances. DSNB $\bar{\nu}_e$ can be detected at energies above 10 MeV, where the reactor neutrino background vanishes and atmospheric neutrino backgrounds are small and likely controllable. LENA provides about twice the counting rate of Super-Kamiokande, and together they could

collect 5–10 events per year. Measurement of the average $\bar{\nu}_e$ emission spectrum will help test models of SNe, variation in emission, and neutrino properties.

4.2.1 Basic picture

A great and varied scientific return is expected from the observation of a nearby SN (Sec. 4.1), but such events are rare in the Milky Way. The guaranteed DSNB flux provides a way to detect SN neutrinos without a fortuitous burst [129–147]. DSNB signals depend on three ingredients. First, the cosmic core collapse rate, about 10 per second in the causal horizon; this is determined by astronomical measurements that are already precise and quickly improving. Second, the average SN neutrino emission, which is expected to be comparable for all core collapses, including those that fail and produce black holes (for which it may be even larger, as discussed below); this is the quantity of fundamental interest. Third, the detector capabilities, including the energy dependence of the cross section and detector backgrounds; Super-Kamiokande and LENA should be able to detect DSNB $\bar{\nu}_e$.

Detecting the DSNB is important even if a Milky Way burst is observed. DSNB $\bar{\nu}_e$ will provide a unique measurement of the average neutrino emission spectrum to test SN simulations. Comparison to data from SN 1987A and an eventual Milky Way SN will test the variation between core collapses. While the statistics of DSNB events will be low, like those of SN 1987A, this data will more effectively measure the exponentially falling tail of the spectrum at high energies. The DSNB is also a new probe of stellar birth and death: its energy density is comparable to that of photons produced by stars, but the DSNB is unobscured and has no known competition from astrophysical sources. Finally, the DSNB data will test flavor mixing and more exotic particle properties.

The importance of running LENA to detect the DSNB should not be underestimated. If Super-Kamiokande does not add gadolinium, or does but encounters technical problems, LENA could be the only experiment to detect the DSNB. If both experiments are successful, their data, based on detection by inverse beta decay above 10 MeV, would be similar. Having two independent experiments would be very valuable, as this will be a challenging measurement. In addition, LENA provides about twice the counting rate of Super-Kamiokande. Collecting statistics at a combined three times higher rate than Super-Kamiokande alone could have a decisive impact on the physics that could be extracted.

4.2.2 DSNB signals

The DSNB event rate spectrum follows from a line of sight integral for the radiation intensity from a distribution of distant sources. After integrating over all angles due to the isotropy of the DSNB and the transparency of Earth, it is, in units s^{-1} MeV⁻¹,

$$\frac{dN_{\rm vis}}{dE_{\rm vis}}(E_{\rm vis}) = \int_0^\infty \left[R_{\rm SN}(z) \right] \left[(1+z) \varphi[E_\nu(1+z)] \right] \\ \times \left[N_T \, \sigma(E_\nu) \right] \left[\left| \frac{c \, dt}{dz} \right| dz \right] . \quad (4.1)$$

On the right hand side, the ingredients are ordered as described above. The first is the comoving cosmic core-collapse rate, in units $Mpc^{-3} yr^{-1}$; it evolves with redshift. The second is the average time-integrated emission per SN, in units MeV^{-1} ; redshift reduces emitted energies and compresses spectra. The third is the number of targets times the detection cross section; this does not need to be under the integral. The last term is the differential distance, where $|dt/dz|^{-1} = H_0(1+z)[\Omega_{\Lambda} + \Omega_m(1+z)^3]^{1/2}$; the cosmological parameters are taken as $H_0 = 70 \text{ km s}^{-1}$ Mpc^{-1} , $\Omega_{\Lambda} = 0.7$, and $\Omega_{m} = 0.3$. (The cosmology and the SN rate derived from star formation rate data are really one combined factor proportional to the ratio of the average luminosity per galaxy in SN neutrinos relative to stellar photons.) The left hand side is the DSNB spectrum in visible energy E_{vis} ; the relation to neutrino energy E_{ν} depends on cross section and detector specifics. We next consider details of the three main ingredients.

Cosmic SN rate. The cosmic core collapse rate is precisely known [148–150]. The redshift range relevant for the DSNB depends on energy, with lower energies probing higher redshifts. For detected energies above 10 MeV, most DSNB neutrinos are emitted at redshifts z < 1, where the astronomical data are most precise. The best determinations of the core collapse rate come from predictions based on measured star formation rates and related observables such as the extragalactic background light [149]. As massive stars are short-lived, the redshift evolution of the core collapse and star formation rates must be the same. The relative normalization depends on just the minimum mass for core collapse, about $8M_{\odot}$ [151]; the predicted rate depends only weakly on the assumed stellar initial mass function because star formation data primarily sample massive stars. Comparable neutrino fluxes are expected for ordinary SNe and those that are faint, obscured, or even failed [92, 152–154], so the DSNB does not depend much on the outcomes, though it may be larger than assumed here. Measured SN and predicted core collapse rates are in reasonable agreement, and the data will quickly improve [150, 155, 156].

The local core collapse rate is $R_{\rm SN}(z=0)=(1.25\pm0.25)\times 10^{-4}~{\rm Mpc^{-3}~yr^{-1}}$ [149]. The evolution of the comoving rate, roughly the rate per galaxy, has a strong and clear rise of one order of magnitude between z=0 and z=1 and then a slow and eventually steepening decline at higher redshift. Taking into account the variation of the uncertainties with redshift, the uncertainty on the DSNB due to that on the core collapse rate is presently $\pm 40\%$ [149]. This will

decrease quickly with new data, so that the focus of DSNB measurements will be on the neutrino emission parameters [157].

SN neutrino emission. While we have some information about neutrino emission from SN 1987A and SN simulations, detecting the DSNB is necessary to measure the average emission per SN. It is typically assumed that the total energy in neutrinos is 3×10^{53} erg, that each flavor carries 1/6 of this, and that the spectra are quasi-thermal with temperatures of several MeV. But the total energy, its partition among flavors, and spectral distributions and average energies may be different or show more variation than expected. Uncertainties include those due to the collapse mechanism [158–164], the effects of progenitor mass, rotation, and magnetic fields [165–167], the neutron star equation of state [168–171], and effects due to neutrino properties (Sec. 4.1.3).

The neutrino emission is parameterized here with a Maxwell-Boltzmann thermal spectrum, $\varphi(E_{\nu}) = E_{\rm tot} \left[E_{\nu}^2/(2T_{\nu}^3) \right] \exp(-E_{\nu}/T_{\nu})$, where the total energy and temperature (average emitted energy $\langle E_{\nu} \rangle = 3T_{\nu} \rangle$) are for $\bar{\nu}_e$ after neutrino flavor oscillations, which occur in the SN and not en route. Following Sec. 4.1.3, the nominal expectation for $\bar{\nu}_e$ might be $E_{\rm tot} = 0.5 \times 10^{53}$ erg and $T_{\nu} = 4$ MeV, with large uncertainties. Further, we do not know if SN 1987A was a typical core collapse or if present SN simulations are correct. Measurements of the DSNB are needed to help decide.

The DSNB signal may be larger than assumed here, due to unusual core collapse outcomes that could be disproportionately important due to their larger-thanaverage neutrino emission. The most interesting possibility is prompt black hole formation, as this is expected to have a nonzero rate even in standard scenarios [172, 173], and present constraints allow even larger rates [112, 150, 151, 156, 174]. Even though the neutrino emission can be cut off, it is expected to be enhanced before that, such that the time-integrated total and average neutrino energies can be larger than usual [92, 152–154]. Other possibilities include emission from the hot, magnetized corona of a proto-neutron star or accretion disk [175] or from fallback [176]. The DSNB will thus be especially valuable for probing outcomes that may not occur for a Milky Way core collapse and the corresponding extreme physical conditions in such collapses [156, 177].

Detector capabilities. The detection channel in LENA and Super-Kamiokande is inverse beta decay, $\bar{\nu}_e + p \rightarrow e^+ + n$, while other DSNB neutrino interactions have smaller detectable rates [178]. The positron kinetic energy is close to that of the neutrino, $T_e \simeq E_{\nu} - 1.8$ MeV, with a nearly isotropic distribution. The low-energy neutron will thermalize and then register its presence by radiative capture. The time and space coincidence between positron and neutron suppresses detector backgrounds.

LENA has 2.9×10^{33} free protons in 44 kt of scin-

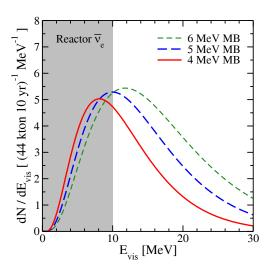


FIG. 18: DSNB signal spectra in LENA, with labeled lines indicating assumed $\bar{\nu}_e$ emission spectra, which are of the Maxwell-Boltzmann form with the indicated temperatures and which have a total energy of 0.5×10^{52} erg. Below 10 MeV, the reactor neutrino background (spectrum not shown) is overwhelming. At higher energies, atmospheric neutrino backgrounds should be small and controllable.

tillator (Super-Kamiokande has 1.5×10^{33} in 22.5 kt of water). The cross section is $\sigma(E_{\nu}) \simeq 9.42 \times 10^{-44}$ cm² ($E_{\nu}/{\rm MeV}-1.3$)² at lowest order; we use the corrections to the cross section and kinematics from Refs. [179, 180]. In LENA, the visible positron energy is its kinetic energy plus the annihilation energy with an electron, $E_{\rm vis} = T_e + 2m_ec^2$ (Super-Kamiokande defines visible energies via the positron total energy, $E_{\rm vis} = T_e + m_ec^2$). The effects of energy resolution on the DSNB spectrum are negligible.

Figure 18 shows the expected DSNB signal spectrum in LENA, following the above details and assuming perfect detection efficiency. A range of SN $\bar{\nu}_e$ emission spectra, parameterized by changes in T_{ν} , are shown. There are also uncertainties due to E_{tot} and the assumed spectrum shape. (Astrophysical uncertainties—those due to the SN rate alone—are neglected because they are small and quickly decreasing.) The minimal allowed case is close to $E_{\rm tot} = 0.5 \times 10^{53}$ erg, T = 4 MeV, as this DSNB prediction is comparable to that obtained from a direct non-parametric reconstruction of the high energy SN 1987A data [142] (see also Ref. [137, 141] for previous analyses of SN 1987A data applied to the DSNB). Maximal allowed cases (not shown), based on just the 2003 Super-Kamiokande limit, are close to $E_{\rm tot} \sim 1 \times 10^{53}$ erg, $T_{\nu} = 6$ MeV, or $E_{\rm tot} \sim 2 \times 10^{53}$ erg, $T_{\nu} = 4$ MeV [149].

The $\bar{\nu}_e$ emission parameters can thus be directly measured from the DSNB spectrum if the atmospheric neutrino backgrounds can be controlled. The spectra in Fig. 18 contain 70, 55, and 35 events in the range 10–30 MeV for ten years of LENA running, corresponding to a statistical uncertainty of 12–17%. Data from Super-Kamiokande will also help, especially if it

begins running with gadolinium soon. The spectrum shape will help break the degeneracy between $E_{\rm tot}$ and T_{ν} . In effect, $E_{\rm tot}$ will be probed best by the lower energy data, where the T_{ν} dependence is weakest, and T_{ν} will be probed best by the higher energy data, where the falloff is exponential. Precise data will also test new physics scenarios [181, 182].

Theory and data from a future Milky Way SN will be needed to relate these $\bar{\nu}_e$ emission parameters with flavor mixing effects included to other SN parameters such as the total energy emitted by all flavors and the spectra before neutrino flavor mixing.

4.2.3 LENA detector backgrounds

As both positron and neutron emerging from an inverse beta decay are observable in liquid scintillator. single-event backgrounds can be suppressed very effectively. The only remaining backgrounds are due to other sources of $\bar{\nu}_e$, namely reactor and atmospheric $\bar{\nu}_e$ that are irreducible. They limit the DSNB detection window to 10-30 MeV, the exact range depending on the detector site [9]. Other backgrounds are signals mimicking the fast coincidence signal: Cosmogenic β n-emitting isotopes, fast neutrons from the surrounding rocks, and NC interactions of higher-energy atmospheric neutrinos. However, these backgrounds can be identified, either by their production, location or pulse shape. These reducible backgrounds, strategies for their rejection and the accompanying loss in DSNB detection efficiency are outlined below.

The delayed coincidence signal of inverse beta decay enables LENA to easily reject what is the predominant backgrounds for DSNB detection in water Cherenkov detectors, i.e. low energy muons produced in CC reactions of atmospheric neutrinos, solar neutrinos and spallation products of cosmic muons.

Cosmogenic βn -emitters. are unstable isotopes produced by cosmic muons crossing the detector. They mimic the $\bar{\nu}_e$ coincidence by the prompt emission of the electron followed by the emission of a neutron from an excited state of the daughter nucleus. Fortunately, only ^9Li ($T_{1/2}=178\,\text{ms}$) has a large enough Q-value to add to the background. If no cuts are applied, the ^9Li rate is of the same order of magnitude as the DSNB signal. Due to its short half-life, ^9Li is easily associated to its parent muon: It is sufficient to veto a cylinder with 2 m radius around each muon track for 1 s ($\sim 5\,T_{1/2}$), to reduce the residual ^9Li rate to about 2%, while the introduced dead time corresponds only to $\sim 0.1\%$ of the total measurement time [9].

Fast neutrons. are produced in the surrounding rock by cosmic muons that pass the detector undetected. There is a chance for these neutrons to propagate into the target volume. The coincidence is mimicked by a prompt signal due to elastic scattering of protons, while the delayed signal is caused by the capture of the stopped neutron. The fast neutron background rate was analyzed by Monte-Carlo simulations. As most neutrons will stop at the verge of the scintillator, a fiducial volume cut greatly reduces the rate. For 10 m fiducial radius, $\sim 0.2 \text{ fast}$ neutron events per year are expected [50]. However, proton recoils of neutrons feature a different typical pulse shape than positron signals. This allows for an alternative approach to distinguish neutron events more effectively, reducing the fast neutron background to 0.12 events per year in the nominal fiducial volume of 12 m radius.

NC reactions of atmospheric neutrinos. might prove to be the most dangerous background: Besides the intrinsic background of atmospheric $\bar{\nu}_e$'s, atmospheric neutrinos at higher energies knock out neutrons from ¹²C in the scintillator. Neutron scattering off protons or particles emitted in the de-excitation of the remaining nucleus cause a prompt signal, while the neutron is later captured, mimicking the signal coincidence. MC simulations point towards a background rate about 10-20 times higher than the expected DSNB signal [183]. Several strategies have been devised to cope with this background: A possible way is to search for the delayed β^+ decay of the residual $^{11}\mathrm{C}$ that remains after the neutron knock-out. If the $^{11}{\rm C}$ nucleus is created in its ground state, this is a very effective strategy, reducing the background by a factor of 2. However, if an excited ¹¹C state is created, it will mostly de-excite via proton, neutron and alpha emission. In this case, the only way of discrimination is a pulse shape analysis of the prompt signal. This rejection profits not only from the intrinsic differences in light emission of protons and α particles compared to the $\bar{\nu}_e$ -indudced positrons but e.g. also from the spatially extended energy deposition of high-energetic γ -quanta. The discrimination power as well as the remaining DSNB detection efficiency is currently evaluated in MC studies. Preliminary results indicate that in spite of a painful loss in efficiency, a signal-to-background ratio greater than unity can be obtained [50]. However, further MC studies as well as laboratory measurements on proton quenching in liquid scintillator are needed to quantify this result.

While the latter background is absent in water Cherenkov detectors, their inability to detect the delayed neutron signal makes them vulnerable to solar neutrinos, the decay of invisible muons and all kinds of spallation products. Nevertheless, much improved Super-Kamiokande sensitivity to DSNB $\bar{\nu}_e$ is expected by the time LENA comes into operation. Their 2003 limit is already strong and will improve with further data [184]. If gadolinium is added, Super-Kamiokande will reject detector backgrounds above 10 MeV and will cleanly collect a few DSNB signal events per year [85].

4.2.4 Summary

The DSNB is a very promising astrophysical neutrino source, with at most a factor of a few improve-

ment in flux sensitivity required for a first detection. This will directly probe the neutrino emission per core collapse via the measured $\bar{\nu}_e$ spectrum above about 10 MeV. This spectrum averages over all core-collapse outcomes, including some which may be relatively rare but which may be of disproportionate importance due to larger-than-usual neutrino emission. The main advantages of LENA are its large size, native ability to detect neutrons to tag $\bar{\nu}_e + p \rightarrow e^+ + n$ events, and low detector backgrounds and consequent low energy threshold. LENA may make a first detection of the DSNB and would significantly increase statistics over Super-Kamiokande alone, leading to more decisive probes of the average neutrino emission per core collapse, a key comparison point for SN models and a Milky Way SN.

4.3 Solar neutrinos

Solar neutrino research is a mature field that has accumulated a long series of outstanding achievements. Originally conceived as a powerful tool to investigate the Sun's deep interior, solar neutrinos provided the first indication for neutrino flavor oscillations and thus contributed in crucial ways to discover and analyze this profound phenomenon. Solar experiments provide sensitivity to Δm_{12}^2 and especially θ_{12} , with the fascinating prospect of a possible positive indication regarding the value of the subleading θ_{13} angle, connecting solar and atmospheric sectors of the Pontecorvo-Maki-Nakagawa-Sakata (PMNS) neutrino mixing matrix. These achievements are the starting point of the LENA solar neutrino program because high-statistics measurements will resolve energy spectra and possible time variations in unprecedented detail.

4.3.1 Introduction

The Standard Solar Model (SSM). The effort to develop a model able to reproduce fairly accurately the solar physical characteristics, as well as the spectra and fluxes of the several produced neutrino components, was led for more than forty years by the late John Bahcall; this effort culminated in the synthesis of the so called Standard Solar Model (SSM) [185], which represents a true triumph of the physics of 20th century, leading to extraordinary agreements between predictions and observables.

However, over the last years such previous excellent agreement has been seriously compromised by the downward revision of the solar surface heavy-element content from Z=0.0229 [186] to Z=0.0165 [187], leading to a severe discrepancy between the SSM and the helioseismology results. Resolution of this puzzle would imply either to revise the physical inputs of SSM or to modify the core abundances.

In 2009 a complete revision of the solar photospheric abundances for nearly all elements have been done [188]. This revision includes a new three dimensional hydrodynamical solar atmosphere model with an improved radiative transfer and opacities. The obtained results give a solar metallicity Z=0.0178. In [189] the three different sets of solar abundances: GS98 [186], AGS05 [187] and AGS09 [188] have been used originating two different, low metallicity or high metallicity, versions of the solar model.

Neutrino oscillations and the MSW effect. Solar neutrino oscillations are governed by Δm_{12}^2 and θ_{12} of the PMNS mixing matrix. At low energies, ν_e survival probabilities are described well by vacuum oscillations. However, at energies above $\sim 1 \, \text{MeV}$, matter effects first pointed out by Mikheyev, Smirnov and Wolfenstein (MSW) [190, 191] enhance the conversion $\nu_e \to \nu_{\mu,\tau}$, leading to a further suppression of the ν_e rate observed in terrestrial detectors. By now, this MSW-LMA oscillation scenario is well confirmed by solar neutrino experiments for vacuum- and matter-dominated regimes. However, the vacuum-matter transition region from 1 to $\sim 5 \, \text{MeV}$ remains to be explored and might hold evidence for non-standard neutrino physics.

4.3.2 Experimental status

For almost 40 years, solar neutrino detectors have accumulated a large amount of data. Beyond the confirmation of thermonuclear fusion as the solar energy source, the comparison of the experimental results to the accurate predictions of the SSM on solar neutrino flux and spectrum led to the establishment of the LMA-MSW oscillation scenario in the solar sector

In the 70's and the 80's the Chlorine radiochemical experiment at Homestake [192] and the Cherenkov detector Kamiokande [193] played the fundamental role to establish on solid rock basis what became known as the Solar Neutrino Problem (SNP), i.e. the persisting discrepancy between the measured and predicted solar neutrino flux.

In the early 90's the scene was dominated by the second generation of radiochemical experiments based on Gallium, GALLEX/GNO and SAGE [194–196], which not only reinforced the physics case of Homestake and Kamiokande, thus further strengthening the SNP, but also marked the first detection ever of the overwhelming flux of the pp neutrinos. This milestone result represented the first direct proof of the nuclear burning mechanism as the actual stellar energy generating engine.

Later, the final assault to the SNP was launched by the three real time experiments Super-Kamiokande, SNO (whose measurements were decisive to solve the SNP) and Borexino, which were complemented in their effort by the reactor neutrino experiment KamLAND:

Super-Kamiokande. Designed to detect the Cherenkov light emerging from the elastic scattering of the incoming neutrinos off the electrons of the water acting as detection medium, Super-Kamiokande

started its operation in 1996 at the Kamioka mine in Japan. It is a gigantic detector, with its 50 ktons of water viewed by more than 10000 20-inch phototubes.

Over 15 years of measurement, the experiment returned consistent data on the $^8\text{B-}\nu$ flux and spectrum [197, 198] above a detection threshold of 5 MeV. For the latest phase III of data taking, a flux of $(2.32\pm0.04_{stat}\pm0.05_{syst})\times10^6\,\text{cm}^{-2}\text{s}^{-1}$ has been determined from neutrino-electron scattering [199]. However, the low-energy upturn in the ^8B ν_e spectrum that is predicted by the MSW-LMA solution has not been observed. The new phase IV of data taking will feature a lower threshold of $\sim\!4\,\text{MeV}$ and so will further explore the vacuum-matter transition region.

SNO. Located in a mine in Ontario, SNO exploited the same Cherenkov technique of Super-K, with the difference that the detection medium was heavy water. The neutral and charge current neutrino reactions on deuterium provided the experiment with a powerful tool enabling to measure concurrently the total ⁸B all flavor neutrino flux (neutral current) and the electron neutrino only flux (charge current). The SNO result verified unambiguously that the SNP was due to the conversion between different neutrino flavors, as implied by the MSW paradigm.

The experiment provided also an accurate measure of the total $^8\mathrm{B}$ flux. SNO progressed through three steps (pure heavy water, salt and $^3\mathrm{He}$ counters) that returned consistent result. The most recent low energy threshold (LETA) joint analysis of the phase I and II data results in a $^8\mathrm{B}$ flux of $(5.140^{+0.160}_{-0.158}(stat)^{+0.132}_{-0.117}(syst))\cdot 10^6\,\mathrm{cm}^{-2}\mathrm{s}^{-1}$ [200], in good agreement with both high- and low-metallicity predictions of the SSM. The detector is now empty, ready to be filled with liquid scintillator for the future SNO+ data taking phase.

Borexino. While the two Cherenkov experiments focused their investigations to the high energy portion of the ⁸B spectrum, Borexino [201] at Gran Sasso lowered for the first time the research range of a real time solar neutrino experiment down to few hundreds keV, based on the much larger light output of the scintillation technique. This allowed to test the LMA vacuum oscillations below 1 MeV, in contrast to the matterdominated regime probed by Super-Kamiokande and SNO.

Achieving the ultra-low radioactive background conditions required for the detection of the $^7\mathrm{Be}\text{-}\nu\mathrm{s}$ (0.862 MeV) poses an enormous technological challenge. However, the necessary techniques for purification of the scintillator and the selection and assembly of low-background materials were developed in an extensive R&D program, culminating in the clear detection of the $^7\mathrm{Be}\text{-}\nu$ recoil electrons. The corresponding evaluation of the ν_e survival probability was in good agreement with MSW-LMA and SSM predictions, obtaining a value of $(5.18\pm0.51)\times10^9\,\mathrm{cm}^{-2}\mathrm{s}^{-1}$ for the total $^7\mathrm{Be}$ flux.

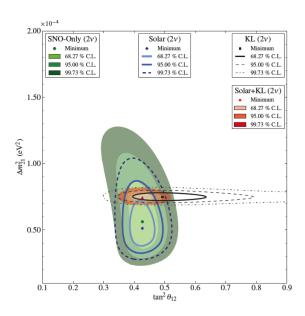


FIG. 19: Global solar and KamLAND data oscillation analysis [204].

As further proof of the powerful flexibility of the scintillation technique, Borexino performed a measurement of the $^8\text{B-}\nu$ flux above 3 MeV, achieving the currently lowest threshold in a spectral measurement. The result corresponds to a flux of $(2.4\pm0.4_{stat}\pm0.1_{syst})\times10^6\,\text{cm}^{-2}\text{s}^{-1}$ [202], in excellent agreement with the Super-Kamiokande measurements.

KamLAND. The current understanding of the experimental solar neutrino results in term of the neutrino oscillation paradigm heavily relies also on the outcomes of the KamLAND [203] reactor neutrino experiment (Sec. 5.2). By comparing the theoretically expected antineutrino spectrum from a number of nuclear power plants at different distances to the experimental site, with the measured spectrum, KamLAND was able to detect in the latter the clear imprinting of the oscillation effect, thus independently ruling out the other possible explanations for the solar neutrino deficit.

The collective analysis of the data from all the solar neutrino experiments performed so far, plus those coming from KamLAND, puts stringent limits on the Δm_{12}^2 and θ_{12} oscillations parameters. Fig. 19, from reference [203], shows the allowed region in the parameters space, stemming from a two flavor oscillation analysis. In a first approximation, the strongest constraint on Δm_{12}^2 comes from KamLAND, while the limit on the mixing angle derives from the solar data.

4.3.3 LENA observables and capabilities

Despite the impressive successes accumulated in this field in the past, still additional and important insights can be expected from the detection of solar neutrinos. With a first measurement of pep and CNO neutrino fluxes, Borexino and the upcoming SNO+ experiment

| Source | Channel | EW [MeV] | $m_{\rm fid}$ [kt] | Rate [cpd] |
|----------------|-------------------|-----------|--------------------|---------------------|
| pp | $\nu e \to e \nu$ | > 0.25 | 30 | 40 |
| pep | | 0.8 - 1.4 | 30 | 2.8×10^{2} |
| $^7{ m Be}$ | | > 0.25 | 35 | 1.0×10^4 |
| $^8\mathrm{B}$ | | > 2.8 | 35 | 79 |
| CNO | | 0.8 - 1.4 | 30 | 1.9×10^{2} |
| ⁸ B | $^{13}\mathrm{C}$ | >2.2 | 35 | 2.4 |

TABLE IX: Expected solar neutrino rates in LENA. The estimates are derived from the existing Borexino analyses [201, 202] as well as expectation values for the respective energy windows (EW) for observation [9, 205, 206]. The quoted fiducial masses ($m_{\rm fid}$) in LAB are based on a Monte Carlo simulation of the external γ -ray background in LENA [207].

will probe oscillations in the MSW transition region and solar metallicity, respectively. Even a direct measurement of the fundamental pp- ν might be within reach of Borexino.

However, the high-statistics data collected by a gigantic scintillation detector like LENA would allow a precise determination of SSM neutrino rates and MSW-LMA oscillation probabilities. The benchmark experience to be taken as reference is that of Borexino, to date the only liquid scintillator experiment which has successfully accomplished the detection of lowenergy solar neutrinos. While the expected performances of a large 50 kt detector will not equal those of the smaller 0.3 ktons Borexino detector, especially because of the likely inferior photoelectron yield, the extremely high neutrino event rate resulting from the huge target volume will enable not only a detailed study of the features of the neutrino spectrum, but will allow also a thorough investigation of even small time modulations possibly embedded in the recorded

Again building on the Borexino experience, we may anticipate the need of a smaller fiducial volume, compared to other measurements, in order to cope successfully with the external gamma rays background, mainly from the photomultiplier tubes. MC simulations point to a fiducial mass of $\sim 30\,\mathrm{kt}$ for pep, CNO and low-energy $^8\mathrm{B-}\nu$ detection, while the fiducial mass adopted for $^7\mathrm{Be-}\nu\mathrm{s}$ and high-energy $(E>5\,\mathrm{MeV})$ $^8\mathrm{B-}\nu\mathrm{s}$ will be 35 kt or more.

Table IX lists the expected rates in 30 kt for the neutrinos emitted in the pp chain and the CNO cycle, using the most recent solar model predictions. This evaluation refers to a detection threshold set at about $250\,\mathrm{keV}$, a lower threshold being severely hindered by the intrinsic abundance of $^{14}\mathrm{C}$ in the scintillator components.

Spectral measurements. Based on [9] and a fiducial mass of 30 kt, about 40 pp neutrino-induced electron backscattering events per day are expected above the threshold: despite the non-negligible rate, it is hard to anticipate the capability to distinguish them from the

huge tail of the ¹⁴C, especially taking into account the limited resolution that can be expected in this energy range. On the other hand, ⁷Be detection will occur with enormous statistics, the prediction amounting to almost 10⁴ ⁷Be recoils events per day in 35 kt. In the assumption that background levels similar to those of Borexino will be achieved, such a high statistics will permit a measurement of the ⁷Be flux with accuracy unprecedented in neutrino physics. In particular, accurate search for temporal variations in the detected rate will be possible (see below).

Roughly in the energy range between 1 and 2 MeV, detection of CNO and pep solar neutrinos can occur. A major background to this effort will be formed by cosmogenic ¹¹C beta decays, induced by the muoninduced knock-out of neutrons from ¹²C. The ¹¹C production rate is mainly a function of the rock overburden shielding the detector. If LENA will be operated at the intended depth of 4000 mwe (meters water equivalent), the ratio of the CNO/pep- ν signal to ¹¹C background rate would be 1:8, a factor 3 better than for example at the depth of Gran Sasso. About 500 CNO- ν s per day will provide valuable information on solar metallicity, especially if the contributions from the individual subfluxes can be disentangled. In Borexino, the β -decays of ²¹⁰Bi originating from ²¹⁰Pb dissolved in the scintillator prove to be the most severe background after ¹¹C subtraction. As ²¹⁰Pb is rather long-lived, a special effort will be needed to keep the initial contamination of the scintillator as low as possible. Furthermore, the measurement of the pep neutrino flux could be exploited for a precision test of the ν_e survival probability in the MSW-LMA transition region. The transition onset can be probed via the low energy portion of the ⁸B neutrinos spectrum, through the accurate detection of the expected spectral "upturn". The detection threshold for $^8\mathrm{B}\text{-}\nu\mathrm{s}$ might be lowered even further than in Borexino, as the background due to the penetrating $2.6\,\mathrm{MeV}$ γ -rays from external ²⁰⁸Tl decays can be avoided by adjusting the fiducial volume.

Finally, the charged-current reaction on $^{13}\mathrm{C}$ should be mentioned. The channel is only accessible to $\nu_e\mathrm{s}$ and virtually background-free due to the delayed coincidence of the $^{13}\mathrm{N}$ back decay. The reaction threshold is 2.2 MeV, allowing for a precise measurement of the ν_e survival probability of $^8\mathrm{B-}\nu\mathrm{s}$ in the MSW transition region. About $8{\times}10^2$ counts per year are expected.

Search for time-variations. The enormous amount of solar neutrino events collected in LENA will offer the possibility to search for temporal modulations in the neutrino flux arriving at Earth, especially regarding the ⁷Be signal. Various processes that might cause such processes have been suggested: Apart from the annual modulation induced by the eccentricity of the terrestrial orbit, changes in the survival probability of solar ν_e s might be induced by fluctuations of the solar matter density and magnetic field [208], or by the transit of terrestrial matter [209] before reaching the

detector. Even solar neutrino production rates might vary in the course of the solar cycle of about 11 years [210], or might be subject to short-term variations correlated to the oscillation of the solar core temperature due to helioseismic waves [211].

Currently, the best limits on periodical ν flux variations arise from the Super-Kamiokande and SNO experiments, excluding modulation amplitudes of more than 10 % in the $^8\text{B-}\nu$ signal [211, 212]. The investigated range of modulation periods extends from the order of hours to years. However, due to the $\sim 10^4$ $^{7}\text{Be-}\nu$ events per day available in LENA, the sensitivity to modulations at low amplitudes is expected to be far greater: The MC analyses performed in [213] point to a 3σ discovery potential for amplitudes as low as 0.5 %, covering a period range extending from tens of minutes to a hundred years or more. This will allow to probe the high-frequency regions associated to helioseismic g-modes, but also to test the temporal uniformity of solar fusion processes on long time scales.

4.4 Indirect dark matter search

Dark matter particles might be abundantly present in the Universe and able to annihilate (decay) efficiently into Standard Model particles, in particular neutrinos, in regions where they are highly concentrated. We consider these annihilations (decays) in the galactic halo and show how LENA could be used to set general limits on the dark matter annihilation cross section and on the dark matter lifetime.

4.4.1 Introduction

With the next generation of neutrino experiments we will enter the era of precision measurements in neutrino physics. These detectors, and specifically LENA, thanks to their great capabilities, might also be used to test some of the properties of the dark matter (DM).

DM is copiously present in the Universe, having been produced in its very first instants. In the simplest case, the DM particles were in equilibrium in the Early Universe thermal plasma, decoupling when their interactions become too slow compared with the expansion of the Universe. After decoupling, a thermal distribution remains as a relic which constitutes the DM we observe today. For the simplest assumption of thermal freeze-out, which holds in most of the models of DM, the annihilation cross section required to reproduce the observed amount of dark matter is given by $\langle \sigma_{\rm A} v \rangle = 3 \times 10^{-26} \, {\rm cm}^3/{\rm s}$. Subsequently, within the framework of cold DM, structure forms hierarchically with DM collapsing first into small haloes and eventually giving rise to larger ones, as galaxies and clusters of galaxies. Large concentrations of DM emerge, for example in the center of galaxies, such that the DM particles could annihilate efficiently and produce detectable fluxes of Standard Model (SM) particles, such as photons, neutrinos, positrons and antiprotons. Such particles could be produced also if DM is not stable but decays with a lifetime longer than the age of the Universe in order to be present today. Among these particles, neutrinos are the least detectable ones. Therefore, if we assume that the only SM products from the DM annihilations (decays) are neutrinos, a limit on their flux, conservatively and in a model-independent way, sets an upper (lower) bound on the DM annihilation cross section (lifetime). This is the most conservative assumption from the detection point of view, that is, the worst possible case (see [214] for a discussion on the implications of other decay modes for DM decays). Any other channel (into at least one SM particle) would produce photons and hence would give rise to a much more stringent limit. The bounds so obtained are on the total annihilation cross section (lifetime) of the DM particle and not only on its partial annihilation cross section (lifetime) due to the annihilation (decay) channel into neutrinos.

In this section, and following and reviewing the approach of [214–217], we consider this case and evaluate the potential neutrino flux from DM annihilation (decay) in the whole Milky Way, which we compare with the relevant backgrounds for detection. In such a way, we obtain an estimate of the sensitivity on the DM annihilation cross section (lifetime) by LENA.

4.4.2 Searching neutrinos from MeV DM

For energies below $\sim 200\,\mathrm{MeV}$, information on the direction of the incoming neutrino is very poor if the detection is via interactions with nucleons, as is the case in LENA. Thus, we take the flux averaged over the entire galaxy. The differential neutrino or antineutrino flux per flavor from DM annihilation (decay) averaged over the whole Milky Way is given by

$$\frac{d\Phi}{dE_{\nu}} = \mathcal{P}_k(E_{\nu}, m_{\chi}) R_{\odot} \rho_0^k \mathcal{J}_{avg,k}, \qquad (4.2)$$

where m_{χ} is the DM mass, $\rho_0 = 0.3 \,\mathrm{GeV}\,\mathrm{cm}^{-3}$ is a normalizing DM density at $R_{\odot} = 8.5 \,\mathrm{kpc}$ (the distance from the Sun to the galactic center), and $\mathcal{J}_{avg,k}$ is the average over the whole galaxy of the line of sight integration of the DM density (for decays, k = 1) or of its square (for annihilations, k = 2), which is given by

$$\mathcal{J}_{avg,k} = \frac{1}{2 R_{\odot} \rho_0^k} \int_{-1}^{1} \int_{0}^{l_{\text{max}}} \rho(r)^k \, dl \, d(\cos \psi'),$$

$$r = \sqrt{R_{\odot}^2 - 2l R_{\odot} \cos \psi' + l^2},$$

$$l_{\text{max}} = \sqrt{(R_{\text{vir}}^2 - \sin^2 \psi R_{\odot}^2)} + R_{\odot} \cos \psi, \quad (4.3)$$

 $R_{\rm vir}$ being the halo virial radius. Commonly used profiles [218–220] tend to agree at large scales, although they may differ significantly in the inner part of galaxies. The overall normalization of the flux is affected

by the value of $\mathcal{J}_{avg,k}$, scaling as ρ^k . For instance, for different profiles [218–220], astrophysical uncertainties can induce up to a factor of $\sim 100 \, (\sim 6)$ for annihilations [216, 217] (decays [214]). For concreteness, in what follows we present results using the Navarro, Frenk and White (NFW) profile [219], with $\mathcal{J}_{avg,1}=2$ [214] and $\mathcal{J}_{avg,2}=5$ [216].

All the dependence on the particle physics model is embedded in \mathcal{P}_k as

$$\mathcal{P}_1 = \frac{1}{3} \frac{dN_1}{dE_{\nu}} \frac{1}{m_{\chi} \tau_{\chi}}$$
 for decays and
 $\mathcal{P}_2 = \frac{1}{3} \frac{dN_2}{dE_{\nu}} \frac{\langle \sigma_{\text{A}} v \rangle}{2 m_{\chi}^2}$ for annihilations,

where the neutrino or antineutrino spectrum per flavor is given by

$$\begin{array}{ll} \frac{dN_1}{dE_{\nu}} \; = \; \delta(E_{\nu} - \frac{m_{\chi}}{2}) & \text{ for decays and} \\ \frac{dN_2}{dE_{\nu}} \; = \; \delta(E_{\nu} - m_{\chi}) & \text{ for annihilations.} \end{array}$$

The factor of 1/3 arises from the assumption that the annihilation or decay branching ratio is the same for the three neutrino flavors. This is not a very restrictive assumption, for even when only one flavor is produced, a flux of neutrinos in all flavors is generated by the averaged neutrino oscillations between the source and the detector.

The neutrinos produced in DM annihilations (decays) travel to the Earth where they can be revealed in present and future neutrino detectors. Importantly, the signal is monoenergetic, allowing to distinguish it from backgrounds continuous in energy. The number of signal neutrino events is given by

$$\mathcal{N} \simeq \sigma_{\text{det}} \phi N_{\text{target}} t \epsilon,$$
 (4.4)

where the detection cross section $\sigma_{\rm det}$ needs to be evaluated at $E_{\nu} = m_{\chi}$ ($E_{\nu} = m_{\chi}/2$) for annihilations (decays), the total flux of neutrinos or antineutrinos is given by ϕ , $N_{\rm target}$ indicates the number of target particles in the detector, t is the total time-exposure, and ϵ is the detector efficiency for this type of signal. From Eq. (4.4), and assuming the annihilation cross section required to reproduce the observed amount of DM, $\langle \sigma_{\rm A} v \rangle = 3 \times 10^{-26} \, {\rm cm}^3/{\rm s}$, (or a lifetime $\tau_{\chi} \sim 10^{24} \, {\rm s}$) we expect a few events for an exposure of 1 Mt·yr, requiring large detectors such as LENA.

4.4.3 MeV Dark Matter search in LENA

It has been shown [214, 217], particularly for Super-Kamiokande, that already present large neutrino detectors severely constrain the DM properties, namely annihilation cross section and lifetime and, depending on the DM profile assumed, exclude an important part of the parameter space (see Fig. 1 in [217], Fig. 1 in [214] and also Fig. 1 in [221]).

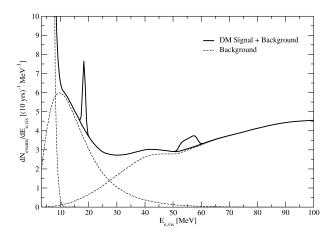


FIG. 20: Expected signal in the LENA detector, in Pyhäsalmi, after 10 years of running for two values of the DM mass, $m_{\chi}=20\,(40)\,\mathrm{MeV}$ and $m_{\chi}=60\,(120)\,\mathrm{MeV}$ for annihilations (decays) for $\langle\sigma_{\mathrm{A}}v\rangle=3\times10^{-26}\,\mathrm{cm}^3/\mathrm{s}$ ($\tau_{\chi}=8.9\times10^{23}\,\mathrm{s}$ and $\tau_{\chi}=2.7\times10^{24}\,\mathrm{s}$, respectively for each mass). Dashed lines represent the individual contributions of each of the three types of background events in this type of detector (reactor $\bar{\nu}_e$, DSNB and atmospheric neutrinos). The solid lines represent the backgrounds plus the expected signal from DM annihilation (decay) in the Milky Way. Taken from [217].

Here we describe the analysis performed in [217] for the physics reach of the LENA detector. The excellent background rejection allows for a significant improvement on present bounds. At the energies of interest, few tens of MeV, the inverse beta-decay cross section $(\bar{\nu}_e p \to n e^+)$ is by two orders of magnitude larger that the $\nu - e$ elastic scattering cross section. The advantage of the LENA detector is the excellent energy resolution and the fact that the inverse betadecay reaction can be clearly tagged by the signal in coincidence of the positron annihilation followed by a delayed 2.2 MeV photon, which is emitted when the neutron is captured by a free proton. Thus, the only relevant backgrounds for these events come from reactor, atmospheric and diffuse supernova $\bar{\nu}_e$ interacting with free protons in the detector: The flux of reactor $\bar{\nu}_e$'s below $\sim 10\,\mathrm{MeV}$ represents a background by orders of magnitude higher than the expected neutrino flux from DM annihilations (decays) [3]. The Diffuse Supernova Neutrino Background (DSNB), although not yet detected, might potentially represent a background in the interval $\sim 10\text{--}30\,\text{MeV}$. Atmospheric $\bar{\nu}_e$'s constitute the dominant background in the energy range above $\sim 30 \,\mathrm{MeV}$. The normalization of the flux depends on the location of the detector [222–225], more specifically on the geomagnetic latitude, varying roughly within a factor of 2 [3]. Moreover, NC reactions on carbon will create a background that is not yet well determined. See Sect. 4.2 for a closer discussion of these backgrounds.

In Fig. 20 (taken from [217]), the expected signal and background spectra are shown for LENA in

Pyhäsalmi after 10 years of data taking. Other locations return similar results. The assumed scintillator mixture is 20% PXE ($C_{16}H_{18}$) and 80% Dodecane ($C_{12}H_{26}$) for a fiducial volume of 50×10^3 m³, which amounts to 3.3×10^{33} free protons. The rates and spectra are calculated using a gaussian energy resolution function of width [3]

$$\sigma_{\rm LENA} = 0.10 \,{\rm MeV} \, \sqrt{E/{\rm MeV}}.$$
 (4.5)

Two values for the DM mass are depicted: $m_\chi=20\,(40)\,\mathrm{MeV}$ and $m_\chi=60\,(120)\,\mathrm{MeV}$ for annihilations (decays) for $\langle\sigma_\mathrm{A}v\rangle=3\times10^{-26}\,\mathrm{cm}^3/\mathrm{s}$ ($\tau_\chi=8.9\times10^{23}\,\mathrm{s}$ and $\tau_\chi=2.7\times10^{24}\,\mathrm{s}$, respectively for each mass). In the case of low values of the DM mass, even with the small rate predicted, a rather easy discrimination between signal and background could be possible. For higher values of the masses, the energy of the initial neutrino cannot be precisely reconstructed from the measured positron energy. Therefore, the signal at these masses has a spread over an interval of $\sim\!10\,\mathrm{MeV}$, degrading the sensitivity of the detector.

4.4.4 Conclusions

Determining the DM identity and its properties is one of the fundamental questions to be answered in the future in astroparticle physics. In regions of the Universe where DM is highly concentrated, such as the center of galaxies, DM particles can annihilate (decay) efficiently producing observable fluxes of SM particles. Large neutrino detectors might be able to observe the neutrino so produced providing bounds or measurements of the DM mass and annihilation cross section (lifetime). It should be noted that neutrinos are the least detectable particles of the SM and therefore provide the most conservative bounds on DM annihilations (decays). Importantly the DM neutrino signal is mono-energetic, allowing for an enhanced discrimination between signal and continuous backgrounds.

LENA would be particularly suited to these searches thanks to the large size, the excellent energy resolution and the good background discrimination. For DM masses in the few tens of MeV, it could observe a signal if these MeV particles exist and the annihilation cross section is the one required to reproduce the observed amount of DM (or its lifetime $\tau_{\chi} \sim 10^{24} \, \mathrm{s}$). In particular, the LENA detector would have the capability to find a positive signal at $\sim 2\sigma$ in a large part of the mass window of interest. A null signal in LENA would indicate that, if DM particles with mass ~ 10 -100 MeV exist, then they must live longer than $\sim 10^{24}$ s and they were not produced thermally or the annihilation cross section at freeze-out was velocity-dependent. A positive signal would imply that DM is constituted by particles with masses in the tens of MeVs, would measure its mass and would determine the cross section which was relevant at DM freeze-out in the Early Universe (or its lifetime), for a given halo profile.

5 Terrestrial neutrino sources

Not only astrophysical bodies, but also our own planet is a source of low-energetic neutrinos (Sec. 5.1). Moreover, there is a number of anthropogenic neutrino sources intense enough at low energies to allow for neutrino oscillation physics: Antineutrinos from nuclear reactors (Sec. 5.2) may allow for a high-precision measurement of the "solar" neutrino mixing parameters. Neutrinos from strong radioactive electron capture sources may provide a unique opportunity to investigate flavor oscillations on a very short baseline, providing sensitivity to the mixing angle θ_{13} and especially ν_e disappearance into sterile neutrinos (Sec. 5.3). Alternatively, low-energy neutrinos generated by a pion decay at-rest beam might offer sensitivity to θ_{13} and especially the CP-violating phase $\delta_{\rm CP}$ (Sec. 5.4). Doting the scintillator target might allow to search for neutrinoless double-beta decay (Sec. 5.5). Finally, a large low-energy detector is sensitive to many other rare processes connected to non-standard interaction of neutrinos or exotic decay processes (Sec. 5.6).

5.1 Geoneutrinos

Geoneutrinos (geo- ν s) are $\bar{\nu}_e$ s produced inside the Earth during β -decays of naturally occurring radioactive elements. They are direct messengers of the abundances and distribution of radioactive elements within our planet, information strongly constraining all geochemical and geophysical models. Geoneutrinos have been successfully detected by the liquid-scintillator experiments KamLAND and Borexino. However, the geological information contained in these measurements is still limited, mostly because of low statistics. A multi-kT detector like LENA, featuring the radiopurity already achieved by Borexino, would address several questions of geological importance. This section presents the event and background rates expected for LENA (both in Pyhäsalmi and Fréjus), and projects the precision at which the total geo- ν flux as well as the U/Th ratio could be measured.

5.1.1 Introduction

Geo- ν s originate from the β -decays of radioactive elements in the Earth's crust and mantle, predominantly from 40 K and nuclides in the chains of 238 U and 232 Th. These neutrinos probe direct information about the absolute abundances and distribution of these radioactive elements inside the Earth. Their measurement quantifies the radiogenic contribution to the total heat flux of the Earth, constraining geochemical and geophysical models of the planet. This information provides constraints on the many and complex processes that operate inside the Earth, including the generation of the Earth's magnetic field, mantle convection, and plate tectonics. In addition, determining the absolute abundances of refractory elements (i.e. U

and Th) in the planet provides insight into its origin and formation.

Estimates of the Earth's surface heat flux emerge from temperature gradient measurements from ${\sim}40\,000$ drill holes distributed around the globe. Using these data, geophysical models typically conclude that the present surface heat flux is $47\pm2\,\mathrm{TW}$ [226]. This conventional view has been challenged by an alternative flux estimate of $31\pm1\,\mathrm{TW}$ [227]. A significant contributor to this heat flux comes from the heat producing elements, K, Th and U, with its flux proportion dependent upon their absolute abundance inside the Earth. The many models that describe the composition of the Earth come from cosmochemical, geochemical and geophysical observations and predict a range of abundances and distributions of these elements [228–231].

The Earth has a silicate shell, the Bulk Silicate Earth (BSE), surrounding a metallic core, with the core being an iron-nickel mixture (with proportions set from cosmochemical constraints) often considered to contain negligible quantities of Th and U [232, 233]. The BSE describes the primordial, non-metallic Earth condition that followed planetary accretion and core separation, prior to its differentiation into a mantle, oceanic crust, and continental crust. Elements excluded from the Earth's core are referred to as lithophile and those that accreted onto the Earth in chondritic proportions are the refractory elements.

Chondritic meteorites are undifferentiated samples with refractory element abundances in equal proportion and record a high temperature condensation characteristic of the cooling nebular. An important guide to predicting planetary compositions is given by the compositional match between chondritic meteorites and the solar photosphere on a one to one basis, over 5 orders of magnitude for the non-gases, based on an equal atom abundance of silicon.

Thorium and uranium are refractory lithophile elements and contribute equally ${\sim}80\,\%$ of the total radiogenic heat production of the Earth, while the remaining fraction is due to $^{40}{\rm K}$, a volatile element (assuming Th/U ${\sim}4$ and K/U ${\sim}10~000$). During mantle melting and because of their chemistry and size, K, Th and U are quantitatively partitioned into the melt and depleted from the mantle. Thus, the continental crust, has over geologic time, been enriched in these elements and has a sizable fraction (about half) of the planet's inventory, producing radiogenic power of 7.3±2.3 TW (2σ) [234].

The range of BSE models predicting the Th, U, and K abundances (Tab. X) translates to radiogenic heat contributions of 12–30 TW, and thus allow other possible heat sources to make up the total surface heat flux. Additional heat might might originate from accretion, gravitational contraction, latent heat from phase transitions, or from a (rather exotic) nuclear reactor in the

core/core-mantle boundary (CMB). Systematic errors in both geochemical and geophysical models are not very well known and the validity of several assumptions on which they are based is not proven. Thus, observations of the planetary geo- ν flux will yield transformational insights into the Earth's energy budget.

Typically, based on geophysical calculations, parameterized convection models of the mantle require higher radiogenic heat contributions ($\sim 70\%$ of the total heat flux) in order to describe the Earth's cooling history in terms of a balance of forces between thermal dissipation and mantle viscosity. In contrast, geochemical models using cosmochemical and geochemical observations predict the BSE abundance of U and values for Th/U and K/U, 4 and 1.4×10^4 , respectively, with an uncertainty of $\sim 10\%$. Consequently, a geochemist's view of the Earth predicts that its budget of heat producing elements in the BSE are up to a factor of ~ 3 lower than the models predicted by geophysicists. Thus, the relative contribution of the radioactive power to the total planetary heat flux is poorly known.

The first ideas regarding geo- ν s are from the sixties [238] but only recently the first experimental results from large volume scintillator detectors are available. KamLAND and Borexino have observed geo-neutrinos with similar precision [203, 239–241] . Borexino has significantly greater radiopurity and lesser reactor flux than KamLAND, allowing Borexino to make the measurement in 5% of the exposure of KamLAND. In addition, both experiments have placed limits (<3 TW) on the potential contribution of a putative geo-reactor deep in the Earth's interior.

In spite of these first successful experimental results, it has not been possible yet to neither discriminate among several predictions concerning the radiogenic heat production nor measure Th/U ratio of the observed energy spectra. Even the very low background measurement performed by Borexino has limited power of geological predictions due to slowly accruing statistics. Several future experiments, as for example SNO+ project in Canada, have among their aims geo- ν measurements. However, a real breakthrough in this field would come with a very large volume detector at 50 kt scale, like LENA.

In liquid scintillator detectors, the $\bar{\nu}_e$ are detected via the inverse beta decay, with a kinematic threshold of 1.8 MeV (Sect. 4.2). The characteristic time and spatial coincidence of prompt e^+ and delayed neutron events offers a clean signature. Since 1 kt of liquid scintillator contains about 10^{32} free protons (the precise value depending on the chemical composition) and the exposure times are of order of a few years, the events rates are conveniently expressed in terms of a Terrestrial Neutrino Unit (TNU), defined as one event per 10^{32} target protons per year.

The geo- ν flux produced from U and Th inside the Earth is some $10^6/\text{cm}^2\text{s}$. Due to neutrino oscillations, the anti–neutrino flux arriving at the detector in the

electron flavor will be smaller than that produced: for our calculation we have considered an asymptotic survival probability $\langle P_{\rm ee} \rangle = 0.57$ following the best fit obtained in [242]. Only a small fraction (about 5%) of $\bar{\nu}_e$ from the ²³⁸U and ²³²Th series are above the inverse beta-decay reaction threshold, while those from ⁴⁰K decays are below this threshold. Geo- ν s originating from different elements can be distinguished - at least in principle - due to their different energy spectra, as only ν s from the uranium chain contribute at energies $E_{e^+} > 2.25\,\mathrm{MeV}$. The exact spectrum depends on the shapes and rates of the individual decays within U and Th chains, and on the abundances and spatial distribution of U and Th in the crust and in the mantle.

The geo- ν signal spectrum extends to $E_{e^+} \approx 2.6\,\mathrm{MeV}$. However, $\bar{\nu}_e$ from nuclear power plants represent a background for geo- ν detection, E_{e^+} extending up to $\sim \! 10\,\mathrm{MeV}$. In the following the expected geo- ν and reactor ν signals at Pyhäsalmi and Fréjus sites are discussed. The potential of the LENA project to achieve geologically interesting results is discussed as well.

5.1.2 The geoneutrino signal

Different calculations for geo- ν production have been presented in the literature [243–246]): all models rely on the geophysical $2^{\circ} \times 2^{\circ}$ crustal map of [247] and on the density profile of the mantle as given by the Preliminary Reference Earth Model (PREM) [248]. For the calculation of geoneutrino signal we adopt the values of U and Th abundance recommended in [249] for the sedimentary layers and the values reported in [234] for the upper, middle and lower crust (Tab. XI). The 1σ uncertainties for the upper and middle crust are from [234]. For the lower crust, we adopt an uncertainty indicative of the spread of published values.

The composition and the circulation inside the Earth's mantle is the subject of a strong and so far unresolved debate between geochemists and geophysicists: assuming that a spherical symmetry holds and U and Th abundances do not decrease with depth, the extreme predictions for the signal are obtained by placing U and Th in a thin layer at the bottom and distributing it with uniform abundance over the mantle. For a fixed total U mass in the BSE model, $m(U) = 0.8 \times 10^{17}$ kg, and a fixed ratio of the elemental abundance Th/U = 3.9 [232], the contribution to the geo- ν signal from the crust and the mantle is obtained by using the proximity argument presented in [250]: the minimal (maximal) contributed flux is obtained by placing uranium and thorium as far (close) as possible to the detector.

Our prediction for geoneutrino signal is obtained by the mean of these extremes, assigning an error so as to encompass both of them. For the central value of BSE model, the expected signal from U and Th at Pyhäsalmi is $51.3\pm7.1\,\mathrm{TNU}$. At Fréjus, it

| Authors | | a(U) [ng/g] | a(Th)/a(U) | $H_{\mathrm{M}}(\mathrm{U}+\mathrm{Th})[\mathrm{TW}]$ |
|--------------------------|----------------|-------------|------------|-------------------------------------------------------|
| Turcotte and Schubert | (2002) [235] | 31 | 4.0 | 19 |
| Anderson | (2007) $[230]$ | 28 | 4.0 | 17 |
| Palme and O'Neill | (2003) $[236]$ | 22 | 3.8 | 12 |
| Allegre et al. | (1995) $[237]$ | 20 | 3.9 | 11 |
| McDonough and Sun | (1995) $[228]$ | 20 | 3.9 | 11 |
| Lyubetskaya and Korenaga | (2007) $[229]$ | 17 | 3.7 | 7 |
| Javoy et al. | (2010) $[231]$ | 12 | 3.5 | 3 |

TABLE X: Uranium content a(U) in the Bulk Silicate Earth, the Th/U ratio and the radiogenic heat production in the mantle $(H_{\rm M})$ due to U and Th according to different authors.

| Reservoir | Units | a(U) | a(Th) |
|---------------|-----------------------------|-----------------|-----------------|
| Sediments | μg/g | 1.68 ± 0.18 | 6.91 ± 0.8 |
| Upper Crust | $\mu \mathrm{g}/\mathrm{g}$ | 2.7 ± 0.6 | 10.5 ± 1.0 |
| Middle Crust | $\mu \mathrm{g}/\mathrm{g}$ | 1.3 ± 0.4 | 6.5 ± 0.5 |
| Lower Crust | $\mu g/g$ | 0.6 ± 0.4 | 3.7 ± 2.4 |
| Oceanic Crust | $\mu g/g$ | 0.1 ± 0.03 | 0.22 ± 0.07 |

TABLE XI: U and Th mass abundances in the Earth's reservoirs [234, 249].

is $41.4\pm5.6\,\mathrm{TNU}$: the accuracy of about $14\,\%$ corresponds to " 3σ ". In a target mass of $44\,\mathrm{kt}$, corresponding to 2.9×10^{33} free protons, we expect a geo- ν signal of the order of 10^3 events/year. In Fig. 21, the expected signal $S(\mathrm{U}+\mathrm{Th})$ from U and Th geo- ν s at Pyhäsalmi and Fréjus is shown as a function of the radiogenic heat production rate $H(\mathrm{U}+\mathrm{Th})$.

For a given total uranium mass in the Earth, m(U), corresponding to a fixed radiogenic heat production H(U+Th), the minimal and maximal signals are provided by the terrestrial models consistent with available geochemical and geophysical observational data and by proximity argument [250]. The uncertainty band is wide because the signal is dominated by contribution from the crust: a refinement of the reference model taking into account the regional contribution is appropriate. Considering that some 50 % of the signal from the crust originates from a region within 200 km from both detectors, a better geological and geochemical description of the regions surrounding the detectors is needed for a more precise estimate of the geoneutrino signal. A comprehensive study of the crust near the detector is essential for resolving global models.

5.1.3 Reactor neutrino background

The expected reactor $\bar{\nu}_e$ flux was calculated based on the same assumptions as described in [240]. The neutrino oscillations parameters ($\Delta m_{12}^2 = 7.65 \cdot 10^{-5} \,\mathrm{eV^2}$; $\sin^2\theta_{12} = 0.304$) from Ref. [251] were used. The monthly load factor of year 2009 was considered for all 493 world nuclear reactors [252]. The expected reactor $\bar{\nu}_e$ signal at Fréjus and Pyhäsalmi and shape of the oscillated spectrum are given in Tab. XII and Fig. 22, respectively.

| Location | Signal 1-10 MeV | Signal 1-2.6 MeV |
|------------|-----------------|------------------|
| | [TNU] | [TNU] |
| Pyhäsalmi | 70.9 ± 3.8 | 20.8 ± 1.1 |
| Pyhäsalmi* | 145.9 ± 7.7 | 37.3 ± 1.9 |
| Fréjus | 554 ± 29.4 | 145 ± 7.7 |

TABLE XII: Expected reactor $\bar{\nu}_e$ signal. (*future Finnish reactors are taken into account). The corresponding energy spectra are shown in Fig. 22.

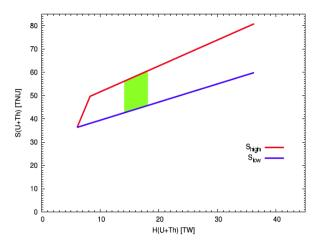
For Pyhäsalmi site also the case of possible future reactors was considered, assuming a typical $80\,\%$ load factor. In particular, the Olkiluoto-3 power plant is under construction and should be operating in 2013 with $4.3\,\mathrm{GW}$ thermal power. At the same site, $360\,\mathrm{km}$ from Pyhäsalmi, the construction of Olkiluoto-4 reactor with power up to $1.8\,\mathrm{GW}$ was approved. In addition, the construction of additional reactor with power up to $4.9\,\mathrm{GW}$ is under approval (Pyhäjoki site $130\,\mathrm{km}$ from Pyhäsalmi is among possible sites).

5.1.4 Determining the geoneutrino flux

LENA, thanks to its large volume, would be a real breakthrough in the field of $\text{geo-}\nu$ detection. Within the first year, geologically significant results could be obtained. Independently from the final location, within the first year LENA would measure the total $\text{geo-}\nu$ flux at the level of few percent, by far more precise than the current experiments as Borexino or KamLAND could reach.

We simulated the expected energy spectrum at Pyhäsalmi (with and without future Finnish reactors) and Fréjus, based on 2.9×10^{33} target protons and the expected reactor $\bar{\nu}_e$ and geo- ν fluxes described above. A light yield of 400 photoelectrons/MeV at the upper limit of the achievable range was assumed. The expected spectra were convoluted with the consequent energy dependent resolution.

LENA aims to reach, and possible exceed the radiopurity of Borexino detector. Therefore, the nobackground approximation is reasonable, since Borexino has shown that the final $\bar{\nu}_e$ spectrum is almost background free (the total background is less than 2 %



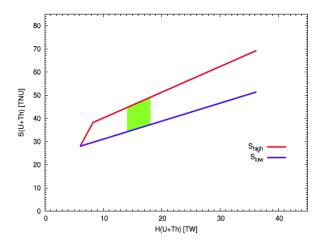
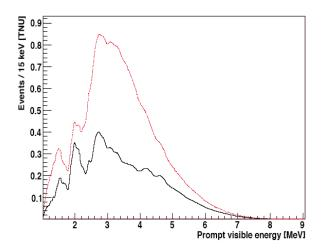


FIG. 21: The expected geo- ν signal at Pyhäsalmi (left) and Fréjus (right) as function of radiogenic heat due to U and Th in the Earth H(U + Th). The area between the red and blue lines denotes the region allowed by geochemical and geophysical constraints. The green region is allowed by the BSE model according to [232].



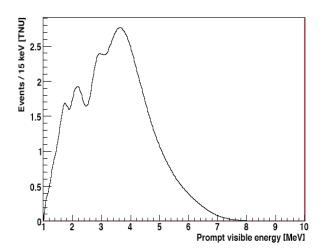


FIG. 22: The expected reactor $\bar{\nu}_e$ signal at Pyhäsalmi (left) and Fréjus (right). The red spectrum (left) is when future reactors Finnish reactors are taken into account. Such spectra would be measured by an ideal detector with 10^{32} free target protons in one year.

of the total $\bar{\nu}_e$ spectrum [240]).

The shape of the expected spectra is shown in Fig. 23. The chondritic U/Th ratio was assumed. The final precision of the geo- ν flux measurement which could be reached after 1, 3, and 10 years is given in Tab. XIII. Systematic uncertainties on the expected reactor background flux are not considered here and might limit the sensitivity if they surpass the statistical error of the measurement.

5.1.5 Potential to measure the U/Th ratio

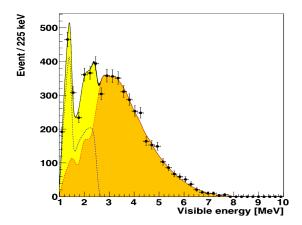
The precision at which the U and Th fluxes, as well as their ratio, could be measured at Pyhäsalmi and Fréjus sites is summarized in Tab. XIV. In these calculations, the assumptions taken into account are the same as in the previous section. However, instead of the single geo—neutrino component (with the U and

| Live time | Pyhäsalmi | Pyhäsalmi* | Fréjus |
|------------------|-----------|------------|--------|
| 1 yr | 3% | 4% | 6% |
| $3\mathrm{yrs}$ | 2% | 2% | 3% |
| $10\mathrm{yrs}$ | 1% | 1% | 2% |

TABLE XIII: Expected precision in the measurement of the total geo- ν flux (*future Finnish reactors are taken into account). Details in text.

Th ratio fixed to the chondritic value) the two individual contributions of U and Th chains are left free in the fit.

The Pyhäsalmi site is strongly preferred for this measurement. An example of a possible 5-yr energy spectrum of reactor and U and Th geo- ν s is shown



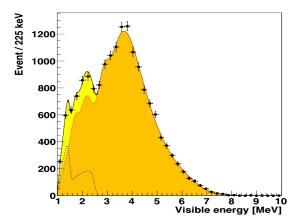


FIG. 23: The expected oscillated visible energy spectrum at Pyhäsalmi (left, future reactors in Finland are considered) and Fréjus (right) for 1 year statistics and 2.9×10^{33} target protons, considering a light yield of 400 pe/MeV. The contribution of the reactor $\bar{\nu}_e$ s is shown by the filled orange area while that of geo- ν s by the dashed blue line. The yellow area isolates the contribution of the geo- ν s in the total signal.

| Location | Live time | U flux | Th flux | |
|------------|-----------|--------|---------|-----|
| | [yrs] | [%] | [%] | [%] |
| Pyhäsalmi | 1 | 6 | 12 | 17 |
| | 3 | 3 | 8 | 10 |
| | 10 | 2 | 4 | 5 |
| Pyhäsalmi* | 1 | 7 | 14 | 21 |
| | 3 | 4 | 8 | 11 |
| | 10 | 2 | 4 | 6 |
| Fréjus | 1 | 14 | 25 | 35 |
| | 3 | 9 | 12 | 20 |
| | 10 | 4 | 7 | 11 |

TABLE XIV: Expected precision in the measurement of the U and Th geo- ν flux and in the U/Th ratio. (* future Finnish reactors are taken into account). Details in text.

in Fig. 24, together with the U vs Th contour plot resulting from the fit.

5.1.6 Directionality

In the inverse beta decay reaction the neutron is scattered roughly in forward direction. Thus, it is possible to obtain directional information about the $\bar{\nu}_e$ event by measuring the displacement between the neutron and the e^+ event [253]. As the average displacement is with $1.9\pm0.4\,\mathrm{cm}$ [254] rather small compared to the neutron and e^+ position reconstruction uncertainty, the $\bar{\nu}_e$ direction can only be reconstructed with a large uncertainty. But, by analyzing a large number of geo- ν events, it is still possible to extract information about the $\bar{\nu}_e$ angular distribution [254]. From the angular distribution of the geo- ν events, the differential radial distribution of terrestrial radio-nuclides could be determined [255]. This would be important to differentiate between the geo- ν s coming from the mantle and those from the crust.

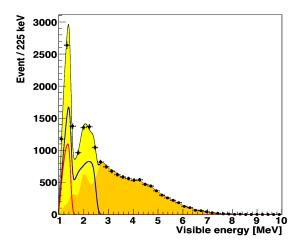
5.1.7 Backgrounds

LENA aims to achieve a similar or even better radio purity level than realized in Borexino. Here, we briefly describe the background sources relevant for $\bar{\nu}_e$ detection.

 9 Li- 8 He: 9 Li $(T_{1/2}=178\,\mathrm{ms})$ and 8 He $(T_{1/2}=119\,\mathrm{ms})$ are β^- -neutron emitters, that are produced by cosmic muons crossing the detector. Borexino measured 15.4 events/ $(100\,\mathrm{t\cdot yr})$ [240], which scales to about 1500 events per year in LENA, considering a reduced muon flux by a factor of 5. This background can be reduced to about 1 event per year in LENA, if a 2s cut after every detected muon is applied. As 9 Li and 8 He are produced close to the muon track, it is possible to reduce the dead time from $\sim 6\,\%$ to $\sim 0.1\,\%$, if only a cylinder with 2 m radius around the muon track is vetoed.

Fast Neutrons: Cosmic muons that pass the detector can produce fast neutrons. These neutrons have a large range and can reach the Inner Vessel of LENA without triggering the muon veto. In the scintillator they can mimic $\bar{\nu}_e$ events, as they give a prompt signal due to scattering off protons and a delayed signal caused by the neutron capture on a free proton. The fast neutron background rate was analyzed with a MC simulation [50]. In the geo- ν energy region, less than 10 events per year are expected. Compared to the expected signal this background is negligible.

 13 C(α ,**n**) 16 O: Neutrons can also be produced in the scintillator by 210 Po α decays and subsequent 13 C(α ,**n**) 16 O reactions. If the radio-purity level of Borexino is reached in LENA, about 10 ± 1 events per year are expected in LENA [240].



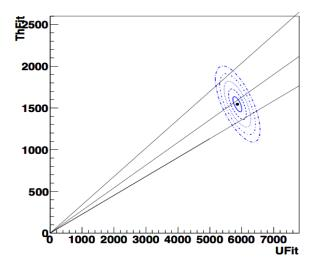


FIG. 24: Left: Expected 5-year visible energy spectrum for 2.9×10^{33} target protons and light yield of 400 pe/MeV at Pyhäsalmi site (future Finnish reactors not considered). The contribution of the reactor $\bar{\nu}_e$ s is shown by the filled orange area while the yellow area isolates the contribution of the geo- ν s in the total signal. The data were generated with the chondritic U/Th ratio while in the fit the contribution from U (blue line) and Th (red line) were fit individually. Right: Corresponding contour plots (1,2,3,4, and 5 σ C.L. outwards from the best fit black point, respectively) for the absolute U and Th number of events resulting from the fit. Each of the three solid lines corresponds to a fixed U/Th ratio. The central line corresponds to chondritic U/Th ratio, while the two external lines correspond to this ratio changed by $\pm 20\%$.

5.2 Reactor neutrinos

Experiments with reactor anti-neutrinos have a long and successful tradition in neutrino physics. Kam-LAND was the first reactor neutrino experiment to observe a deficit in the flux, confirming the Large Mixing Angle MSW solution to the solar neutrino problem. Consequently, the experiment performed the most precise measurement of the oscillation parameter Δm_{21}^2 . A series of experiments at distances of several meters to $\sim 1 \text{ km}$ to the reactor core(s) has led to the current upper bound on the mixing angle θ_{13} , dominated by the result of the CHOOZ experiment [256]. A new generation of experiments with a multi-detector setup composed of detectors near and far ($\sim 1 \text{ km}$) to the cores aim to measure or constrain further the value of θ_{13} . The use of liquid scintillator detectors for reactor neutrino detection is a perfectly established technique and regardless which location is finally chosen for the realization of LENA, there will be a measurable reactor neutrino signal.

While anti-neutrinos from nuclear reactors form a considerable background for the detection of geoneutrinos and the DSNB in LENA, their signal also offers the opportunity to perform a high-statistics study of neutrino oscillation effects, especially to improve the knowledge on the parameters that drive solar neutrino oscillations. Each reactor provides a high intensity, isotropic source of anti-neutrinos with a well-known initial spectrum, resulting from β^- decays of fission products (235 U, 238 U, 239 Pu, 241 Pu being the four main isotopes). The overall emitted anti-neutrino

spectrum is computed⁷ from measurements of beta spectra at ILL for ²³⁵U, ²³⁹Pu, and ²⁴¹Pu and theoretical calculations for ²³⁸U (see e.g. [258] for a polynomial parametrization). During reactor operation, the abundance of ²³⁵U decreases, while that of ²³⁹Pu and ²⁴¹Pu increases. If the fuel evolution of all reactors is known, this burn-up effect can be taken into account. For the sensitivity studies presented here, a typical averaged isotopic composition is used. The contribution of stored spent fuel elements to the detected signal is considered negligible, as they contain mainly long lived emitters with a low Q value.

In the LENA detector, anti-neutrinos are detected through the inverse β -decay process on free protons $\bar{\nu}_e + p \rightarrow e^+ + n$ (energy threshold of 1.8 MeV) with well known cross section, followed by neutron capture. Experimentally, the clear signature of the coincidence signal, formed by the prompt positron signal followed by the delayed neutron capture in spatial correlation can be used for powerful reduction of accidental background. The visible energy $E_{\rm vis}$ of the prompt event is related to the energy of the incident neutrino $E_{\bar{\nu}_e}$ by $E_{\rm vis} \cong E_{\bar{\nu}_e} - m_n + m_p + m_e$.

In [259], the possibility of a high precision measurement of the solar mixing parameters Δm_{21}^2 and $\sin \theta_{12}$

New calculations of reactor anti-neutrino spectra from these measurements, including information from nuclear databases, have been performed in [257]. While the shapes of the spectra and their uncertainties are comparable to that of the previous analysis, the absolute flux normalization is shifted by about +3% on average.

has been investigated, assuming a LENA type liquid scintillator detector that is located at Fréjus. Here, the reactor neutrino flux is highest compared to other sites under consideration. Fig. 22 shows on the right the spectrum from inverse beta decays expected at Fréjus. A dominant part of the total flux $(67\,\%)$ is provided by the four nearest reactors within a distance of up to 160 km in Switzerland and France. As the authors of [259] point out, their distances are located between the first and the second survival probability minimum, and hence spectral information should provide a powerful tool to measure the oscillation parameters.

The large flux originating from French and Swiss nuclear power plants corresponds to a rate of of 1.7×10^4 inverse beta decay events per year in a fiducial mass of 44 kt, two orders of magnitude larger than the Kam-LAND event rate. A threshold of 2.6 MeV on the visible prompt energy was applied to eliminate the signal from geoneutrinos for these numbers.

In this scenario, 3σ uncertainties below 3% on Δm_{21}^2 and of about 20% on $\sin \theta_{12}$ could be obtained based on 1 year of exposure. After 7 years of data taking, the 3σ uncertainties would diminish to 1% in Δm_{21}^2 and 10% in $\sin \theta_{12}$, respectively. While this would mean only a moderate improvement compared to present-day accuracies in the case of $\sin \theta_{12}$, the uncertainty in determining the value of Δm_{21}^2 would decrease by almost an order of magnitude [260].

In case of the Pyhäsalmi site, the total event rate coming from currently operating reactors is lower by almost on order of magnitude. A third reactor core at the Olkiluoto plant is under construction since 2005, and the permission for a fourth was approved in 2010. Approval for an additional reactor in a site at 130 km distance to Pyhäsalmi is under discussion. The future situation with new reactors would correspond to a roughly doubled expected reactor neutrino flux. Therefore, the Pyhäsalmi site will still be the preferred for the detection of geoneutrinos and the DSNB due to the lower reactor neutrino background. Nevertheless, one can expect a useful total number of reactor neutrino events accumulated over the operation time of LENA, improving the determination of neutrino oscillation parameters.

5.3 Neutrino oscillometry

An extended liquid-scintillator detector LENA offers the opportunity for neutrino oscillometry [261]. Based on a monoenergetic ν_e source, the characteristic spatial pattern of ν_e disappearance can be detected within the length of detector. Radioactive nuclides undergoing electron capture produce monoenergetic neutrinos: Sufficiently strong sources of more than 1 MCi activity are produced at nuclear reactors. In the three-flavor scenario, the investigation of the mixing parameters θ_{13} and Δm_{13}^2 are the most promising due to the short oscillation length L_{13} . Moreover, oscillometry is a unique tool to probe the existence of oscillations into

a fourth sterile neutrino. LENA can be considered as a versatile tool for neutrino oscillation measurements at short baselines.

5.3.1 Introduction

The most precise and unambiguous way to detect neutrino oscillations is a determination of the oscillation pattern in the distance-dependent flux of the given neutrino flavor over the entire oscillation length. Since the oscillation length is proportional to the neutrino energy, neutrino oscillometry would require a detector hundreds or even thousands of kilometers long if used with the present or proposed neutrino beams that feature energies of several hundred MeV. As this is unrealistic, all beam experiments aiming at neutrino oscillations consider just a single or at most a twopoint measurements instead of the full oscillometric approach. Also when using reactor neutrinos, the distance from the source to the first minimum is about 2 km - still beyond the technological and financial constraints for a detector. To be able to perform neutrino oscillometry using a realistic-size detector like LENA (100 m long), one needs a strong source of monoenergetic neutrinos with an energy of a few hundred keV. Comparable sources have already been produced by neutron irradiation in nuclear reactors [262–264]. Neutrino oscillometry potentially provides a competitive and considerably less expensive alternative to long-baseline neutrino beams.

5.3.2 Detection principle

In liquid scintillator, ν_e s at sub-MeV energies are detected by the recoil electrons from elastic neutrino-electron scattering. Any decrease in the detection rate along the detector that exceeds the geometric factor will give, for the first time, a continuous (oscillometric) measure of flavor disappearance.

LENA is well suited for an oscillometric measurement due to its large height h of 100 m, the low detection threshold of $\sim\!200\,\mathrm{keV}$, and the considerable fiducial volume of $\sim\!35\,\mathrm{kt}$ in this energy region (compare Sect. 4.3). Assuming a light yield of $200\,\mathrm{pe/MeV}$ for LENA, the expected position sensitivity is $\sim\!25\,\mathrm{cm}$ at $500\,\mathrm{keV}$ electron recoil energy [6]. The energy resolution will be $\sim\!10\%$ in this region [265].

As the cross-sections for ν -e scattering are tiny, a very strong neutrino source has to be used to provide adequate statistics. Fortunately, there is a variety of radionuclei decaying via electron capture (EC). Since EC is a two-body process, the emitted electron neutrino is monoenergetic and carries most of the transition energy. Tab. XV lists EC isotopes featuring suitable Q-values to produce monoenergetic neutrinos of a few hundreds of keV and with half-lives of a few months allowing for convenient handling.

Sources of this kind have been produced in the past by neutron irradiation at nuclear reactors: Usually, a lighter (A-1), stable isotope of the same element is exposed to the intense neutron flux generated inside a reactor. For the calibration of the GALLEX experiment [262], a $^{51}\mathrm{Cr}$ source of an initial activity of 62 PBq (1.7 MCi) [266] was produced by placing 36 kg of metallic chromium, enriched in $^{50}\mathrm{Cr}$, at the core of the Siloe reactor in Grenoble (35 MW thermal power) for a period of 23.8 days. In principle, the 36 kg batch of enriched chromium is still available and could be reused for LENA. Assuming an activity of 5 MCi, about 1.9×10^5 neutrino events would be expected. This already enormous statistics could be further increased either by repeating the cycle of neutron activation and measurement runs in LENA or by a further increase in source activity.

5.3.3 Short baseline neutrino oscillations

The survival probability of electron neutrinos in a short baseline experiment can be approximated as

$$P_{ee}(\ell) = 1 - \sin^2 2\theta_{ij} \cdot \sin^2(\pi \cdot \ell/L_{ij}), \qquad (5.1)$$

as long as the mixing effects are clearly disentangled due to different oscillation length L_{ij} . The length L_{ij} can be written to

$$L_{ij} = 2.48 \,\mathrm{m} \cdot \frac{E_{\nu}}{\mathrm{MeV}} \, \frac{\mathrm{eV}^2}{\Delta m_{ji}^2}.$$
 (5.2)

In the three-flavor scenario, the short baseline is $L_{23} \approx L_{13}$. Assuming the value $\Delta m_{32}^2 = 2.5 \times 10^{-3} \,\mathrm{eV}^2$ for the mass squared difference that can be derived from the global oscillation analysis, the baseline (when expressed in meters) is approximately equal to the neutrino energy in keV:

$$L_{13}[\mathrm{m}] \approx E_{\nu}[\mathrm{keV}],$$
 (5.3)

about 3% of the solar oscillation length L_{12} . However, if a four-flavor scenario including the sterile neutrino of the Reactor Antineutrino Anomaly (RAA) is considered, the shortest baseline is due to $\Delta m_{41}^2 \geq 1.5 \,\mathrm{eV}^2$ [268]. In this case, the oscillation length L_{14} for a EC source experiment is $\sim 1 \,\mathrm{m}$. The number of events in an differential volume $\mathrm{d}V$ in the cylinder can be written in the following form [264]:

$$dN(\ell) = \frac{N_{\nu}}{4\pi\ell^{2}} n_{e} \sigma(E_{\nu}) p(E_{\nu}, \ell, \sin^{2} 2\theta_{ij}) dV(\ell), (5.4)$$

where N_{ν} is the ν_{e} source intensity, ℓ is the distance of the detection region from the source, n_{e} is the detector electron density ($n_{e} = 3 \times 10^{29} \,\mathrm{m}^{-3}$ for an LAB-based scintillator), and $\sigma(E_{\nu})$ stands for the ν_{e} -e scattering cross-section at the neutrino energy E_{ν} . The detection probability p is a function of the distance to the source, the mixing angle θ_{ij} and the oscillation length L_{ij} :

$$p(\ell) = 1 - \chi(E_{\nu})\sin^2 2\theta_{ij} \cdot \sin^2(\pi \ell/L_{ij}),$$
 (5.5)

where $\chi(E_{\nu})$ takes into account the effect of the other flavors. For sterile neutrinos, $\chi(E_{\nu}) = 1$. The integral number of events $N_{\rm int}$ can be deduced from Eq. (5.4). It can be presented in the form:

$$N_{\text{int}} = N_0 \left(1 - g(L_{ij}, h) \cdot \sin^2 2\theta_{ij} \right),$$
 (5.6)

where N_0 is the expected event number without oscillations, while the fraction of "disappearing" neutrino events is a function of the oscillation probability and the geometric factor g that depends on the fraction of the oscillation length contained inside the detector of height h. Eq. (5.6) can be used as base for a sensitivity estimate for the detection of neutrino mixing.

5.3.4 Physics case for oscillometry

Neutrino oscillometry offers an elegant way to address a number of questions related to neutrino oscillations: a precise determination of the mixing angle θ_{13} and of the oscillation length L_{13} , confirming the results of the global analysis. Beyond the standard oscillation picture, oscillometry will be very sensitive to ν_e oscillations into sterile neutrinos on the eV mass scale predicted by the RAA: Based on the observed rate deficit in reactor and radiochemical neutrino experiments, the existence of this fourth neutrino has been recently proposed in [268]. An oscillometric measurement in LENA will allow a precise determination of the associated mixing parameters θ_{14} and L_{14} .

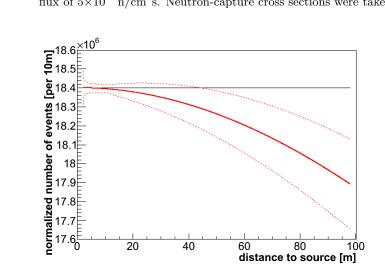
Mixing parameters θ_{13} and L_{13} . For a precise determination of θ_{13} , an advantage of the short baseline oscillometry is the absence of matter effects. These effects cause a degeneracy in the determination of the oscillation parameters in long-baseline beam experiments (Sect. 6.2).

The oscillometric approach to determining θ_{13} is a measurement of the differential rate $dN/d\ell$ of ν -e scattering events as a function of the distance ℓ from the neutrino source. Due to the still relatively large oscillation length of several hundred meters, such a measurement would require a strong EC source and multiple measurements: Fig. 25 shows $dN/d\ell$ for the case of a 5×55 days measurement campaign based on a ⁵¹Cr source of an initial activity of 5 MCi. A detection threshold of 200 keV is assumed (Sect. 5.3.5). The rates have been normalized to the full solid angle. The dashed lines indicate the statistical 1σ uncertainties on the differential rate, assuming a bin width of 10 m: For large ℓ , these uncertainties increase substantially due to the geometric decrease in the detected event rate with ℓ^2 .

Alternatively, the mixing angle can be determined by the integral number of events via Eq. (5.6): Monte-Carlo calculations return $N_0 = 3.8 \times 10^4/\mathrm{MCi}$ and $g = 0.65\,\%$ for $^{51}\mathrm{Cr}$ (55 days), or $N_0 = 2.9 \times 10^4/\mathrm{MCi}$ and $g = 2.3\,\%$ for $^{75}\mathrm{Se}$ (160 days). The achieved sensitivity is only a function of source strength and the number of measurement runs: Fig. 26 shows 90 % ex-

| Nuclide | $T_{1/2} [d]$ | $Q_{\epsilon} [\mathrm{keV}]$ | $E_{\nu} [\mathrm{keV}] (\mathrm{BR})$ | $E_{e,\text{max}} [\text{keV}]$ | Material | ν intensity [Bq] |
|---------------------|---------------|--------------------------------|----------------------------------------|---------------------------------|----------------------|----------------------|
| $^{37}\mathrm{Ar}$ | 35 | 814 | 811 (100%) | 617 | ⁴⁰ Ca, Ar | 8.3×10^{15} |
| $^{51}{ m Cr}$ | 28 | 753 | 747 (90%) | 560 | $^{50}{ m Cr}$ | 2.3×10^{16} |
| $^{75}\mathrm{Se}$ | 120 | 863 | 450 (96%) | 287 | Se | 1.1×10^{14} |
| $^{113}\mathrm{Sn}$ | 116 | 1037 | 617 (98%) | 436 | Sn | 8×10^{11} |
| $^{145}\mathrm{Sm}$ | 340 | 616 | 510 (91%) | 340 | Sm | 2×10^{12} |
| $^{169}\mathrm{Yb}$ | 32 | 910 | 470 (83%) | 304 | Yb | $1.1{	imes}10^{15}$ |

TABLE XV: Potential EC ν_e sources that can be produced by neutron irradiation in nuclear reactors. The half-life $T_{1/2}$, the Q-value of the reaction, the energy E_{ν} of the neutrino line and the corresponding branching ratio BR, as well as the maximum electron recoil energy $E_{e,\text{max}}$ are shown. The achievable neutrino source intensities have been estimated for 1 kg batches of the irradiated elements, assuming natural isotope abundances and a 10-day irradiation with a neutron flux of $5 \times 10^{14} \,\text{n/cm}^2\text{s}$. Neutron-capture cross sections were taken from [267].



Se-75: 1x168d
Se-75: 5x168d
Se-75: 10x168d
Se-75: 10x168d
Cr-51: 1x55d
Cr-51: 1x55d
Cr-51: 1x55d
Cr-51: 10x55d
Se-75: 10x168d
Se-75: 1x168d
Se-75: 1x

FIG. 25: Differential ν -e scattering event rate for a measurement campaign based on a $^{51}\mathrm{Cr}$ source installed on top of LENA (5×55 d, 5 MCi). The dashed lines indicate the statistical uncertainties (1 σ) assuming a bin width of 10 m. A correction for the solid angle has been applied, resulting in an increase of uncertainties with distance. The assumed oscillation amplitude is $\sin^2 2\theta_{13} = 0.17$.

FIG. 26: Upper limits for $\sin^2 2\theta_{13}$ (90% C.L.) as a function of the initial source strength and measurement repetitions. Results for both 51 Cr and 75 Se are shown, considering statistical uncertainties only.

clusion limits for oscillations for both isotopes. ⁷⁵Se reaches by far better limits due to the lower neutrino energy and therefore larger value of g. In this way, sensitivity to $\sin^2 2\theta_{13} \approx 0.1$ could be reached by five runs with a 3.5 MCi Se-source. However, the required exposure will further increase when uncertainties introduced by the subtraction or suppression of backgrounds are considered (Sect. 5.3.5).

In principle, also the oscillation length L_{13} could be determined by oscillometry, although — even for $^{75}\mathrm{Se}$ — the spatial oscillation pattern is only partially contained within the extensions of LENA. The result could be compared with the neutrino energy that is usually well known or that can be measured independently very precisely [269]. For $^{51}\mathrm{Cr}$, the neutrino energy is presently known with a precision of 0.03%. Since Eq. (5.3) is valid if the global-analysis value of $\Delta m_{32}^2 = 2.5 \times 10^{-3}\,\mathrm{eV}^2$ is used, this comparison will be helpful for assessment of the global analysis itself.

Sterile neutrinos, θ_{14} and L_{14} . The LENA detector provides unique sensitivity for the possible fourth

(sterile) neutrino that is introduced by the RAA. Since the new neutrino ν_s is sterile, its existence will manifest in a disappearance of ν_e s into ν_s , the amplitude being governed by the mixing angle θ_{14} . The ν_e survival probability $P_{ee}(\ell, L_{14})$ is given by Eq. (5.1). The best fit values for the mixing parameters are $\sin^2 2\theta_{14} = 0.16$ and $\Delta m_{42}^2 \geq 1.5 \, \text{eV}^2$ [268] (see also [270]).

According to Eq. (5.2), the oscillation length L_{14} should be rather short, $L_{14} \leq 1.24\,\mathrm{m}$ for the case of $^{51}\mathrm{Cr}$. Therefore, the oscillation $\nu_e \leftrightarrow \nu_s$ could be observed several times within the first 10 m from the source. This opens an excellent possibility for direct oscillometry. It is worthwhile to note here that oscillation lengths for active and sterile neutrinos, $L_{13} = 742\,\mathrm{m}$ and $L_{14} = 1.24\,\mathrm{m}$ (both for $^{51}\mathrm{Cr}$) are fully disentangled and can be derived independently.

The differential event number $\mathrm{d}N/\mathrm{d}\ell$ as obtained from Eq. (5.4) is depicted in Fig. 27, assuming the best-fit RAA mixing parameters and a single 55-days run with a $^{51}\mathrm{Cr}$ source. Statistical uncertainties for a bin

width of 1 m are far smaller than the disappearance amplitude.

Like for θ_{13} , we determine the sensitivity to the amplitude $\sin^2 2\theta_{14}$ by the integral event number in LENA, using Eq. (5.6). As the oscillation is fully contained within the detector, g reaches the maximum value of 50%. The resulting sensitivity as a function of source strength and runs is shown in Fig. 28 for $^{51}\mathrm{Cr}$: The high sensitivity of LENA is clearly demonstrated: a single run with a 5 MCi source would be sufficient to exclude the best-fit value of the RAA. Similar results are expected for $^{75}\mathrm{Se}$.

The RAA analysis only gives a lower limit for $\Delta m_{14}^2 \geq 1.5 \,\mathrm{eV^2}$, and therefore an upper limit to the oscillation length $L_{14} \leq 1.24 \,\mathrm{m}$ (for $^{51}\mathrm{Cr}$). As long as L_{14} is large compared to the spatial resolution of about 25 cm, a precise determination of this parameter can be expected. Therefore, the sensitivity for L_{14} will vanish for $\Delta m_{14}^2 \approx 7.5 \,\mathrm{eV^2}$. Due to the lower energy and therefore lower spatial resolution of $^{75}\mathrm{Se}$ - ν recoils, $^{51}\mathrm{Cr}$ seems the better candidate for this search.

5.3.5 Experimental uncertainties

While Sect. 5.3.4 describes the optimum results for oscillometry achievable in LENA, an actual experiment will suffer from a number of uncertainties reducing the sensitivity. In the following, we discuss two main aspects, the uncertainty of the initial source strength and the subtraction of background events from the signal rate.

Source activity. In the calibration campaigns of GALLEX/GNO and SAGE experiments that used strong sources based on $^{51}\mathrm{Cr}~(\sim 2\,\mathrm{MCi})$ and $^{37}\mathrm{Ar}$ (0.4 MCi), great care was given to an exact determination of the source activity [262, 263]. Various methods were used, ranging from precision measurements of source weight and heat emission to direct counting of decays in aliquots of the sources. The greatest accuracy reached for $^{51}\mathrm{Cr}$ was $0.9\,\%$ [262], $0.4\,\%$ in case of ³⁷Ar [263]. While this uncertainty will not play a dominant role for the detection of large oscillation amplitudes as in the case of θ_{14} , it has considerable influence if the expected effect is of the same order of magnitude, i.e. for θ_{13} : However, since L_{13} is known from global analysis, a precise measurement of the neutrino rate in the first $10-20\,\mathrm{m}$ of LENA can be exploited as a normalization for the search in the remaining volume, provided the number of events in the near volume exceeds $\sim 10^4$.

Background subtraction. Independent of the used isotope, solar neutrinos pose an irreducible background for all oscillometric measurements. $^{7}\text{Be-}\nu\text{s}$ will be detected at a rate of ~ 0.5 counts per day and ton, featuring a maximum recoil energy of $665 \,\text{keV}$, only slightly above the spectral maximum of ^{51}Cr . In addition, radioactive impurities inside the scintillation volume have to be considered: ^{14}C sets the energy threshold of detection to $\sim 200 \,\text{keV}$, while traces of the

isotopes ⁸⁵Kr, ²¹⁰Po and ²¹⁰Bi dissolved in the scintillator will cause background contributions over the whole energy range of the source signals [201].

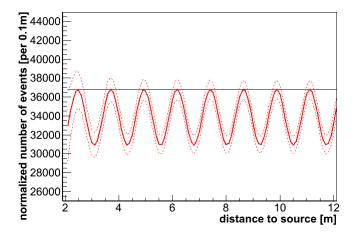
In the ⁷Be analysis of Borexino [201], most of the background contributions are eliminated by pulseshape discrimination and a spectral fit to the signal region, separating the neutrino recoil shoulder from background spectra. A similar technique could be applied in LENA, the efficiency depending on the achieved photoelectron yield and pulse shaping properties. This analysis will be aided by the fact that the EC source can be removed from the detector, providing an exact measurement of the background rates. Nevertheless, the ℓ^2 decrease of the signal rate will mean that the background rate will dominate in the far-region of the detector, considerably enhancing the signal rate uncertainties. This does not assail the search for sterile neutrinos that mainly concentrates on the parts of the detector closest to the source. However, it is a serious issue for θ_{13} -experiments in which the oscillation signature is limited to the far-region. The feasibility of an oscillometric search will depend on the availability of strong sources, background conditions and the efficiency of spectral separation.

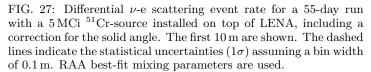
5.3.6 Conclusions

Thanks to its low energy detection threshold $(\sim 200 \,\mathrm{keV})$ and considerable length $(\sim 100 \,\mathrm{m})$, LENA is exceptionally well suited to perform determination of neutrino oscillation parameters. The needed electron-capture source emitting high-intensity monoenergetic and low-energy neutrinos can be produced by neutron irradiation in a nuclear reactor: currently, MCi-sources of 51 Cr and 75 Se seem the most promising candidates. The disappearance of electron neutrinos can be monitored over the full length of the detector by the neutrino-electron scattering event rate. However, radioactive background and the signal of solar ⁷Be neutrinos will reduce the accuracy in the far region of the detector. The resulting oscillometric curve as well as the integral event number potentially allow for an accurate determination of the mixing angles θ_{13} and θ_{14} as well as the associated oscillation lengths L_{13} and L_{14} .

LENA will achieve great sensitivity for the sterile neutrinos predicted by the RAA [268]: The best-fit mixing parameters could be conclusively tested by a single run with a 5-MCi $^{51}\mathrm{Cr}$ -source. Also L_{14} can be determined precisely, provided Δm_{14}^2 is not too large. However, a search for oscillations driven by θ_{13} will be far more demanding: Multiple runs with strong sources as well as excellent detector performance and background conditions would be required to reach a sensitivity in $\sin^2 2\theta_{13}$ that is competitive to current reactor $\bar{\nu}_e$ and long-baseline experiments.

Although not discussed here in detail, a similar experiment can be conducted with a strong antineutrino source, using e.g. ${}^{90}\text{Sr}({}^{90}\text{Y})$ source with a spectral end-





point of 2.3 MeV. While the range of $\bar{\nu}_e$ energies will be limited to the range from 1.8 to 2.3 MeV due to the threshold of the inverse beta decay, this will require an analysis resolved both in space and energy to compensate the slight differences in oscillation length. However, exploiting the final-state coincidence will correspond to a strong reduction of background. This will allow to perform the search for sterile neutrinos also in the $\bar{\nu}$ sector [271]. For θ_{13} and L_{13} , the oscillation baseline will be too long to show significant disappearance within the detector.

5.4 Pion decay at-rest experiment

The DAE δ ALUS (Decay At-rest Experiment for $\delta_{\rm CP}$ studies At the Laboratory for Underground Science) concept [272] proposes a neutrino oscillation experiment on three comparatively short baselines of 1.5, 8 and 20 km. Neutrinos are created by charged pions decaying at rest, which are in turn produced by high-power synchrotrons. Via the decays

$$\pi^+ \to \mu^+ \nu_\mu \mu^+ \to e^+ \nu_e \bar{\nu}_\mu,$$

monoenergetic ν_{μ} as well as spectra of ν_{e} and $\bar{\nu}_{\mu}$ are generated (Fig. 29). The $\bar{\nu}_{\mu}$ energies range to a kinematic maximum of $\sim 50\,\mathrm{MeV}$, matching the relatively short oscillation baselines. The neutrinos propagate from three locations at different distances to a single large-volume detector. The sought-for signal is the appearance of $\bar{\nu}_{e}$ from $\bar{\nu}_{\mu} \to \bar{\nu}_{e}$ oscillations driven by the small mixing angle θ_{13} . Most importantly, the relative rates observed for the medium and far baselines depend on the size of the CP-violating phase δ_{CP} .

The original proposal foresees the LBNE Water

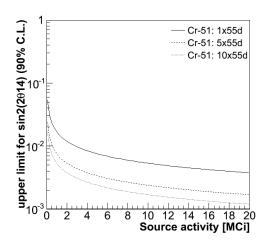


FIG. 28: Upper limits for $\sin^2 2\theta_{14}$ (90% C.L.) as a function of the initial source strength and measurement repetitions. Results for ⁵¹Cr are shown, considering statistical uncertainties only.

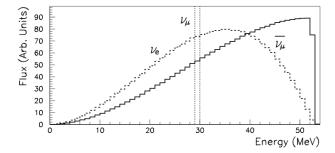


FIG. 29: Energy distribution of neutrinos in a π decay at-rest beam [272].

Cherenkov detector(s) for the $\bar{\nu}_e$ appearance measurement. However, LENA features an intrinsic capability for the identification of inverse beta decay events, offering excellent background discrimination for this channel. The necessary cross-calibration of the neutrino intensities from the three π -decay sources will be possible via neutrino-electron scattering and charged-current reactions on $^{12}\mathrm{C}$. Therefore, a combination of the DAE δ ALUS and LENA programs seems a promising alternative (or extension) to the discussed long-baseline neutrino beam scenarios (Sect. 6.2). However, detailed calculations on the event and background rates as well as the expected sensitivity are needed.

5.5 Neutrinoless double-beta decay

The huge amount of instrumented mass provided by LENA might open the possibility of a large neutrinoless double-beta $(0\nu2\beta)$ decay experiment, based on $^{136}\mathrm{Xe}$ dissolved in the liquid scintillator. The solubility in organic liquid scintillators of $^{136}\mathrm{Xe}$ at atmo-

spheric pressure is about 2% in weight, allowing potentially an experiment with 200 tons of active mass or more. The energy resolution is a very crucial parameter in $0\nu2\beta$ experiments. Therefore, a more dense PMT coverage might be required, at least in the central region of the detector. Further studies are needed to asses the real sensitivity of such an experiment. Nevertheless, this seems the only realistic way for $0\nu2\beta$ experiments at the $100\,\mathrm{t}$ scale, which arguably would be able to attack the normal hierarchy region of neutrino masses.

5.6 Search for other rare processes

The unique expected characteristics of the detector such as ultra low background and large target mass provide the possibility of search for others low energy rare processes [273]. They are searches for nucleon decay into invisible channels $N \to 2\nu$ and $NN \to 2\nu$ [274], solar neutrino decay $\nu_H \to \nu_L + \gamma$ [275], heavy neutrino emission in ⁸B-beta decay [276] and high energy solar axions [277, 278]. Pauli Exclusion Principle in nuclei [279] and electron stability [280] can be tested at more high level. The precise measurements of solar neutrino-electron elastic scattering and excitation of nuclear levels by neutral currents allow to study non standard neutrino interactions [281–283].

6 GeV physics

While the emphasis of the LENA physics program is on low-energy neutrinos ($E < 100\,\mathrm{MeV}$), the experiment can also contribute to several aspects of neutrino and particle physics associated to GeV energies. Actually, the search for proton decay into kaon and antineutrino was one of the first items considered to play an integral part in the LENA concept, since the visibility of the kaon's energy deposition in the scintillator highly increases the detection efficiency substantially in comparison to water Cherenkov detectors (Sec. 6.1).

In the last years, it also became evident that liquidscintillator detectors will be a serious option for the use as a far detector in a long-baseline neutrino beam experiment, and for the investigation of atmospheric neutrino oscillations. An overview of possible neutrino beam experiments and the information that could be won from atmospheric neutrinos are outlined in Secs. 6.2 and 6.3, respectively.

6.1 Nucleon decay search

Due to the large target mass and the intended long measurement time, LENA offers the opportunity to search for nucleon decays. Currently, the best limits on proton lifetime are hold by Super-Kamiokande [284, 285], and it seems not likely that LENA will substantially improve the limit for $p \to \pi^0 e^+$. However, the sensitivity for the decay mode $p \to K^+\bar{\nu}$ is an order of magnitude larger than in water Cherenkov detectors. Moreover, the search in LENA is expected to be background-free for about 10 years, allowing to set a limit of $\tau_p > 4 \times 10^{34} \, \mathrm{yrs}$ (90 % C.L.) if no event is observed after this period [286]. This already probes a significant fraction of the proton lifetime range predicted by SUSY theories [287, 288].

6.1.1 Theoretical predictions

In the standard model of particle physics, protons are stable. This is a consequence of the baryon number (B) conservation which has actually been introduced empirically into the model. It is interesting to realize that there is no fundamental gauge symmetry which generates the conservation of B. For this reason, the validity of B-conservation can be considered as an experimental question. However, several theories beyond the standard model actually predict an instability of the proton:

GUT SU(5). In the minimal Grand Unified Theory SU(5), $M_x \sim 10^{15} \, \mathrm{GeV/c^2}$, the predicted lifetime is $\tau_{p \to \pi^0 e^+} = 10^{29} \, \mathrm{years}$. The first generation of large water-Cherenkov detectors motivated by this prediction observed no evidence of proton decay in the $p \to \pi^0 e^+$ mode and therefore ruled out the model. The lifetime of the proton largely depends on the mass scale of the super-heavy particles mediating the decay process (X and Y bosons). Further extensions of

the SU(5) model predict a longer proton-decay lifetime with a larger uncertainty, typically from 10^{30} to 10^{36} years [289].

GUT SO(10). The proton lifetime predicted by the SO(10) extension of the SU(5) model is around $10^{32\pm1}$ yrs for non-supersymmetric models and $10^{34\pm1.5}$ yrs if Supersymmetry is included [290].

SUSY SU(5). In the minimal supersymmetric SU(5) model, the dominant decay modes of the proton involve pseudo-scalar bosons and anti-leptons [291]:

$$K^{+}\bar{\nu}, \ \pi^{+}\bar{\nu}, \ K^{0}e^{+}, \ K^{0}\mu^{+}, \ \pi^{0}e^{+}...$$
 (6.1)

where the relative strengths depend on the specific exchange of the SUSY particles involved. However, in most of the models the proton-decay channel $p \to K^+\bar{\nu}$ is favored [287, 288, 291, 292]. The predictions concerning the lifetime of the proton are in the order of 10^{33} to 10^{34} years [287, 288].

6.1.2 Detection mechanism

Within the target volume of LENA, about 1.6×10^{34} protons, both from carbon and hydrogen nuclei, are candidates for the decay. This number has been calculated for PXE (Sect. 2.3), which is assumed as reference in the following. As all decay particles must be contained inside the active volume, the fiducial volume is about 5 % smaller. In the case of LAB, the proton number will be further reduced by about 6 % due to its lower density (see also Tab. I).

In the case of protons from hydrogen nuclei ($\sim 0.25 \times 10^{34}$ protons in the fiducial volume of LENA), the proton can be assumed at rest. Therefore, the proton decay $p \to K^+ \bar{\nu}$ can be considered as a two-body decay problem, where K^+ and $\bar{\nu}$ always receive the same energy. The energy corresponding to the mass of the proton, $m_p = 938.3\,\mathrm{MeV}$ is thereby given to the decay products. Using relativistic kinematics, it can be calculated that the particles receive fixed kinetic energies, the antineutrino 339 MeV and the kaon 105 MeV.

The antineutrino escapes without producing any detectable signal. However, the large sensitivity of LENA for this decay channel arises from the visibility of the ionization signal generated by the (kinetic) energy deposition of the kaon. A water Cherenkov detector is blind to this signal as the kaon is produced below the Cherenkov threshold in water; only the secondary decay particles are visible, greatly reducing the detection sensitivity.

In LENA, the prompt signal of the decelerating kaon is followed by the signal arising from the decay particle(s): After $\tau_{K^+} = 12.8 \,\mathrm{ns}$, the kaon decays either by $K^+ \to \mu^+ \nu_\mu$ (63.43%) or by $K^+ \to \pi^+ \pi^0$ (21.13%). In 90% of these cases, the kaon decays at rest [293]. If so, the second signal is again monoenergetic, either

corresponding to the 152 MeV kinetic energy of the μ^+ or 246 MeV from the kinetic energy of the π^+ and the rest mass of the π^0 (which decays into two gamma rays creating electromagnetic showers). A third signal arising from the decay of the muon will be observed with a large delay ($\tau_{\mu^+}=2.2\,\mu s$). A more detailed discussion can be found in [294].

If the proton decays inside a carbon nucleus $(\sim 1.2 \times 10^{34} \text{ protons})$ in the fiducial volume), further nuclear effects have to be considered. First of all, since the protons are bound to the nucleus, their effective mass will be reduced by the nuclear binding energy E_b , 37 MeV and 16 MeV for protons in s-state and p-states, respectively. Secondly, decay kinematics will be altered compared to free protons due to the Fermi motion of the proton. The Fermi momenta in carbon have been measured by electron scattering on 12 C [295]. The maximum momentum is about 250 MeV/c. A range for the effective kinetic energy of the kaon has been derived by Monte Carlo simulations: (25.1-198.8) MeV for the s-state and (30.0-207.2) MeV for the p-state [294].

In any case, the experimental signature of the proton decay in LENA is not substantially affected by nuclear effects or the kaon decay mode: A coincidence signal arising from the kinetic energy deposited by the kaon and from the delayed energy deposit of its decay particles will be observed.

6.1.3 Background rejection

The main background source in the energy range of the proton decay are atmospheric muon neutrinos ν_{μ} . Via weak charge-current interactions, these ν_{μ} create μ inside the detector, a substantial fraction in the energy range relevant for the proton decay search. Moreover, additional kaons can be produced in deep inelastic scattering reactions at higher ν_{μ} . In the following, the arising background rates and possible rejection cuts are shortly outlined. For a thorough discussion, see [294].

Muon events. The rate of muon events from atmospheric neutrinos in the relevant energy range can be derived from Super-Kamiokande measurements [293]. At Pyhäsalmi, the rate corresponds to 1190.4 ν_{μ} -induced muons per year [294].

In order to distinguish the real proton decay signals from muon background events, a pulse shape analysis can be applied. MC simulations show that the kaon deposits its energy within 1.2 ns, leading to a fast but resolvable coincidence with the kaon decay products after τ_{K^+} (Sec. 6.1.2). A typical time profile is shown in Fig. 30. This double signature can be used to discriminate atmospheric ν_{μ} events as long as the kaon decay is sufficiently delayed to produce a discernible double signal, i.e. the delay is large compared to the time resolution of the detector.

In the analysis presented in [294], signal and background events are discriminated via the signal rise

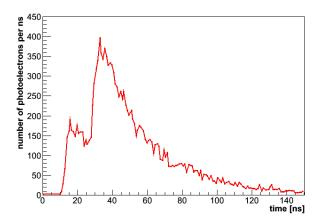


FIG. 30: Signature of the proton decay into kaon and antineutrino in LENA, based on the analog sum of all PMT channels. The prompt signal is generated by the deceleration of the kaon. After a delay of (in this case) 14 ns, the second peak is caused by its decay particles [294].

time. No time-of-flight correction is applied. Based on 2×10^4 proton decay and muon events in the relevant energy regime, an analysis cut can be defined that rejects all muons and retains a detection efficiency of $\varepsilon_p\approx65\,\%$ for proton decay. The sensitivity ε_p is an order of magnitude larger than the one obtained in the Super-Kamiokande analysis, corresponding to a similar increase in the proton lifetime limit.

The corresponding background rejection efficiency is at least $\varepsilon_{\mu} \geq 1-5\times 10^{-5}$. This results in an upper limit of ~ 0.05 muon events per year that are misidentified as proton decay events.

The prominence of the double-peak signature generated by the kaon and decay particles depends on the performance of the liquid scintillator. The two crucial parameters are the optical transparency, especially the scattering length, and the fast fluorescence time constant τ_1 discussed in Secs. 2.3 and 3.1. Moreover, there is also a dependence on the position of the event within the detection volume. The studies performed in [294] used a fixed value of $\tau_1 = 3.5 \,\mathrm{ns}$ (similar to PXE) and varied the light propagation parameters as well as the vertex position. Assuming reasonable values for absorption and scattering lengths, ε_p is changing only on a level of a few percent. An LAB-based scintillator might feature a slightly lower efficiency due to the larger $\tau_1 = 5.2 \,\mathrm{ns}$. A study performed using a pessimistic value of $\tau_1 = 6 \, \text{ns}$ returned an efficiency of $\varepsilon_p = 58 \% [296].$

Hadronic event. In case of charged current reactions of atmospheric ν_{μ} 's at larger energies, hadrons can be produced along with the final state muon. These events are dangerous if they are able to mimic the double signature of the proton decay. While this is not the case in pion and hyperon production, interaction modes creating an additional kaon in the final state may be mistaken as signal events [297]. In principle,

these events can be discriminated by the additional decay electron of the muon created in the CC reaction. However, this signal is sometimes covered by the muon signal itself: Monte Carlo simulations return an upper limit of 0.06 irreducible background events per year for this channel.

6.1.4 Proton decay sensitivity

Based on the efficiencies of the rise time cut, the sensitivity of LENA for the proton decay search can be determined. The observed activity due to proton decays is given by the expression:

$$A = \varepsilon_p N_p t_m / \tau_p \tag{6.2}$$

where $\varepsilon_p = 0.65$ is the efficiency, $N_p = 1.45 \times 10^{34}$ is the number of protons in the fiducial volume, t_m is the measurement time and τ_p is the lifetime of the proton.

If the proton lifetime corresponds to the current best limit to this channel by Super-Kamiokande, ($\tau_p = 2.3 \cdot 10^{33} \text{ yrs}$) [285], about 40.7 proton decay events will be observed in LENA in a measurement time of ten years.

For establishing a new lower limit on proton lifetime, the number of background events observed over the measurement time is the main issue. Combining the expected background rates from atmospheric neutrino-induced muon and kaon production, a rate of 0.11 background events per year or 1.1 events in 10 years can be obtained. This result is an upper limit on the expected background rate [294].

In case there is no signal observed in LENA within these ten years, the lower limit for the lifetime of the proton will be placed at $\tau_p > 4 \times 10^{34} \, \mathrm{yrs}$ at 90 % C.L. If one candidate is detected, the lower limit will be reduced to $\tau_p > 3 \times 10^{34} \, \mathrm{yrs}$ (90 % C.L.), featuring a 32 % probability that this event is due to background [294].

6.1.5 Conclusions

The MC studies carried out in [294] determine the efficiency for the proton decay search in LENA to $\sim 65\%$. Based on this, a new lower limit for the proton lifetime of $\tau > 4\times 10^{34}\,\mathrm{yrs}$ (at 90% C.L.) can be reached if no proton decay event is observed within ten years. The high efficiency is based on the distinct pulse shape of the proton decay mode $p\to K^+\bar{\nu}$ in LENA. Since the values predicted by the favored theories for the proton decay in this channel are of the order of the value resulting from this analysis [287, 288], it is obvious that LENA measurements would have a deep impact on the proton decay research field.

LENA might also provide relevant sensitivity levels to other nucleon decay channels. While the analysis presented here is independent of the tracking capabilities of the detector (Sect. 3.3), in others (e.g. $p \rightarrow \pi^0 e^+$) the possibility of reconstructing the decay vertex might be necessary to discriminate background signals. However, these aspects require further studies.

6.2 Long-baseline neutrino beams

Accelerator-based neutrino beam experiments might prove to be the only viable way to determine the value of the CP-violating phase $\delta_{\rm CP}$ in the leptonic sector and the neutrino mass hierarchy. The oscillation baselines discussed today range from hundreds to thousands of km, corresponding to GeV neutrino energies. In spite of its focus on low-energy neutrinos, LENA might serve as a far detector for such an experiment. We review general properties of future beam experiments and discuss both a conventional neutrino beam to Pyhäsalmi and a beta-beam to Fréjus in the context of the tracking capabilities of LENA.

6.2.1 Concept and goals

During the last decade we witnessed drastic changes in our understanding of neutrinos. A number of experiments have shown that neutrinos violate lepton flavor through oscillations and therefore must have mass. But despite the large progress many fundamental questions remain unanswered. Some of these questions can be answered by sending an artificial neutrino beam over a long distance (several 100 km) to LENA. This is the subject of this chapter. The questions that can be answered with a neutrino-beam are:

- What is the value of the last unknown mixing angle θ_{13} 8?
- What is the hierarchy of the neutrino masses (sign of θ_{23})?
- Is the mixing angle θ_{23} maximal?
- Do neutrinos violate the CP symmetry?

A number of other experiments are trying to find the value of θ_{13} . These are reactor neutrino experiments (DoubleChooz, DayaBay, Reno) and long-baseline experiments (Minos, T2K). First indications of a value between 5 and 10 degrees have been found. The value is important to see the pattern of neutrino mixing and to understand the sensitivity of most other measurements. Even if measurements are achieved in the near future, LENA will still provide one of the most precise measurement of θ_{13} and similarly of θ_{23} . To our current knowledge θ_{23} is consistent with maximum mixing for 45°. Here precision is important to understand whether θ_{23} is exactly maximal or 'just' accidentally close to 45°. Furthermore we can determine the sign of $\sin \theta_{23}$ and therefore the mass hierarchy.

But the most important goal from these measurements is the search for CP-violation in neutrino oscil-

⁸ There are first indications for a non-zero value of θ_{13} from the T2K, Minos, DoubleChooz experiments. Even if these indications turn out to be valid, LENA will still provide one of the most precise measurements of θ_{13} .

lations. Today we know that two of the three mixing angles are substantially larger in neutrino mixing compared to the quark mixing, allowing for much larger CP-violation in the lepton sector. The relevant quantity – Jarlskog's determinant – is approximately $4 \cdot 10^{-5}$ for the quarks and $0.028 \sin \delta$ for the leptons, if we assume a value of 5° for θ_{13} , not far below the current limits. The CP-violating phase δ is unknown today. Its measurement will be the prime goal.

Moreover, matter effects modify the survival probabilities of ν and $\bar{\nu}$ for beams over very long distances. The sign of this change can in principle be exploited to determine the neutrino mass hierarchy. However, the combined effects of CP violation and matter might be hard to disentangle.

Artificial neutrino beams are produced from the decay of certain unstable particles, emitting neutrinos in their decay. High intensity beams of the mother particle are produced and directed towards LENA, creating a more or less collimated neutrino beam. The neutrino beam travels through the earth while all other beam particles are absorbed. The technologies to produce neutrino beams may be split into three classes.

In so-called **conventional neutrino beams** a high intensity proton beam is directed onto a target. In the induced hadronic interactions pions are produced which subsequently decay as $\pi \to \mu \nu_{\mu}$. Only the charged pions contribute. Magnetic horns focus pions of one charge in the direction of LENA and defocus the other charge. By switching the polarity of the horns one may choose between neutrinos ν_{μ} and anti-neutrinos $\bar{\nu}_{\mu}$. The beam is broad in energy and has a small contamination from electron-neutrinos.

Beta-beams emerge from the decay of radioactive ions which are accelerated and stored in a storage ring with a straight section pointing towards the detector. Accelerating β^+ emitters produces a beam of ν_e s and β^- emitters $\bar{\nu}_e$ s. Producing these ions in sufficient quantity is a technological challenge. An accelerator complex is needed to accelerate the ions to high energies. The beam is well focused, broad in energy and pure in flavor.

A neutrino factory produces pions in the technology of the conventional neutrino beam. But now the muons from the decay of the pions are captured, reformed into a beam and accelerated. From the decay of negative muons $(\mu^- \to e^- \bar{\nu}_e \nu_\mu)$ a neutrino beam with two flavors is created. Accelerating positive muons creates the opposite flavors. The beam is higher in energy, somewhat less focused and pure in its two flavors.

The first two technologies are described in more details in the following sections. The neutrino factory is not pursued further as it needs a magnetized detector to distinguish ν from $\bar{\nu}$ interactions. It is unlikely that

LENA will be magnetized because of the negative effect on the PMT performance. There might be the possibility to use recoil neutrons and protons to identify ν and $\bar{\nu}$. However, further MC studies are needed on this aspect.

6.2.2 Conventional neutrino beam

For the beam source, the most evident candidate is SPS at CERN, producing a beam of 400 GeV protons. The current maximum power is 300 kW, a 400 kW update is intended. Using the planned PS2 with SPS will also permit to increase the proton power to 1.2 MW (by 2016). In case of other future upgrades in the proton production chain, other options may be available. To produce neutrinos of 3–5 GeV by pion (and kaon) decay we need at least 20 GeV protons. Larger energies may produce more flux, but on the other hand the high-energy tail may induce more neutral current background.

Neutrinos are produced via decays of pions and kaons whose fractions are typically 10 pions for one kaon. The decay modes are:

$$\pi^{+} \rightarrow \mu^{+}\nu_{\mu} \qquad (99.98\%)$$

$$e^{+}\nu_{e} \qquad (0.01\%)$$

$$K^{+} \rightarrow \mu^{+}\nu_{\mu} \qquad (63.4\%)$$

$$e^{+}\nu_{e} \qquad (0.0015\%)$$

$$\pi^{0}e^{+}\nu_{e} \qquad (5\%)$$

$$\pi^{0}\mu^{+}\nu_{\mu} \qquad (3\%)$$

Neutrinos are also produced by the muon decay, though this is mainly background:

$$\mu^+ \rightarrow e^+ \nu_e \overline{\nu}_\mu$$

Independent of the initial proton energy, the π spectra are always peaked at just below 500 MeV (Fig. 31). The flux depends quite linearly on both proton energy and luminosity. The resulting ν spectra feature a maximum energy of $E_{\rm max}=0.43E_{\pi}$ or $E_{\rm max}=0.95E_K$, respectively. The shape of the ν spectrum in forward direction depends also on the magnetic focusing system for $\pi/{\rm K}$'s. It determines the number and spectrum of the pions entering the decay pipe. Optimizations and simulations for the beam are being made elsewhere [298, 299]. Fig. 32 depicts some sample spectra from those simulations.

Using the CNGS beam as an example, the ν_{μ} beam is 97% pure, with small admixtures of ν_{e} (1%), $\bar{\nu}_{e}$ (0.1%) and $\bar{\nu}_{\mu}$ (2%). The $\bar{\nu}_{\mu}$ would feature equal but opposite contamination. The beam will be run in two phases, one with positive focus, (CP⁺) and other with negative focus (CP⁻). Asymmetrical running times might be used, e.g. 2 yrs (ν) and 6 yrs ($\bar{\nu}$), because of the lower cross section of $\bar{\nu}$ s.

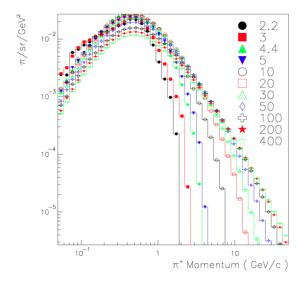


FIG. 31: Simulated pion spectra (flux/proton energy), for different proton energies from [300]. To get 4 GeV neutrinos we need at least 10 GeV pions and consequently 15 GeV protons, though at least 20 GeV proton beam would be preferred. 5 GeV proton beam will give neutrinos of 1–2 GeV and below.

| accelerator | | SPS | 5 | PS2 |
|---------------------------------------------|----------------------|-----------------|------------|-----|
| | old | ${\it upgrade}$ | with $PS2$ | |
| beam enegy [GeV] | 400 | 400 | 400 | 50 |
| $pot [10^{19}/y]$ | 7.6 | 11 | 33 | |
| $E_p N_{pot}$ [10 ²² GeV pot yr] | 3 | 4.4 | 13.2 | |
| Beam power [MW] | 0.3 | 0.4 | 1.2 | 0.4 |

TABLE XVI: Assumed properties of potential accelerators to be used as the neutrino source: The currently running SPS (old), a possible upgrade of SPS, SPS combined with PS2 (planned for 2016), and the PS2 on its own.

6.2.3 Beta-beams

For beta-beams, the choice of isotopes depends on the baseline. Potential ions are listed in Tab. XVII. 6 He and 18 Ne are considered in case of the short baseline from CERN to Fréjus. In contrast, 8 Li and 8 B are the best choice for a large baselines such as CERN to Pyhäsalmi as both isotopes feature relatively high Q-values of about 13 MeV. The maximum neutrino energy is given by the relativistic γ factor at production times Q. For example, with the SPS (450 GeV p^+ energy), the baseline for a detector at the first oscillation maximum is 1100 km and 2100 km for the two isotopes. The baseline from CERN to Pyhäsalmi is 2300 km. It is obvious that a beta beam to Pyhäsalmi would be technically very demanding, and we primarily consider the CERN-Fréjus baseline in the following.

Fig. 33 shows the layout of a beta-beam facility at CERN [299]. Radioactive ions are produced as neutral gas, ionized in an ECR source and accelerated. The acceleration starts with a LINAC and a rapid cycling synchrotron and continues with the existing PS and

| type | isotope | \mathbf{Z} | A | A/Z | $T_{1/2}$ | Q_{β} | $\langle E_{\nu}^* \rangle$ | $\langle E_{\nu}^{lab} \rangle$ |
|------------------------|------------------|--------------|----|-----|-----------|-------------|-----------------------------|---------------------------------|
| | | | | | [sec] | [MeV] | [MeV] | [GeV] |
| $\overline{(\beta^+)}$ | $^{8}\mathrm{B}$ | 5 | 8 | 1.6 | 0.77 | 13.9 | 7.37 | 4.15 |
| | $^{18}{ m Ne}$ | 10 | 18 | 1.8 | 1.67 | 3.4 | 1.86 | 0.93 |
| $\overline{(\beta^-)}$ | ⁶ He | 2 | 6 | 3.0 | 0.81 | 3.5 | 1.94 | 0.58 |
| | ⁸ Li | 3 | 8 | 2.7 | 0.84 | 13.0 | 6.72 | 2.27 |

TABLE XVII: Potential isotopes for the creation of a betabeam to LENA. $\langle E_{\nu}^* \rangle$ is measured in the rest frame of the decaying isotope.

SPS machines. Finally, the ions are injected into a decay ring with a straight section to the detector. Ions are continuously injected into the decay ring which is running at fixed energy. The intensity goal is to direct in the order of 10^{18} neutrinos to the detector per year.

Even for short baselines, the beta-beam concept poses technological challenges. The biggest is the production, collection and ionization of a sufficient number of isotopes. A number of different concepts are discussed. The ISOL method is considered in the EURISOL study, production in a ring was proposed in [301], and for some isotopes direct production with a deuteron beam is possible [302]. Other challenges are the injection and storage of such a large number of ions in the decay ring especially for rings with high γ and the collimation of the decay losses in the accelerators.

6.2.4 Synergies and perspectives

At the time LENA will start data taking, the value of θ_{13} might be already established. If it is not too small, LENA might stand a good chance to discover CP-violation by determining the phase $\delta_{\rm CP}$ in the PMNS matrix. In a long-baseline oscillation experiment, $\delta_{\rm CP}$ exhibits itself by different oscillation probabilities for ν and $\bar{\nu}$.

Conventional Beam to Pyhäsalmi. In a conventional $\nu_{\mu}/\bar{\nu}_{\mu}$ beam, $\mathcal{P}(\nu_{\mu} \to \nu_{e})$ will be different from $\mathcal{P}(\bar{\nu}_{\mu} \to \bar{\nu}_{e})$. To discover this difference, the beam is operated for a certain amount of time with ν s and then a matching amount with $\bar{\nu}$ s. For Pyhäsalmi, the beam will have to travel along a relatively long baseline (>1000 km). In this case, oscillation probabilities in the far detector are changed by the Earth matter effect: In fact, ν_e and $\bar{\nu}_e$ are affected differently due to their different interaction cross sections with the electrons contained in terrestrial matter. The sign of the changes depends on the neutrino mass hierarchy. This is a disadvantage in view of a clear determination of $\delta_{\rm CP}$, but also offers the opportunity to discover both CP violation and mass hierarchy at the same time. The possible degeneracy might be resolved by using two different baselines or a common analysis with other experiments.

The conventional beam is an appearance experiment $\nu_{\mu} \rightarrow \nu_{e}$ at the far detector. As presented in Sect. 3.3, LENA features excellent flavor identification and bet-

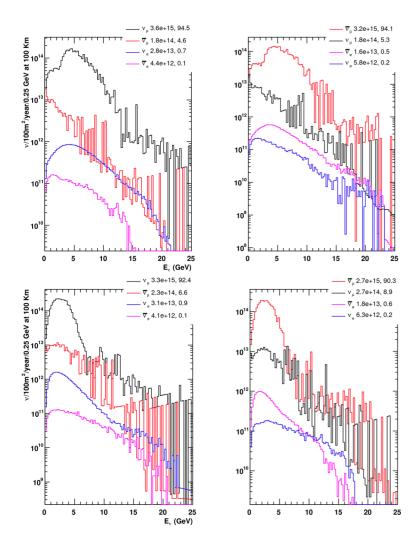


FIG. 32: Recent neutrino spectra from a conventional beam by Longhin. Left column: neutrino mode; right coulumn: anti-neutrino mode. The configuration in the upper plots is optimized for long-distances (> 2000 km) and the lower plots for medium-distance (1000 km). The flux of each flavour is indicated on the plot in units of neutrinos per $100m^2$ and year at a distance of 100 km from the target and as a relative fraction of the total flux in percent.

ter than 5% energy reconstruction for energies above 1 GeV. However, backgrounds due to NC π^0 production play an important role in determining the sensitivity for $\delta_{\rm CP}$ and the mass hierarchy. Further studies on the discrimination of this background are necessary.

Beta-Beam to Fréjus. Alternatively, if one is mainly interested in δ_{CP} or θ_{13} turns out to be small, a beta-beam over the short distance from CERN to Fréjus might prove the better option. For a beta-beam, θ_{13} is found by the appearance signal of ν_{μ} s at the far detector, and δ_{CP} by the comparison of the oscillation probabilities $\mathcal{P}(\nu_e \to \nu_\mu)$ and $\mathcal{P}(\bar{\nu}_e \to \bar{\nu}_\mu)$. Therefore, it is necessary to reliably isolate the weak ν_μ signal from the large number of ν_e events. The reconstruction studies presented in Sect. 3.3 indicate an excellent rejection efficiency for quasi-elastic ν_e events and a reliable ν_μ vertex reconstruction if the energy of the final state muon exceeds 200 MeV. However,

the discrimination efficiencies for NC/CC backgrounds producing a charged pion in the final state has not been evaluated yet.

In case of a combination of conventional and beta beam, the availability of beams of $\nu_e/\bar{\nu}_e$ and $\nu_\mu\bar{\nu}_\mu$ allow to test even more fundamental symmetries: T- or even CPT-invariance. T-invariance can be tested by comparing for example $\mathcal{P}\left(\nu_\mu \to \nu_e\right)$ with $\mathcal{P}\left(\nu_e \to \nu_\mu\right)$. If CPT is conserved, a discovery of CP-violation must be accompanied by break-down of T-invariance. The CPT-symmetry can be tested in the comparison of $\mathcal{P}\left(\nu_\mu \to \nu_e\right)$ with $\mathcal{P}\left(\bar{\nu}_e \to \bar{\nu}_\mu\right)$. It might be reasonable to start with either conventional or beta-beam to search for CP-violation, and to add the second beam if CP-violation is observed.

Extensive studies on the discovery range of CP-violation with LENA are still missing. A few beam configurations have been simulated with GLoBES [303, 304]. See for example [305, 306]. The existing

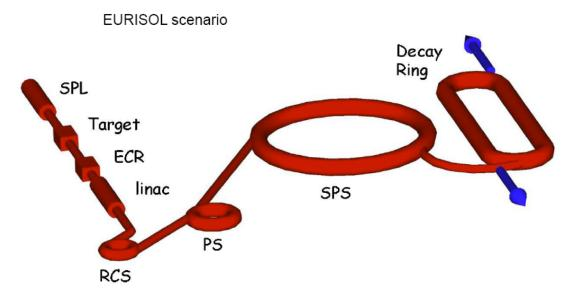


FIG. 33: Conceptual layout of a beta-beam facility at CERN from the EURISOL design study.

simulations show that for not too small values of θ_{13} a substantial fraction of the parameter space (typically 60 to 80%) of the CP-violating phase δ can be covered. Typically the sensitivity is good for values of $\sin^2 2\theta_{13}$ down to 0.01 and then starts to diminish below.

6.3 Atmospheric neutrinos

Based on the current status of the tracking studies presented in Sect. 3.3, LENA also offers the opportunity to investigate atmospheric neutrinos. The large volume substantially extends the sensitivity of previous large-volume liquid-scintillator detectors to the multi-GeV region, filling the energy-gap between previous underground experiments and high energy neutrino telescopes which become sensitive above 10 GeV.

Compared to Water-Cherenkov detectors a good energy resolution is expected up to 20 GeV and even above. We therefore expect a good measurement of the flux and angular spectrum of atmospheric neutrinos up to a few tens of GeV.

These measurements will depend on the ability to identify the neutrino flavor in charged current interactions and to identify simultaneously the neutral current interaction rate for the total flux normalization. The separation of neutral currents from ν_e is based on the separation of π^0 from electrons, while the discrimination of charged pions from muons must rely on the identification of the π^{\pm} decay. The performance of LENA regarding these issues is still under study (Sect. 3.3).

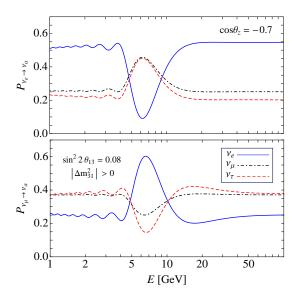
The phenomenology of atmospheric neutrinos is rich in the multi-GeV region in particular with respect to oscillations [307, 308]. The measurement of the direction and energy of the incoming neutrino will establish a long baseline experiment with variable baselines

from a few tens of kilometers for neutrinos from above to more than $12\,000\,\mathrm{km}$ for vertically up-going neutrinos originating from air showers on the other side of the Earth.

For vertical muon neutrinos the survival probability of oscillates with a broad minimum at about 20–25 GeV and increases back to unity above that [307]. Towards the horizon this 1st oscillation shifts to smaller energy down to 1 GeV and the higher order minima at lower energy do likewise. The good energy resolution and statistics of LENA may allow to measure the zebra-shaped patterns of alternating oscillation minima and maxima with unprecedented resolution. This will allow to measure θ_{23} and Δm_{23}^2 to a high precision and hence, to probe the oscillation hypothesis in a previously not tested parameter region.

Correlated to the disappearance of muon neutrinos, we expect the appearance of tau neutrinos. Again, this would provide a unique tool to study the parameter space and verify the oscillations of neutrinos. The ability to utilize the ν_{τ} detection channel strongly depends on the ability of LENA to identify and separate tau neutrinos, which do, however, appear at a substantially higher rate than e.g. backgrounds from atmospheric ν_e or neutral current interactions: Above a few GeV, the ratio $R_{\mu e}$ of ν_{μ} to ν_e fluxes increases from $R_{\mu e}\approx 2$ at 1 GeV to $R_{\mu e}\approx 5-10$ at a few tens of GeV.

Very interesting structures in the zenith dependent oscillation probabilities appear, if also matter oscillations are taken into account [308, 309]. For nadir angles $\theta < 33^{\circ}$ the neutrinos have travelled through the core of the Earth and a strong resonance pattern appears, e.g. with maximum disappearance of ν_e at about 3 GeV. For neutrinos not crossing the core the



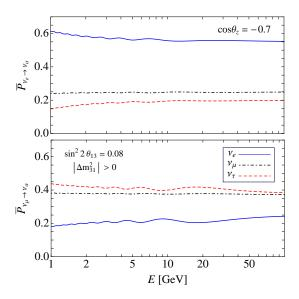


FIG. 34: Flavor conversion probabilities for neutrinos (left panel) and antineutrinos (right panel) for $\cos\theta = -0.7$ versus the (anti) neutrino energy. Both the $\nu_e \to \nu_\alpha$ ($\bar{\nu}_e \to \bar{\nu}_\alpha$) and $\nu_\mu \to \nu_\alpha$ ($\bar{\nu}_\mu \to \bar{\nu}_\alpha$) probabilities are plotted. We use normal hierarchy of ν masses and a vanishing CP phase along with the best-fit oscillation parameters (see text for details).

effect abruptly shifts to larger energies. The amplitude of the above structures depend on θ_{13} and differs for neutrinos and anti-neutrinos. The dependence on the CP phase and δ is small. A change in hierarchy switches the resonance pattern from neutrinos to antineutrinos resulting in different event rates between the normal and inverted hierarchies. The difference arises because of a smaller flux and cross-section for antineutrinos than neutrinos [307]. A complete study of the performance of LENA regarding neutrino mass hierarchy measurements is under development.

Fig. 34, extracted from [310], depicts the conversion probabilities for neutrinos (left panel) and antineutrinos (right panel). The Preliminary Reference Earth Model [248] is used for the density profile inside the Earth. The assumed input ν mixing parameters are:

$$\begin{split} \Delta m_{31}^2 &= 2.4 \times 10^{-3} \mathrm{eV}^2, \\ \Delta m_{21}^2 &= 8 \times 10^{-5} \mathrm{eV}^2, \\ \sin^2 \theta_{12} &= 0.31, \\ \theta_{23} &= \pi/4, \\ \sin^2 \theta_{13} &= 0.02. \end{split}$$

The CP violating phase is set to $\delta = 0$. We con-

sider normal ν mass hierarchy only and $\cos \theta = -0.7$. The upper and lower plots correspond to $\nu_e \rightarrow \nu_\alpha$ $(\bar{\nu}_e \to \bar{\nu}_\alpha)$ and $\nu_\mu \to \nu_\alpha \ (\bar{\nu}_\mu \to \bar{\nu}_\alpha)$ conversions, respectively. The anti-neutrino conversion probabilities are not affected by matter in case of normal ν mass hierarchy and vacuum conversion formalism apply. For this value of the nadir angle, ν 's do not pass through the Earth's core. Conversions mostly take place in the mantle with an average density of $\langle \rho \rangle \sim 5 \,\mathrm{g \, cm^{-3}}$. The dip at ${\sim}6\,{\rm GeV}$ for $P_{\nu_e\to\nu_e}$ in Fig. 34 (left panel, upper plot) corresponds to the 1-3 or high MSW resonance energy $E_H = \Delta m_{13}^2 \cos 2\theta_{13}/(2\sqrt{2}G_F\langle\rho\rangle) \approx 6 \text{ GeV}.$ The width of the dip is $2 \tan 2\theta_{13} E_H \approx 3.6 \,\text{GeV}$. At energies $\gg E_H$, the conversion probabilities are dominated by vacuum oscillation. A complete study of the performance of LENA regarding neutrino mass hierarchy measurements is under development.

A high statistics measurement with good energyand angular resolution and flavor identification as it is anticipated by LENA has the opportunity to use atmospheric neutrinos as a new tool for science ranging from precision neutrino physics to an improved understanding of the Earth's interior.

7 Conclusions

Liquid scintillator is a very attractive detection target for the next generation of large-volume neutrino observatories:

- Availability. The organic liquids that serve as the primary materials of the scintillator are used in very large quantities in industry. Therefore, they are both economically produced and easily available. Due to the large market, their industrial re-use is easy.
- Performance. The light yield of organic liquid scintillators is roughly 50 times higher than the light emission in water by the Cherenkov effect. It was demonstrated in Borexino that extremely high levels of radiopurity can be reached in liquid scintillators. This provides the opportunity to search for very rare events at the energy scale of natural radioactivity (down to 200 keV), in particular for low energy neutrino astronomy and neutrino geology.
- Detection channels. Besides electrons and protons, organic liquids offer ¹²C (and ¹³C) as target material for neutrino interactions. The multitude of interaction channels is the base for a spectroscopic measurement differentiating between the flavors of neutrinos and anti-neutrinos. This might be crucial for investigating the complex neutrino signature of a Supernova explosion. In such an event, neutrino-matter as well as neutrino-neutrino interactions might give rise to extensive swaps and distortions of the initial flavor spectra.
- GeV tracking. Recent investigations of the photon arrival times for GeV particles in a homogenous large-volume scintillation detector indicate an unexpected accuracy of directional information and particle identification. These parameters are very well determined for track lengths that exceed several tens of centimeters, corresponding to particle energies of several hundred MeV.
- Versatility. The detection sensitivity in a largevolume scintillation detector covers an energy range reaching from sub-MeV energies to the scale of several GeV, providing access to a large range of topics in neutrino physics, geology and astronomy.

In this work, we have presented a broad variety of scientific research areas that can be addressed by a liquid-scintillator detector. In the context of a European Large Infrastructure for astro particle physics, LENA is put forward as a viable and cost effective alternative for a next-generation neutrino detector. The fields of research enclose low energy neutrino astronomy as well as elementary particle physics, which can be accessed by the investigation of natural neutrino sources and includes also nucleon decay search. If LENA is used as far detector in a next-generation neutrino beam experiment, this will allow for a unique investigation of neutrino oscillation parameters as well as CP-violation in the lepton sector.

Profound expertise has been obtained in construction and operation of the presently running liquid-scintillator detectors KamLAND and Borexino. Their successes in neutrino physics and astronomy reflect the technological maturity. The results of the LAGUNA design study as well as of the specific design studies investigating a possible realization of LENA in the Finnish Pyhäsalmi mine indicate a time frame of 8 to 10 years for an executive design and the detector construction.

Acknowledgments

This work was supported by the Maier-Leibnitz-Laboratorium (Garching), by the Forschungsgemeinschaft DFG (Transregio 27: "Neutrinos and Beyond", SFB 676: "Particles, Strings and Early Universe", and the Munich Cluster of Excellence "Origin and Structure of the Universe"), by the German BMBF (WTZ Project Rus 07/015), by the Russian Minobrnauky Project No. 2.2.1, by the Council of Oulu Region, by the European Union Regional Development Funds, by the Portuguese FCT through CERN/FP/109305/2009 and CFTP-FCT UNIT 777, which are partially funded through POCTI (FEDER), by the Spanish Grant FPA2008-02878 of the MICINN, and by the European Community via the "LAGUNA - Design of a pan-European Infrastructure for Large Apparatus studying Grand Unification and Neutrino Astrophysics" FP7 Grant (GA 212343).

List of Abbreviations

| $0\nu2\beta$ | Neutrino-less Double Beta decay | LAGUNA | Large Apparatus for Grand Unification |
|-----------------------------------|-----------------------------------------------------|-----------------------|-----------------------------------------|
| ADC | Analog-to-Digital Converter | | and Neutrino Astrophyics |
| AP | AfterPulses | LENA | Low Energy Neutrino Astronomy |
| ASIC | Application-Specific Integrated Circuit | LETA | Low Energy Threshold Analysis of SNO |
| $\operatorname{Bis-MSB}$ | BIS-o-Methyl-Styryl-Benzene, a fluor | LINAC | LINear ACcelerator |
| Borexino | derived from BORon EXperiment | LMA | Large Mixing Angle oscillation scenario |
| BSE | Bulk Silicate Earth model | LSM | Laboratoire Souterrain de Modane |
| C12 | Dodecane, a hydrocarbon | MC | Monte Carlo simulation |
| CMB | Core-Mantle Boundary | MEMPHYS | MEgaton Mass PHYSics |
| CNO | Carbon-Nitrogen-Oxygen fusion cycle | OC | Optical Coverage |
| CTF | Counting Test Facility of Borexino | PDE | Photo Detection Efficiency |
| CUPP | Center for Underground Physics in | pe | PhotoElectron |
| | Pyhäsalmi | pep | Proton-Electron-Proton fusion |
| $\mathrm{DAE}\delta\mathrm{ALUS}$ | Decay At-rest Experiment for δ_{CP} | PMP | Phenyl-Mesityl-Pyrazoline, a fluor |
| | studies At the Laboratory for | PMT | PhotoMultiplier Tube |
| | Underground Sciences | pot | Protons On Target |
| DC | Dark Count | pp | Proton-Proton fusion |
| DIN | DiIsopropyl-Naphtalene | PPO | diPhenyl-Oxazole, a fluor |
| DM | Dark Matter | PREM | Preliminary Reference Earth Model |
| DSNB | Diffuse Supernova Neutrino Background | PXE | Phenyl-Xylyl-Ethane, organic solvent |
| EC | Electron Capture | QE | Quantum Efficiency |
| ECR | Electron Cyclotron Resonance source | RAA | Reactor Antineutrino Anomaly |
| EURISOL | European Isotope Separation On-Line | RPC | Resistive Plate Chamber |
| | radioactive ion beam facility | SAGE | Sowjet-American Gallium Experiment |
| FADC | Fast Analog-to-Digital Converter | SER | Single Electron Resolution |
| FPGA | Field-Programmable Gate Array | SiPM | SIlicon Photo Multiplier |
| GALLEX | GALLium EXperiment | SM | the Standard Model of particle physics |
| GEANT4 | GEometry ANd Tracking MC platform | SN | Supernova |
| GLACIER | Giant Liquid Argon Charge Imaging | SNO | Sudbury Neutrino Observatory |
| | ExpeRriment | SNP | Solar Neutrino Problem |
| GLoBES | General LOng-Baseline Experiment | SPS | Super Proton Synchrotron |
| | Simulator | SSM | Standard Solar Model |
| GNO | Gallium Neutrino Observatory | SUSY | SUper SYmmetry |
| GUT | Grand Unified Theories | T2K | Tokai-to-Kamiokande neutrino beam |
| HPT | Hybrid Photo Tube | TDC | Time-to-Digital Converter |
| $_{ m HQE}$ | High Quantum Efficiency | TNU | Terrestrial Neutrino Unit |
| K2K | KEK-to-Kamiokande neutrino beam | TOF | Time Of Flight |
| | KAMIOKA Nucleon Decay Experiment | TTS | Transit Time Spread |
| KamLAND | KAMioka Liquid-scintillator | | |
| | Anti-Neutrino Detector | | |
| | | | |

- Kalliossuunnittelu Oy Rockplan LTD, Prefeasibility study for LENA, www.rockplan.fi, 2008.
- [2] Rockplan Ltd., FP7 LAGUNA Design Report, WP 2.1 (2010).
- [3] M. Wurm et al., Phys. Rev. D75, 023007 (2007), astro-ph/0701305.
- [4] Lombardi Ltd., FP7 LAGUNA Design Report, WP 2.2 (2010).
- [5] Rockplan Ltd., LENA Tank Report (2010).
- [6] Borexino Collaboration, G. Alimonti *et al.*, Nucl. Instrum. Meth. **A600**, 568 (2009), arXiv:0806.2400.
- [7] F. Suekane et al., (2004), physics/0404071.
- [8] M. Wurm et al., Rev. Sci. Instrum. 81, 053301 (2010), arXiv:1004.0811.
- [9] M. Wurm, Cosmic Background Discrimination for the Rare Neutrino Event Search in Borexino and LENA, PhD thesis, Technische Universität München, 2009.
- [10] T. Marrodán Undagoitia, Measurement of light emission in organic liquid scintillators and studies towards the search for proton decay in the future large-scale detector LENA, PhD Thesis, Technische Universität München, Germany, 2008.
- [11] Dixie Chemical Co., POXE, www.dixiechemical.com.
- [12] Petresa Canada, Linear Alkylbenzene, www.petresa.ca.
- [13] Sigma-Aldrich, FLUKA 44020 Dodecane, www.sigmaaldrich.com.
- [14] Borexino Collaboration, H. O. Back et al., Nucl. Inst. Meth. A584, 98 (2004), physics/0408032.
- [15] W. Kaye and J. B. McDaniel, Appl. Optics 13, 1934 (1974).
- [16] B. L. Sowers et al., J. Chem. Phys. 57, 167 (1972).
- [17] H. Wahid, J. Optics 26, 109 (1995).
- [18] M. Wurm, Untersuchungen zu den optischen Eigenschaften eines auf PXE basierenden Flüssigszintillators und zum Nachweis von "Relic Supernova Neutrinos" in LENA, Diploma thesis, Technische Universität München, Germany, 2005.
- [19] J. M. A. Winter, Phenomenology of Supernova Neutrinos, Spatial Event Reconstruction, and Scintillation Light Yield Measurements for the Liquid-Scintillator Detector LENA, Diploma Thesis, Technische Universität München, Germany, 2007.
- [20] S. E. Quirk, Purification of Liquid Scintillator and Monte Carlo Simulations of Relevant Internal Backgrounds in SNO+, PhD Thesis, Queen's University Kingston, Canada, 2008.
- [21] M. Shiozawa, Search for Proton Decay via $p \rightarrow e^+ + \pi^0$ in a Large Water Cherenkov Detector, PhD Thesis, University of Tokyo, Japan, 1999.
- [22] SNO+ Collaboration, C. Kraus, Prog. Part. Nucl. Phys. 57, 150 (2006).
- [23] Y. Ding et al., Nucl. Instrum. Meth. (2007).
- [24] C. Buck, private communication, 2007.
- [25] Borexino Collaboration, G. Ranucci et al., Nucl. Phys. Proc. Suppl. 70, 377 (1999).
- [26] T. Marrodán Undagoitia et al., Eur. Phys. J. D57, 105 (2010), arXiv:1001.3946.
- [27] H. Guesten, P. Schuster, and W. Seitz, AIP Conf. Proc. 82, 459 (1978).
- [28] T. Marrodán Undagoitia et al., Rev. Sci. Instrum.

- 80, 043301 (2009), arXiv:0904.4602.
- [29] P. Lombardi, private communication, 2010.
- [30] Borexino Collaboration, C. Arpesella et al., Astropart. Phys. 18, 1 (2002), hep-ex/0109031.
- [31] Double-Chooz Collaboration, F. Ardellier *et al.*, (2006), hep-ex/0606025.
- [32] SNO Collaboration, J. Boger et al., Nucl. Instrum. Meth. A449, 172 (2000), nucl-ex/9910016.
- [33] L. Oberauer, C. Grieb, F. von Feilitzsch, and I. Manno, Nucl. Instrum. Meth. A530, 453 (2004), physics/0310076.
- [34] Borexino Collaboration, G. Bellini et al., (2011), arXiv:1101.3101.
- [35] R. W. Engstrom, Photomultiplier Handbook (RCA/Burle, 1980).
- [36] W. R. Leo, Techniques for Nuclear and Particle Physics Experiments (Springer-Verlag, 1994).
- [37] A. Brigatti, A. Ianni, P. Lombardi, G. Ranucci, and O. Smirnov, Nucl. Instrum. Meth. A537, 521 (2005), physics/0406106.
- [38] O. Y. Smirnov, P. Lombardi, and G. Ranucci, Instrum. Exp. Tech. 47, 69 (2004), physics/0403029.
- [39] A. Ianni, P. Lombardi, G. Ranucci, and O. Smirnov, Nucl. Instrum. Meth. A537, 683 (2005), physics/0406138.
- [40] R. Winston et al., Nonimaging Optics (Elsevier Academic Press, 2005).
- [41] Hamamatsu Photonics K. K., MPPC Multi-Pixel Photon Counter, 2010.
- [42] A. Ronzhin et al., Nucl. Instrum. Meth. A616, 38 (2010).
- [43] L. Bezrukov et al., Proc. II Int. Symposium "Underground Physics 87", 230 (1987).
- [44] R. I. Bagduev et al., Izv. Akadmii Nauk 57, 135 (1993).
- [45] BAIKAL and TUNKA Collaborations, B. K. Lubsandorzhiev, Nucl. Instrum. Meth. A442, 368 (2000).
- $\begin{array}{ll} [46] \ {\rm Pmm}^2 \ \ {\rm webpage}, \quad {\rm pmm2.in2p3.fr} \ \ ({\rm ANR-06-BLAN-0186-02}). \end{array}$
- [47] A. de Bellefon et al., (2006), hep-ex/0607026.
- [48] Memphys webpage, www.apc.univ-paris7.fr/apc_cs/experiences/memphys.
- [49] J. Borne et al., Acta Physica Polonica B 41, 7 (2010).
- [50] R. Moellenberg, Monte Carlo Study of the Fast Neutron Background in LENA, Diploma thesis, Technische Universität München, 2009.
- [51] KamLAND Collaboration, B. Berger et al., JINST 4, P04017 (2009), 0903.0441.
- [52] Super-Kamiokande Collaboration, Y. Ashie et al., Phys. Rev. D71, 112005 (2005), hep-ex/0501064.
- [53] K2K Collaboration, M. H. Ahn et al., Phys. Rev. D74, 072003 (2006), hep-ex/0606032.
- [54] T2K Collaboration, T. Le, (2009), arXiv:0910.4211.
- [55] KamLAND Collaboration, S. Abe et al., Phys. Rev. C81, 025807 (2010), arXiv:0907.0066.
- [56] J. G. Learned, (2009), arXiv:0902.4009.
- [57] J. Peltoniemi, (2009), arXiv:0909.4974.
- [58] A. Burrows, Nature **403**, 727 (2000).
- [59] H.-T. Janka et al., Phys. Rept. 442, 38 (2007), astroph/0612072.
- [60] Kamiokande-II Collaboration, K. Hirata et al., Phys.

- Rev. Lett. 58, 1490 (1987).
- [61] K. S. Hirata et al., Phys. Rev. **D38**, 448 (1988).
- [62] R. M. Bionta et al., Phys. Rev. Lett. 58, 1494 (1987).
- [63] IMB Collaboration, C. B. Bratton *et al.*, Phys. Rev. **D37**, 3361 (1988).
- [64] E. N. Alekseev et al., JETP Lett. 45, 589 (1987).
- [65] E. N. Alekseev et al., Phys. Lett. B205, 209 (1988).
- [66] D. N. Schramm, Comments Nucl. Part. Phys. 17, 239 (1987).
- [67] G. G. Raffelt, Phys. Rept. 198, 1 (1990).
- [68] G. G. Raffelt, Ann. Rev. Nucl. Part. Sci. 49, 163 (1999), hep-ph/9903472.
- [69] B. Dasgupta and A. Dighe, J. Phys. Conf. Ser. 136, 042072 (2008).
- [70] G. G. Raffelt, Prog. Part. Nucl. Phys. 64, 393 (2010).
- [71] A. Mirizzi, G. G. Raffelt, and P. D. Serpico, JCAP 0605, 012 (2006), astro-ph/0604300.
- [72] K. Scholberg, (2007), astro-ph/0701081.
- [73] K. Scholberg, J. Phys. Conf. Ser. 203, 012079 (2010).
- [74] A. Marek, H. Janka, and E. Müller, Astron. Astrophys. 496, 475 (2009), arXiv:0808.4136.
- [75] T. Lund, A. Marek, C. Lunardini, H.-T. Janka, and G. Raffelt, Phys. Rev. **D82**, 063007 (2010), arXiv:1006.1889.
- [76] T. D. Brandt, A. Burrows, C. D. Ott, and E. Livne, Astrophys. J. 728, 8 (2011), arXiv:1009.4654.
- [77] S. van den Bergh and R. D. McClure, Astrophys. J. 425, 205 (1994).
- [78] E. Cappellaro, R. Evans, and M. Turatto, Astron. Astrophys. 351, 459 (1999), astro-ph/9904225.
- [79] E. Cappellaro and M. Turatto, Supernova types and rates, in *The Influence of Binaries on Stellar Population Studies*, 2001.
- [80] R. G. Strom, Astron. Astrophys. 288, L1 (1994).
- [81] G. A. Tammann, W. Löffler, and A. Schröder, Astrophys. J. Suppl. 92, 487 (1994).
- [82] R. Diehl et al., Nature 439, 45 (2006), astroph/0601015.
- [83] E. N. Alekseev and L. N. Alekseeva, J. Exp. Theor. Phys. 95, 5 (2002), astro-ph/0212499.
- [84] M. D. Kistler, H. Yüksel, S. Ando, J. F. Beacom, and Y. Suzuki, (2008), arXiv:0810.1959.
- [85] J. F. Beacom and M. R. Vagins, Phys. Rev. Lett. 93, 171101 (2004), hep-ph/0309300.
- [86] Super-Kamiokande Collaboration, H. Watanabe et al., Astropart. Phys. 31, 320 (2009), arXiv:0811.0735.
- [87] J. F. Beacom, W. M. Farr, and P. Vogel, Phys. Rev. D66, 033001 (2002), hep-ph/0205220.
- [88] A. Odrzywolek, M. Misiaszek, and M. Kutschera, Astropart. Phys. 21, 303 (2004), astro-ph/0311012.
- [89] G. M. Harper, A. Brown, and E. F. Guinan, Astron. J. 135, 1430 (2008).
- [90] S. E. Woosley, A. Heger, and T. A. Weaver, Reviews of Modern Physics 74, 1015 (2002).
- [91] T. Fischer, S. C. Whitehouse, A. Mezzacappa, F. K. Thielemann, and M. Liebendorfer, Astron. Astrophys. 517, A80 (2010), arXiv:0908.1871.
- [92] T. Fischer, S. C. Whitehouse, A. Mezzacappa, F. Thielemann, and M. Liebendorfer, Astron. Astrophys. 499, 1 (2009), arXiv:0809.5129.
- [93] L. Hüdepohl, B. Müller, H.-T. Janka, A. Marek, and G. G. Raffelt, Phys. Rev. Lett. 104, 251101 (2010), arXiv:0912.0260.
- [94] F. S. Kitaura, H.-T. Janka, and W. Hillebrandt, As-

- tron. Astrophys. 450, 345 (2006), astro-ph/0512065.
- [95] H.-T. Janka, B. Müller, F. S. Kitaura, and R. Buras, Astron. Astrophys. 485, 199 (2008), arXiv:0712.4237.
- [96] L. Dessart et al., Astrophys. J. 644, 1063 (2006), astro-ph/0601603.
- [97] L. Dessart, A. Burrows, E. Livne, and C. D. Ott, Astrophys. J. 669, 585 (2007), 0705.3678.
- [98] M. Kachelriess et al., Phys. Rev. D71, 063003 (2005), astro-ph/0412082.
- [99] T. Totani, K. Sato, H. E. Dalhed, and J. R. Wilson, Astrophys. J. 496, 216 (1998), astro-ph/9710203.
- [100] G. G. Raffelt, Astrophys. J. 561, 890 (2001), astroph/0105250.
- [101] M. T. Keil, G. G. Raffelt, and H.-T. Janka, Astrophys. J. 590, 971 (2003), astro-ph/0208035.
- [102] B. Dasgupta and J. Beacom, Phys.Rev. D83, 113006 (2011), arXiv:1103.2768.
- [103] C. D. Ott, Classical and Quantum Gravity 26, 063001 (2009), arXiv:0809.0695.
- [104] G. Pagliaroli, F. Vissani, E. Coccia, and W. Fulgione, Phys. Rev. Lett. 103, 031102 (2009), arXiv:0903.1191.
- [105] F. Halzen and G. G. Raffelt, Phys. Rev. D80, 087301 (2009), arXiv:0908.2317.
- [106] J. F. Beacom and P. Vogel, Phys. Rev. **D60**, 033007 (1999), astro-ph/9811350.
- [107] R. Tomàs, D. Semikoz, G. G. Raffelt, M. Kachelriess, and A. S. Dighe, Phys. Rev. D68, 093013 (2003), hep-ph/0307050.
- [108] M. Liebendörfer et al., Nuclear Physics A 719, 144 (2003), astro-ph/0211329.
- [109] R. Buras, H. Janka, M. Rampp, and K. Kifonidis, Astron. Astrophys. 457, 281 (2006), astro-ph/0512189.
- [110] J. W. Murphy, C. D. Ott, and A. Burrows, Astrophys. J. 707, 1173 (2009), arXiv:0907.4762.
- [111] B. Dasgupta et al., Phys. Rev. D81, 103005 (2010), arXiv:0912.2568.
- [112] J. F. Beacom, R. N. Boyd, and A. Mezzacappa, Phys. Rev. D63, 073011 (2001), astro-ph/0010398.
- [113] E. K. Akhmedov and T. Fukuyama, JCAP 0312, 007 (2003), hep-ph/0310119.
- [114] S. Ando, Phys. Rev. D70, 033004 (2004), hep-ph/0405200.
- [115] H. Duan, G. M. Fuller, and Y.-Z. Qian, Ann.Rev.Nucl.Part.Sci. 60, 569 (2010), arXiv:1001.2799.
- [116] H. Duan, G. M. Fuller, J. Carlson, and Y.-Z. Qian, Phys. Rev. D74, 105014 (2006), astro-ph/0606616.
- [117] G. L. Fogli, E. Lisi, A. Marrone, and A. Mirizzi, JCAP 0712, 010 (2007), arXiv:0707.1998.
- [118] B. Dasgupta, A. Dighe, G. G. Raffelt, and A. Y. Smirnov, Phys. Rev. Lett. 103, 051105 (2009), arXiv:0904.3542.
- [119] A. Friedland, Phys. Rev. Lett. 104, 191102 (2010), arXiv:1001.0996.
- [120] B. Dasgupta, A. Mirizzi, I. Tamborra, and R. Tomas, Phys. Rev. D81, 093008 (2010), arXiv:1002.2943.
- [121] S. Choubey, B. Dasgupta, A. Dighe, and A. Mirizzi, (2010), arXiv:1008.0308.
- [122] C. Lunardini and A. Y. Smirnov, Nucl. Phys. B616, 307 (2001), hep-ph/0106149.
- [123] A. S. Dighe, M. T. Keil, and G. G. Raffelt, JCAP 0306, 006 (2003), hep-ph/0304150.
- [124] R. C. Schirato and G. M. Fuller, (2002), astro-

- ph/0205390.
- [125] G. L. Fogli, E. Lisi, D. Montanino, and A. Mirizzi, Phys. Rev. D68, 033005 (2003), hep-ph/0304056.
- [126] R. Tomàs et al., JCAP 0409, 015 (2004), astroph/0407132.
- [127] J. P. Kneller and C. Volpe, Phys.Rev. **D82**, 123004 (2010), arXiv:1006.0913.
- [128] P. Antonioli *et al.*, New J. Phys. **6**, 114 (2004), astro-ph/0406214.
- [129] G. S. Bisnovatyi-Kogan and Z. F. Seidov, New York Academy Sciences Annals 422, 319 (1984).
- [130] L. M. Krauss, S. L. Glashow, and D. N. Schramm, Nature 310, 191 (1984).
- [131] A. Dar, Phys. Rev. Lett. 55, 1422 (1985).
- [132] S. E. Woosley, J. R. Wilson, and R. Mayle, Astrophys. J. 302, 19 (1986).
- [133] T. Totani and K. Sato, Astropart. Phys. 3, 367 (1995), astro-ph/9504015.
- [134] R. A. Malaney, Astropart. Phys. 7, 125 (1997), astroph/9612012.
- [135] D. H. Hartmann and S. E. Woosley, Astropart. Phys. 7, 137 (1997).
- [136] M. Kaplinghat, G. Steigman, and T. P. Walker, Phys. Rev. **D62**, 043001 (2000), astro-ph/9912391.
- [137] M. Fukugita and M. Kawasaki, Mon. Not. Roy. Astron. Soc. 340, L7 (2003), astro-ph/0204376.
- [138] S. Ando and K. Sato, Phys. Lett. B559, 113 (2003), astro-ph/0210502.
- [139] S. Ando, K. Sato, and T. Totani, Astropart. Phys. 18, 307 (2003), astro-ph/0202450.
- [140] L. E. Strigari, J. F. Beacom, T. P. Walker, and P. Zhang, JCAP 0504, 017 (2005), astroph/0502150.
- [141] C. Lunardini, Astropart. Phys. 26, 190 (2006), astroph/0509233.
- [142] H. Yüksel and J. F. Beacom, Phys. Rev. D76, 083007 (2007), astro-ph/0702613.
- [143] S. Chakraborty, S. Choubey, B. Dasgupta, and K. Kar, JCAP 0809, 013 (2008), arXiv:0805.3131.
- [144] S. Galais, J. Kneller, C. Volpe, and J. Gava, Phys.Rev. D81, 053002 (2010), arXiv:0906.5294.
- [145] J. F. Beacom, Ann. Rev. Nucl. Part. Sci. 60, 439 (2010), arXiv:1004.3311.
- [146] C. Lunardini, (2010), arXiv:1007.3252.
- [147] F. Vissani and G. Pagliaroli, (2011), arXiv:1102.0447.
- [148] A. M. Hopkins and J. F. Beacom, Astrophys. J. 651, 142 (2006), astro-ph/0601463.
- [149] S. Horiuchi, J. F. Beacom, and E. Dwek, Phys. Rev. D79, 083013 (2009), arXiv:0812.3157.
- [150] S. Horiuchi et al., Astrophys.J. 738, 154 (2011), arXiv:1102.1977.
- [151] S. J. Smartt, J. J. Eldridge, R. M. Crockett, and J. R. Maund, Mon. Not. Roy. Astron. Soc. 395, 1409 (2009), arXiv:0809.0403.
- [152] K. Sumiyoshi, S. Yamada, and H. Suzuki, Astrophys. J. 667, 382 (2007), arXiv:0706.3762.
- [153] K. Sumiyoshi, S. Yamada, and H. Suzuki, Astrophys. J. 688, 1176 (2008), arXiv:0808.0384.
- [154] K. Nakazato, K. Sumiyoshi, H. Suzuki, and S. Yamada, Phys.Rev. **D78**, 083014 (2008), arXiv:0810.3734.
- [155] A. Lien and B. D. Fields, JCAP 0901, 047 (2009), arXiv:0902.0979.
- [156] A. Lien, B. D. Fields, and J. F. Beacom, Phys. Rev.

- **D81**, 083001 (2010), arXiv:1001.3678.
- [157] H. Yüksel, S. Ando, and J. F. Beacom, Phys. Rev. C74, 015803 (2006), astro-ph/0509297.
- [158] S. A. Colgate and R. H. White, Astrophys. J. 143, 626 (1966).
- [159] G. S. Bisnovatyi-Kogan, I. P. Popov, and A. A. Samokhin, Astrophys. J. 41, 287 (1976).
- [160] A. B. Migdal, A. I. Chernoutsan, and I. N. Mishustin, Physics Letters B 83, 158 (1979).
- [161] H. A. Bethe and J. R. Wilson, Astrophys. J. 295, 14 (1985).
- [162] J. M. Blondin, A. Mezzacappa, and C. DeMarino, Astrophys. J. 584, 971 (2003), astro-ph/0210634.
- [163] S. Akiyama, J. C. Wheeler, D. L. Meier, and I. Lichtenstadt, Astrophys. J. 584, 954 (2003), astroph/0208128.
- [164] A. Burrows, E. Livne, L. Dessart, C. Ott, and J. Murphy, Astrophys. J. 640, 878 (2006), astroph/0510687.
- [165] S. Yamada and K. Sato, Astrophys. J. 434, 268 (1994).
- [166] C. L. Fryer and A. Heger, Astrophys. J. 541, 1033 (2000), astro-ph/9907433.
- [167] T. A. Thompson, E. Quataert, and A. Burrows, Astrophys. J. 620, 861 (2005), astro-ph/0403224.
- [168] J. A. Pons, S. Reddy, M. Prakash, J. M. Lattimer, and J. A. Miralles, Astrophys. J. 513, 780 (1999), astro-ph/9807040.
- [169] C. J. Horowitz, M. A. Perez-Garcia, and J. Piekarewicz, Phys. Rev. C69, 045804 (2004), astro-ph/0401079.
- [170] A. Burrows, S. Reddy, and T. A. Thompson, Nucl. Phys. A777, 356 (2006), astro-ph/0404432.
- [171] K. Langanke *et al.*, Phys. Rev. Lett. **100**, 011101 (2008), arXiv:0706.1687.
- [172] A. Heger, C. L. Fryer, S. E. Woosley, N. Langer, and D. H. Hartmann, Astrophys. J. 591, 288 (2003), astro-ph/0212469.
- [173] E. O'Connor and C. D. Ott, Astrophys. J. 730, 70 (2011), arXiv:1010.5550.
- [174] C. Kochanek et al., Astrophys.J. 684, 1336 (2008), arXiv:0802.0456.
- [175] E. Ramirez-Ruiz and A. Socrates, (2005), astroph/0504257.
- [176] C. L. Fryer, Astrophys. J. 699, 409 (2009), arXiv:0711.0551.
- [177] J. G. Keehn and C. Lunardini, (2010), arXiv:1012.1274.
- [178] C. Lunardini and O. L. G. Peres, JCAP 0808, 033 (2008), arXiv:0805.4225.
- [179] P. Vogel and J. F. Beacom, Phys. Rev. D60, 053003 (1999), hep-ph/9903554.
- [180] A. Strumia and F. Vissani, Phys. Lett. **B564**, 42 (2003), astro-ph/0302055.
- [181] S. Ando, Phys. Lett. B570, 11 (2003), hep-ph/0307169.
- [182] G. Fogli, E. Lisi, A. Mirizzi, and D. Montanino, Phys.Rev. D70, 013001 (2004), hep-ph/0401227.
- [183] Y. Efremenko, Signatures of Nucleon Disappearance in Large Underground Detectors, in Advances in Neutrino Technology, 2009.
- [184] Super-Kamiokande Collaboration, M. Malek *et al.*, Phys. Rev. Lett. **90**, 061101 (2003), hep-ex/0209028.
- [185] J. N. Bahcall and M. H. Pinsonneault, Phys. Rev. Lett. 92, 121301 (2004), astro-ph/0402114.

- [186] N. Grevesse and A. J. Sauval, Space Sci. Rev. 85, 161 (1998).
- [187] M. Asplund, N. Grevesse, and J. Sauval, Nucl. Phys. A777, 1 (2006), astro-ph/0410214.
- [188] M. Asplund, N. Grevesse, A. J. Sauval, and P. Scott, Ann. Rev. Astron. Astrophys. 47, 481 (2009), arXiv:0909.0948.
- [189] A. Serenelli, S. Basu, J. W. Ferguson, and M. Asplund, (2009), arXiv:0909.2668.
- [190] S. P. Mikheev and A. Y. Smirnov, Sov. J. Nucl. Phys. 42, 913 (1985).
- [191] L. Wolfenstein, Phys. Rev. D17, 2369 (1978).
- [192] B. T. Cleveland et al., Astrophys. J. 496, 505 (1998).
- [193] Kamiokande-II Collaboration, K. S. Hirata et al., Phys. Rev. Lett. 63, 16 (1989).
- [194] Gallex Collaboration, W. Hampel *et al.*, Phys. Lett. B447, 127 (1999).
- [195] GNO Collaboration, M. Altmann et al., Phys. Lett. B616, 174 (2005), hep-ex/0504037.
- [196] SAGE Collaboration, J. N. Abdurashitov et al., Phys. Rev. Lett. 83, 4686 (1999), astro-ph/9907131.
- [197] Super-Kamiokande Collaboration, J. Hosaka et al., Phys. Rev. D73, 112001 (2006), hep-ex/0508053.
- [198] Super-Kamiokande Collaboration, J. P. Cravens et al., Phys. Rev. D78, 032002 (2008), arXiv:0803.4312.
- [199] Super-Kamiokande Collaboration, K. Abe et al., (2010), arXiv:1010.0118.
- [200] SNO Collaboration, B. Aharmim et al., Phys. Rev. C81, 055504 (2010), arXiv:0910.2984.
- [201] Borexino Collaboration, C. Arpesella et al., Phys. Rev. Lett. 101, 091302 (2008), arXiv:0805.3843.
- [202] Borexino Collaboration, G. Bellini *et al.*, Phys. Rev. **D82**, 033006 (2010), arXiv:0808.2868.
- [203] KamLAND Collaboration, S. Abe et al., Phys. Rev. Lett. 100, 221803 (2008), arXiv:0801.4589.
- [204] SNO Collaboration, B. Aharmim *et al.*, (2011) arXiv:1109.0763.
- [205] D. D'Angelo, Towards the detection of low energy solar neutrinos in BOREXino: data readout, data reconstruction and background identification, Phd thesis, Technische Universität München, 2006.
- [206] A. Ianni, D. Montanino, and F. L. Villante, Phys. Lett. B627, 38 (2005), physics/0506171.
- [207] R. Möllenberg, private communication, 2010.
- [208] B. C. Chauhan, J. Pulido, and R. S. Raghavan, JHEP ${f 07},\,051$ (2005), hep-ph/0504069.
- [209] J. N. Bahcall and P. I. Krastev, Phys. Rev. C56, 2839 (1997), hep-ph/9706239.
- [210] L. M. Krauss, Nature 348, 403 (1990).
- [211] SNO Collaboration, B. Aharmim *et al.*, Astrophys. J. **710**, 540 (2010), arXiv:0910.2433.
- [212] Super-Kamiokande Collaboration, J. Yoo et al., Phys. Rev. D68, 092002 (2003), hep-ex/0307070.
- [213] M. Wurm et al., Phys. Rev. D83, 032010 (2011), arXiv:1012.3021.
- [214] S. Palomares-Ruiz, Phys. Lett. B665, 50 (2008), arXiv:0712.1937.
- [215] J. F. Beacom, N. F. Bell, and G. D. Mack, Phys. Rev. Lett. 99, 231301 (2007), astro-ph/0608090.
- [216] H. Yuksel, S. Horiuchi, J. F. Beacom, and S. Ando, Phys. Rev. D76, 123506 (2007), arXiv:0707.0196.
- [217] S. Palomares-Ruiz and S. Pascoli, Phys. Rev. D77, 025025 (2008), arXiv:0710.5420.
- [218] B. Moore, T. R. Quinn, F. Governato, J. Stadel, and

- G. Lake, Mon. Not. Roy. Astron. Soc. 310, 1147 (1999), astro-ph/9903164.
- [219] J. F. Navarro, C. S. Frenk, and S. D. M. White, Astrophys. J. 462, 563 (1996), astro-ph/9508025.
- [220] A. V. Kravtsov, A. A. Klypin, J. S. Bullock, and J. R. Primack, Astrophys. J. 502, 48 (1998), astroph/9708176.
- [221] S. Palomares-Ruiz, (2008), arXiv:0805.3367.
- [222] G. Barr, T. K. Gaisser, and T. Stanev, Phys. Rev. D39, 3532 (1989).
- [223] M. Honda, T. Kajita, K. Kasahara, and S. Mi-dorikawa, Phys. Rev. **D52**, 4985 (1995), hep-ph/9503439.
- [224] Y. Liu, L. Derome, and M. Buenerd, Phys. Rev. D67, 073022 (2003), astro-ph/0211632.
- [225] G. Battistoni, A. Ferrari, T. Montaruli, and P. R. Sala, Astropart. Phys. 23, 526 (2005).
- [226] J. H. Davies and D. R. Davies, Solid Earth 1, 5 (2010).
- [227] A. Hofmeister and R. Criss, Tectonophysics 395, 159 (2005).
- [228] W. McDonough and S.-S. Sun, Chem. Geolo. 120, 223 (1995).
- [229] T. Lyubetskaya and J. Korenaga, Jour. Geophys. Res. 112, B03212 (2007).
- [230] D. L. Anderson, *The New Theory of the Earth* (Cambridge University Press, 1997).
- [231] M. Javoy et al., Earth Planet. Sci. Lett. 293, 259 (2010).
- [232] W. F. McDonough, Treatise on Geochemistry 2, 547 (2003).
- [233] U. Mann, D. J. Frost, and D. C. Rubie, Geoch. Cosmo. Acta 73, 7360 (2010).
- [234] R. L. Rudnick and S. Gao, Treatise on Geochemistry 3, 1 (2003).
- [235] D. Turcotte and G. Schubert, Geodynamics (Cambridge University Press, 2002).
- [236] H. Palme and H. S. C. O'Neill, Treatise on Geochemistry 2, 1 (2003).
- [237] C. J. Allegre *et al.*, Earth Planet. Sci. Lett. **134**, , 515526 (1995).
- [238] G. Eder, Nucl. Phys. 78, 657 (1966).
- [239] KamLAND Collaboration, T. Araki et al., Nature 436, 499 (2005).
- [240] G. Bellini et al., Phys. Lett. B687, 299 (2010), 1003.0284.
- [241] KamLAND Collaboration, A. Gando et al., Nature Geoscience 4, 647 (2011).
- [242] A. Strumia and F. Vissani, Nucl. Phys. B726, 294 (2005), hep-ph/0503246.
- [243] F. Mantovani, L. Carmignani, G. Fiorentini, and M. Lissia, Phys. Rev. **D69**, 013001 (2004), hep-ph/0309013.
- [244] G. L. Fogli, E. Lisi, A. Palazzo, and A. M. Rotunno, Phys. Lett. B623, 80 (2005), hep-ph/0505081.
- [245] S. Enomoto et al., Earth Planet. Sci. Lett. 258, 147 (2007).
- [246] S. T. Dye, Earth Planet. Sci. Lett. 297, 1 (2010), 1005.4465.
- [247] C. Bassin, G. Laske, and G. Masters, EOS Trans AGU 81, F897 (2000).
- [248] A. M. Dziewonski and D. L. Anderson, Phys. Earth Planet. Interiors 25, 297 (1981).
- [249] T. Plank and C.Langmuir, Chem. Geol. 145, 325 (1998).

- [250] G. Fiorentini, M. Lissia, and F. Mantovani, Phys. Rept. 453, 117 (2007), arXiv:0707.3203.
- [251] T. Schwetz, M. Tortola, and J. W. Valle, New J.Phys. 10, 113011 (2008), 0808.2016.
- [252] Power Reactor Information System (IAEA-PRIS database).
- [253] K. A. Hochmuth et al., Astropart. Phys. 27, 21 (2007), hep-ph/0509136.
- [254] Chooz Collaboration, M. Apollonio et al., Phys. Rev. D61, 012001 (2000), hep-ex/9906011.
- [255] B. D. Fields and K. A. Hochmuth, Earth Moon Planets 99, 155 (2006), hep-ph/0406001.
- [256] CHOOZ collaboration, M. Apollonio *et al.*, Eur. Phys. J. C27, 331 (2003), hep-ex/0301017.
- [257] T. A. Mueller et al., (2011), 1101.2663.
- [258] P. Huber and T. Schwetz, Phys. Rev. D70, 053011 (2004), hep-ph/0407026.
- [259] S. T. Petcov and T. Schwetz, Phys. Lett. B642, 487 (2006), hep-ph/0607155.
- [260] M. C. Gonzalez-Garcia, M. Maltoni, and J. Salvado, JHEP 04, 056 (2010), arXiv:1001.4524.
- [261] Y. Novikov et al., (2011), arXiv:1110.2983.
- [262] Gallex Collaboration, W. Hampel *et al.*, Phys. Lett. **B420**, 114 (1998).
- [263] J. N. Abdurashitov et al., J. Phys. Conf. Ser. 39, 284 (2006).
- [264] J. D. Vergados and Y. N. Novikov, Nucl. Phys. B839, 1 (2010), arXiv:1006.3862.
- [265] L. Oberauer, F. von Feilitzsch, and W. Potzel, Nucl. Phys. Proc. Suppl. 138, 108 (2005).
- [266] M. Cribier et al., Nucl. Instrum. Meth. A378, 233 (1996).
- [267] LBNL, The Isotope Project, ie.lbl.gov.
- [268] G. Mention et al., (2011), arXiv:1101.2755.
- [269] K. Blaum, Y. N. Novikov, and G. Werth, Contemporary Phys. 51, 149 (2010), arXiv:0909.1095.
- [270] C. Giunti and M. Laveder, Phys. Rev. D82, 093016 (2010), arXiv:1010.1395.
- [271] M. Cribier et al., (2011), 1107.2335.
- [272] J. Alonso et al., (2010), arXiv:1006.0260.
- [273] A. Derbin, O. Smirnov, and O. Zaimidoroga, Phys.Part.Nucl. **36**, 314 (2005).
- [274] Borexino collaboration, H. Back et al., Phys.Lett. B563, 23 (2003), hep-ex/0302002.
- [275] A. Derbin and O. Smirnov, JETP Lett. 76, 409 (2002).
- [276] H. Back et al., JETP Lett. 78, 261 (2003).
- [277] Borexino Collaboration, G. Bellini et al., Eur.Phys.J. C54, 61 (2008).
- [278] Borexino Coll., G. Bellini et al., submitted to Phys. Rev. D (2011).
- [279] Borexino Collaboration, G. Bellini et al., Phys.Rev. C81, 034317 (2010), 0911.0548.
- [280] H. Back et al., Phys.Lett. ${\bf B525}, 29 \ (2002).$
- [281] Z. Berezhiani, R. Raghavan, and A. Rossi, Nucl. Phys. B638, 62 (2002), hep-ph/0111138.
- [282] J. Barranco, A. Bolanos, E. Garces, O. Miranda, and T. Rashba, (2011), 1108.1220.

- [283] M. Pospelov, (2011), 1103.3261, * Temporary entry *.
- [284] Super-Kamiokande Collaboration, H. Nishino et al., Phys. Rev. Lett. 102, 141801 (2009), arXiv:0903.0676.
- [285] Super-Kamiokande Collaboration, K. Kobayashi et al., Phys. Rev. $\mathbf{D72}$, 052007 (2005), hep-ex/0502026.
- [286] T. Marrodán Undagoitia et al., J. Phys. Conf. Ser. 39, 269 (2006).
- [287] J. C. Pati, Int. J. Mod. Phys. A18, 4135 (2003), hep-ph/0305221.
- [288] V. Lucas and S. Raby, Phys. Rev. D55, 6986 (1997), hep-ph/9610293.
- [289] P. Fileviez Perez, H. Iminniyaz, and G. Rodrigo, Phys. Rev. D78, 015013 (2008), arXiv:0803.4156.
- [290] N. T. Shaban and W. J. Stirling, Phys. Lett. B291, 281 (1992).
- [291] P. Nath and P. Fileviez Perez, Phys. Rept. 441, 191 (2007), hep-ph/0601023.
- [292] R. L. Arnowitt, A. H. Chamseddine, and P. Nath, Phys. Lett. **B156**, 215 (1985).
- [293] Super-Kamiokande Collaboration, Y. Hayato et al., Phys. Rev. Lett. 83, 1529 (1999), hep-ex/9904020.
- [294] T. Marrodán Undagoitia et al., Phys. Rev. D72, 075014 (2005), hep-ph/0511230.
- [295] K. Nakamura et al., Nucl. Phys. A268, 381 (1976).
- [296] T. Marrodán Undagoitia, Measurement of light emission in organic liquid scintillators and studies towards the search for proton decay in the future large-scale detector LENA, Phd thesis, Technische Universität München, 2009.
- [297] MINERVA Collaboration, D. Drakoulakos et al., (2004), hep-ex/0405002.
- [298] A. Longhin, AIP Conf. Proc. 1222, 339 (2010).
- [299] J. Bernabeu et al., (2010), arXiv:1005.3146.
- [300] A. Ferrari, A. Rubbia, C. Rubbia, and P. Sala, New J. Phys. 4, 88 (2002), hep-ph/0208047.
- [301] C. Rubbia, A. Ferrari, Y. Kadi, and V. Vlachoudis, Nucl. Instrum. Meth. A568, 475 (2006), hep-ph/0602032.
- [302] M. Hass et al., J. Phys. **G35**, 014042 (2008).
- [303] P. Huber, M. Lindner, and W. Winter, Comput. Phys. Commun. 167, 195 (2005), hep-ph/0407333.
- [304] P. Huber, J. Kopp, M. Lindner, M. Rolinec, and W. Winter, Comput. Phys. Commun. 177, 432 (2007), hep-ph/0701187.
- [305] J. Peltoniemi, (2009), arXiv:0911.5234.
- [306] J. Peltoniemi, (2009), arXiv:0911.4876.
- [307] O. Mena, I. Mocioiu, and S. Razzaque, Phys. Rev. D78, 093003 (2008), arXiv:0803.3044.
- [308] E. K. Akhmedov, M. Maltoni, and A. Y. Smirnov, JHEP 06, 072 (2008), arXiv:0804.1466.
- [309] E. K. Akhmedov, M. Maltoni, and A. Y. Smirnov, JHEP 05, 077 (2007), hep-ph/0612285.
- [310] S. Razzaque, P. Jean, and O. Mena, Phys. Rev. D82, 123012 (2010), arXiv:1008.5193.